Dec. 11, 2011

This document uses the "old" format of IBIS to combine IBIS 5.0 with the approved BIRDs listed below.

BIRD111.3 BIRD112 BID113.3 BIRD114.3 BIRD115 BIRD120 BIRD126 BIRD127.4 (115 and 120 interact) BIRD130 BIRD132 BIRD134 BIRD135.1 BIRD136 BIRD137.2 BIRD138 BIRD139.2 BIRD141 BIRD142 BIRD143.1 BIRD146

IBIS

(I/O Buffer Information Specification)

Version 5.0

Ratified August 29, 2008

=========		
	er Information Specification (IBIS) Version 5.0 (August 29, 2008)	
	a standard for electronic behavioral specifications of integrated input/output analog characteristics.	
	t (c) IBIS Open Forum 2012	
-		
	TABLE OF CONTENTS	
=========		
=========		
1	1 GENERAL INTRODUCTION	
1	2 STATEMENT OF INTENT	
	3 GENERAL SYNTAX RULES AND GUIDELINES	
	3a KEYWORD HIERARCHY	
	4 FILE HEADER INFORMATION 5 COMPONENT DESCRIPTION	
	6 MODEL STATEMENT	
	6a ADD SUBMODEL DESCRIPTION	
	6b MULTI-LINGUAL MODEL EXTENSIONS	
Section	6c ALGORITHMIC MODELING INTERFACE (AMI)	
Section	7 PACKAGE MODELING	
	8 ELECTRICAL BOARD DESCRIPTION	
	9 NOTES ON DATA DERIVATION METHOD	
	10 NOTES ON ALGORITHMIC MODELING INTERFACE AND PROGRAMMING GUIDE 11 EMI PARAMETERS	
	II EMI PARAMEIERS	
=========		
========		
Section 1	GENERAL INTRODUCTION	7
Section 1 Section 2	GENERAL INTRODUCTION STATEMENT OF INTENT	7 8
Section 1 Section 2 Section 3	GENERAL INTRODUCTION STATEMENT OF INTENT GENERAL SYNTAX RULES AND GUIDELINES	7 8 10
Section 1 Section 2 Section 3 Section 3a	GENERAL INTRODUCTION STATEMENT OF INTENT GENERAL SYNTAX RULES AND GUIDELINES KEYWORD HIERARCHY	7 8 10 12
Section 1 Section 2 Section 3 Section 3a Section 4	GENERAL INTRODUCTION STATEMENT OF INTENT GENERAL SYNTAX RULES AND GUIDELINES KEYWORD HIERARCHY FILE HEADER INFORMATION	. 7 . 8 10 12 19
Section 1 Section 2 Section 3 Section 3a Section 4	GENERAL INTRODUCTION STATEMENT OF INTENT GENERAL SYNTAX RULES AND GUIDELINES KEYWORD HIERARCHY	. 7 . 8 10 12 19
Section 1 Section 2 Section 3 Section 3a Section 4 [IBIS Ver	GENERAL INTRODUCTION STATEMENT OF INTENT GENERAL SYNTAX RULES AND GUIDELINES KEYWORD HIERARCHY FILE HEADER INFORMATION	7 8 10 12 19
Section 1 Section 2 Section 3 Section 3 Section 4 [IBIS Ver [Commen	GENERAL INTRODUCTION STATEMENT OF INTENT GENERAL SYNTAX RULES AND GUIDELINES KEYWORD HIERARCHY FILE HEADER INFORMATION	7 8 10 12 19 19
Section 1 Section 2 Section 3 Section 3a Section 4 [IBIS Ver [Comment [File Name	GENERAL INTRODUCTION STATEMENT OF INTENT GENERAL SYNTAX RULES AND GUIDELINES KEYWORD HIERARCHY FILE HEADER INFORMATION] t Char]	7 8 10 12 19 19 19
Section 1 Section 2 Section 3 Section 3 Section 4 [IBIS Ver [Comment [File Namer [File Rev]	GENERAL INTRODUCTION STATEMENT OF INTENT GENERAL SYNTAX RULES AND GUIDELINES KEYWORD HIERARCHY FILE HEADER INFORMATION] t Char]	7 8 10 12 19 19 19
Section 1 Section 2 Section 3 Section 3a Section 4 [IBIS Ver [Commen [File Nam [File Rev] [Date],	GENERAL INTRODUCTION STATEMENT OF INTENT GENERAL SYNTAX RULES AND GUIDELINES KEYWORD HIERARCHY FILE HEADER INFORMATION] t Char]	7 8 10 12 19 19 19
Section 1 Section 2 Section 3 Section 3a Section 4 [IBIS Ver [Commen [File Nam [File Rev] [Date], [Source],	GENERAL INTRODUCTION STATEMENT OF INTENT GENERAL SYNTAX RULES AND GUIDELINES KEYWORD HIERARCHY FILE HEADER INFORMATION] t Char]	7 8 10 12 19 19 19
Section 1 Section 2 Section 3 Section 3 Section 4 [IBIS Ver [Commen [File Nam [File Rev] [Date], [Source], [Notes],	GENERAL INTRODUCTION	7 8 10 12 19 19 19
Section 1 Section 2 Section 3 Section 3 Section 4 [IBIS Ver [Commen [File Nam [File Rev] [Date], [Source], [Notes], [Disclaim	GENERAL INTRODUCTION STATEMENT OF INTENT GENERAL SYNTAX RULES AND GUIDELINES	7 8 10 12 19 19 19 20
Section 1 Section 2 Section 3 Section 3 Section 4 [IBIS Ver [Commen [File Nam [File Rev] [Date], [Source], [Notes], [Disclaim [Copyrigh]	GENERAL INTRODUCTION STATEMENT OF INTENT GENERAL SYNTAX RULES AND GUIDELINES	7 8 10 12 19 19 19 20 20
Section 1 Section 2 Section 3 Section 3 Section 4 [IBIS Ver [Comment [File Namt [File Rev] [Date], [Source], [Notes], [Disclaimt [Copyright Section 5	GENERAL INTRODUCTION STATEMENT OF INTENT GENERAL SYNTAX RULES AND GUIDELINES KEYWORD HIERARCHY FILE HEADER INFORMATION	7 8 10 12 19 19 19 20 20 20 21
Section 1 Section 2 Section 3 Section 3 Section 4 [IBIS Ver [Commen [File Nam [File Rev] [Date], [Source], [Notes], [Disclaim [Copyrigh Section 5 [Compone	GENERAL INTRODUCTION	7 8 10 12 19 19 19 20 20 20 21 21
Section 1 Section 2 Section 3 Section 3 Section 4 [IBIS Ver [Commen [File Nam [File Rev] [Date], [Source], [Notes], [Disclaim [Copyrigh Section 5 [Compone [Manufac	GENERAL INTRODUCTION STATEMENT OF INTENT GENERAL SYNTAX RULES AND GUIDELINES KEYWORD HIERARCHY FILE HEADER INFORMATION] t Char] e] mt] component Description turer]	7 8 10 12 19 19 19 20 20 20 21 21 21
Section 1 Section 2 Section 3 Section 3 Section 4 [IBIS Ver [Commen [File Nam [File Rev] [Date], [Source], [Notes], [Disclaim [Copyrigh Section 5 [Compone [Manufac	GENERAL INTRODUCTION	7 8 10 12 19 19 19 20 20 20 21 21 21
Section 1 Section 2 Section 3 Section 3 Section 4 [IBIS Ver [Comment [File Namt [File Rev] [Date], [Source], [Notes], [Disclaimt [Copyright Section 5 [Componet [Manufact [Package]]	GENERAL INTRODUCTION STATEMENT OF INTENT GENERAL SYNTAX RULES AND GUIDELINES KEYWORD HIERARCHY FILE HEADER INFORMATION] t Char] e] mt] component Description turer]	7 8 10 12 19 19 19 20 20 20 21 21 21 21
Section 1 Section 2 Section 3 Section 3 Section 3 Section 4 [IBIS Ver [Commen [File Nam [File Rev] [Date], [Source], [Notes], [Disclaim [Copyrigh Section 5 [Compone [Manufac [Package] [Pin]	GENERAL INTRODUCTION STATEMENT OF INTENT	7 8 10 12 19 19 19 19 20 20 20 21 21 21 21 22
Section 1 Section 2 Section 3 Section 3 Section 4 [IBIS Ver [Commen [File Nam [File Rev] [Date], [Source], [Notes], [Disclaim [Copyrigh Section 5 [Compone [Manufac [Package] [Pin]	GENERAL INTRODUCTION STATEMENT OF INTENT	7 8 10 12 19 19 19 19 20 20 20 21 21 21 21 22
Section 1 Section 2 Section 3 Section 3 Section 3 Section 4 [IBIS Ver [Commen [File Nam [File Rev] [Date], [Source], [Notes], [Disclaim [Copyrigh Section 5 [Compone [Manufac [Package] [Pin] [Package [Alternate	GENERAL INTRODUCTION STATEMENT OF INTENT	7 8 10 12 19 19 19 19 20 20 20 21 21 21 21 22 23

	[Pin Mapping]	. 24
	[Diff Pin]	. 27
	[Series Pin Mapping]	. 28
	[Series Switch Groups]	. 30
	[Model Selector]	. 31
S	ection 6 MODEL STATEMENT	. 33
	[Model]	. 33
	[Model Spec]	. 37
	[Receiver Thresholds]	. 45
	[Add Submodel]	. 48
	[Driver Schedule]	. 49
	[Temperature Range]	. 53
	[Voltage Range]	. 53
	[Pullup Reference]	. 54
	[Pulldown Reference]	. 54
	[POWER Clamp Reference]	. 54
	[GND Clamp Reference]	. 54
	[External Reference]	. 55
	[TTgnd],	
	[TTpower]	. 55
	[Pulldown],	
	[Pullup],	
	[GND Clamp],	
	[POWER Clamp]	. 55
	[ISSO PD],	
	[ISSO PU]	. 59
	[Rgnd],	
	[Rpower],	
	[Rac],	
	[Cac]	. 64
	[On],	
	[Off]	. 66
	[R Series],	
	[L Series],	
	[Rl Series],	
	[C Series],	
	[Lc Series],	
	[Rc Series]	
	[Series Current]	
	[Series MOSFET]	
	[Ramp]	.71
	[Rising Waveform],	
	[Falling Waveform]	
	[Composite Current]	
	[Test Data]	. 80
	[Rising Waveform Near],	
	[Falling Waveform Near],	
	[Rising Waveform Far],	
	[Falling Waveform Far],	
	[Diff Rising Waveform Near],	
	[Diff Falling Waveform Near],	
		- 0

[Diff Rising Waveform Far],	
[Diff Falling Waveform Far]	
[Test Load]	
Section 6a ADD SUBMODEL DESCRIPTION	
[Submodel]	
[Submodel Spec]	
[GND Pulse Table],	
[POWER Pulse Table]	
Section 6b MULTI-LINGUAL MODEL EXTENSIONS	
[External Model],	
[End External Model]	
[External Circuit],	
[End External Circuit]	
[Node Declarations],	
[End Node Declarations]	
[Circuit Call],	
[End Circuit Call]	
Section 6c ALGORITHMIC MODELING INTERFACE (AMI)	
INTRODUCTION	
GENERAL ASSUMPTIONS	
DEFINITIONS	
Notes	
[Algorithmic Model],	
[End Algorithmic Model]	
Section 7 PACKAGE MODELING	
[Define Package Model]	
[Manufacturer]	
[OEM]	
[Description]	
[Number Of Sections]	
[Number Of Pins]	
[Pin Numbers]	
[Model Data]	
[End Model Data]	
[Resistance Matrix],	
[Inductance Matrix],	
[Capacitance Matrix]	
[Row]	
[Bandwidth]	
[End Package Model]	
Section 8 ELECTRICAL BOARD DESCRIPTION	
[Begin Board Description]	
[Manufacturer]	
[Number Of Pins]	
[Pin List]	
[Path Description]	
[Reference Designator Map]	
[End Board Description]	
[End]	
Section 9 NOTES ON DATA DERIVATION METHOD	
I-V Tables	

Voltage Ranges	
Ramp Rates	
Transit Time Extractions	
Series MOSFET Table Extractions	
Section 10 NOTES ON ALGORITHMIC MODELING INTERFA	CE AND PROGRAMMING GUIDE
•••••••••••••••••••••••••••••••••••••••	
1 OVERVIEW	
2 APPLICATION SCENARIOS	
2.1 Linear, Time-invariant Equalization Model	
2.2 Nonlinear, and / or Time-variant Equalization Model	
2.3 Reference system analysis flow	
3 FUNCTION SIGNATURES	
3.1 AMI_Init	
3.1.1 Declaration	
3.1.2 Arguments	
3.1.2.1 impulse_matrix	
3.1.2.2 row_size	
3.1.2.3 aggressors	
3.1.2.4 sample_interval	
3.1.2.5 bit_time	
3.1.2.6 AMI_parameters (_in and _out)	
3.1.2.7 AMI_memory_handle	
3.1.2.8 msg (optional)	
3.1.3 Return Value	
3.2 AMI_GetWave	
3.2.1 Declaration	
3.2.2 Arguments	
3.2.2.1 wave	
3.2.2.2 wave_size	
3.2.2.3 clock_times	
3.2.2.4 AMI_parameters_out (optional)	
3.2.2.5 AMI_memory	
3.2.2.6 Return Value	
3.3 AMI_Close	
3.3.1 Declaration	
3.3.2 Arguments	
3.3.2.1 AMI_memory	
3.3.3 Return Value	
4 CODE SEGMENT EXAMPLES	
Section 11 EMI PARAMETERS	
[Begin EMI Component]	
[End EMI Component]	
[Pin EMI]	
[Pin Domain EMI]	
[Begin EMI Model]	
[End EMI Model]	

Section 1

GENERAL INTRODUCTION

This section gives a general overview of the remainder of this document.

Sections 2 and 3 contain general information about the IBIS versions and the general rules and guidelines. Several progressions of IBIS documents are referenced in Section 2 and in the discussion below. They are IBIS Version 1.1 (ratified August 1993), IBIS Version 2.1 (ratified as ANSI/EIA-656 in December 1995), IBIS Version 3.2 (ratified as ANSI/EIA-656-A in October 1999 and renewed on August 17, 2005), IBIS Version 4.2 (ratified as ANSI/EIA-656-B on March 1, 2007), and IBIS Version 5.0 (ratified on August 29, 2008)

The functionality of IBIS follows in Sections 4 through 8. Sections 4 through 6 describe the format of the core functionality of IBIS Version 1.1 and the extensions in later versions. The data in these sections are contained in .ibs files. Section 7 describes the package model format of IBIS Version 2.1 and a subsequent extension. Package models can be formatted within .ibs files or can be formatted (along with the Section 4 file header keywords) as .pkg files. Section 8 contains the Electrical Board Description format of IBIS Version 3.2. Along with Section 4 header information, electrical board descriptions must be contained in separate .ebd files.

Sections 6c, 10, and 11 are new in IBIS Version 5.0 and contain reference and modeling information related to the algorithmic modeling interface support, and EMI parameters

Section 9 contains some notes regarding the extraction conditions and data requirements for IBIS files. This section focuses on implementation conditions based on measurement or simulation for gathering the IBIS compliant data.

Section 2

STATEMENT OF INTENT

In order to enable an industry standard method to electronically transport IBIS modeling data between semiconductor vendors, EDA tool vendors, and end customers, this template is proposed. The intention of this template is to specify a consistent format that can be parsed by software, allowing EDA tool vendors to derive models compatible with their own products.

One goal of this template is to represent the current state of IBIS data, while allowing a growth path to more complex models / methods (when deemed appropriate). This would be accomplished by a revision of the base template, and possibly the addition of new keywords or categories.

Another goal of this template is to ensure that it is simple enough for semiconductor vendors and customers to use and modify, while ensuring that it is rigid enough for EDA tool vendors to write reliable parsers.

Finally, this template is meant to contain a complete description of the I/O elements on an entire component. Consequently, several models will need to be defined in each file, as well as a table that equates the appropriate buffer to the correct pin and signal name.

Version 5.0 of this electronic template was finalized by an industry-wide group of experts representing various companies and interests. Regular "EIA IBIS Open Forum" meetings were held to accomplish this task.

Commitment to Backward Compatibility. Version 1.0 is the first valid IBIS ASCII file format. It represents the minimum amount of I/O buffer information required to create an accurate IBIS model of common CMOS and bipolar I/O structures. Future revisions of the ASCII file will add items considered to be "enhancements" to Version 1.0 to allow accurate modeling of new, or other I/O buffer structures. Consequently, all future revisions will be considered supersets of Version 1.0, allowing backward compatibility. In addition, as modeling platforms develop support for revisions of the IBIS ASCII template, all previous revisions of the template must also be supported.

Version 1.1 update. The file "ver1_1.ibs" is conceptually the same as the 1.0 version of the IBIS ASCII format (ver1_0.ibs). However, various comments have been added for further clarification.

Version 2.0 update. The file "ver2_0.ibs" maintains backward compatibility with Versions 1.0 and 1.1. All new keywords and elements added in Version 2.0 are optional. A complete list of changes to the specification is in the IBIS Version 2.0 Release Notes document ("ver2_0.rn.txt").

Version 2.1 update. The file "ver2_1.ibs" contains clarification text changes, corrections, and two additional waveform parameters beyond Version 2.0.

Version 3.0 update. The file "ver3_0.ibs" adds a number of new keywords and functionality. A complete list of functions can be found on eda.org under /pub/ibis/birds/birddir.txt showing the approved Buffer Issue Resolution Documents (BIRDs) that have been approved for Version 3.0.

Version 3.1 update. The file "ver3_1.ibs" contains a major reformatting of the document and a simplification of the wording. It also contains some new technical enhancements that were unresolved when Version 3.0 was approved.

Version 3.2 update. The file "ver3_2.ibs" adds more technical advances and also a number of editorial changes documented in 12 BIRDs and also in responses to public letter ballot comments.

Version 4.0 update. This file "ver4_0.ibs" adds more technical advances and a few editorial changes documented in 11 BIRDs.

Version 4.1 update. This file "ver4_1.ibs" adds more technical advances and a few editorial changes documented in 10 BIRDs.

Version 4.2 Update. This file "ver4_2.ibs" adds more technical advances and and some editorial changes documented in 13 BIRDs.

Version 5.0 Update. This file "ver5_0.ibs" adds more technical advances and and some editorial changes documented in 10 BIRDs.

===																							
===																							

Section 3

GENERAL SYNTAX RULES AND GUIDELINES

_____ This section contains general syntax rules and guidelines for ASCII IBIS files: 1) The content of the files is case sensitive, except for reserved words and keywords. 2) The following words are reserved words and must not be used for any other purposes in the document: POWER - reserved model name, used with power supply pins, - reserved model name, used with ground pins, GND - reserved model name, used with no-connect pins, NC - used where data not available, NA CIRCUITCALL - used for circuit call references in Section 6b.

3) To facilitate portability between operating systems, file names used in the IBIS file must only have lower case characters. File names should have a basename of no more than forty (40) characters followed by a period ('.'), followed by a file name extension of no more than three characters. The file name and extension must use characters from the set (space, ' ', 0x20 is not included):

> abcdefghijklmnopqrstuvwxyz 0123456789_^\$~!#%&-{})(@'`

The file name and extension are recommended to be lower case on systems that support such names.

- 4) A line of the file may have at most 120 characters, followed by a line termination sequence. The line termination sequence must be one of the following two sequences: a linefeed character, or a carriage return followed by linefeed character.
- 5) Anything following the comment character is ignored and considered a comment on that line. The default "|" (pipe) character can be changed by the keyword [Comment Char] to any other character. The [Comment Char] keyword can be used anywhere in the file as desired.
- 6) Keywords must be enclosed in square brackets, [], and must start in column 1 of the line. No space or tab is allowed immediately after the opening bracket '[' or immediately before the closing bracket ']'. If used, only one space (' ') or underscore ('_') character separates the parts of a multi-word keyword.
- 7) Underscores and spaces are equivalent in keywords. Spaces are not allowed in subparameter names.

8)	<pre>Valid scaling factors are: T = tera k = kilo n = nano G = giga m = milli p = pico M = mega</pre>
9)	The I-V data tables should use enough data points around sharply curved areas of the I-V curves to describe the curvature accurately. In linear regions there is no need to define unnecessary data points.
10)	The use of tab characters is legal, but they should be avoided as much as possible. This is to eliminate possible complications that might arise in situations when tab characters are automatically converted to multiple spaces by text editing, file transferring and similar software. In cases like that, lines might become longer than 120 characters, which is illegal in IBIS files.
11)	Currents are considered positive when their direction is into the component.
12)	All temperatures are represented in degrees Celsius.
13)	Important supplemental information is contained in the last section, "NOTES ON DATA DERIVATION METHOD", concerning how data values are derived.
14)	Only ASCII characters, as defined in ANSI Standard X3.4-1986, may be used in an IBIS file. The use of characters with codes greater than hexadecimal 07E is not allowed. Also, ASCII control characters (those numerically less than hexadecimal 20) are not allowed, except for tabs or in a line termination sequence. As mentioned in item 10 above, the use of tab characters is discouraged.
====:	

Section 3a

KEYWORD HIERARCHY ______ .ibs FILE _____ |-- File Header Section _____ -- [IBIS Ver] |-- [Comment Char] -- [File Name] -- [File Rev] -- [Date] -- [Source] -- [Notes] -- [Disclaimer] -- [Copyright] Si_location, Timing_location -- [Component] _____ |-- [Manufacturer] -- [Package] R_pkg, L_pkg, C_pkg |-- [Pin] signal_name, model_name, R_pin, L_pin, C_pin -- [Package Model] _____ -- [Alternate Package Models] _____ |-- [End Alternate Package Models] -- [Pin Mapping] pulldown_ref, pullup_ref, gnd_clamp_ref, power_clamp_ref, ext_ref -- [Diff Pin] inv_pin, vdiff, tdelay_typ, tdelay_min, tdelay_max -- [Series Pin Mapping] pin_2, model_name, function_table_group -- [Series Switch Groups] On, Off -- [Node Declarations] _____ -- [End Node Declarations] -- [Circuit Call] Signal_pin, Diff_signal_pins, _____ Series_pins, Port_map |-- [End Circuit Call]

```
-- [Begin EMI Component]
                                        Domain, Cpd, C_Heatsink_gnd,
         _____
                                        C_Heatsing_float
                                        domain_name, clock_div
           |-- [Pin EMI]
           -- [Pin Domain EMI]
                                        percentage
           -- [End EMI Component]
-- [Model Selector]
-- [Model]
                                        Model_type, Polarity, Enable,
   _____
                                        Vinl, Vinh, C_comp, C_comp_pullup,
                                        C_comp_pulldown,
                                        C_comp_power_clamp,
                                        C_comp_gnd_clamp
                                        Vmeas, Cref, Rref, Vref
                                        Rref_diff, Cref_diff
      -- [Model Spec]
                                        Vinh, Vinl, Vinh+, Vinh-, Vinl+,
                                        Vinl-, S_overshoot_high,
                                        S_overshoot_low, D_overshoot_high,
                                        D_overshoot_low, D_overshoot_time,
                                        D_overshoot_area_h,
                                        D_overshoot_area_l,
                                        D_overshoot_ampl_h,
                                        D_overshoot_ampl_l,
                                        Pulse_high, Pulse_low, Pulse_time,
                                        Vmeas, Vref, Cref, Rref, Cref_rising,
                                        Cref_falling, Rref_rising,
                                        Rref_falling, Vref_rising,
                                        Vref_falling, Vmeas_rising,
                                        Vmeas_falling, Weak_R, Weak_I, Weak_V
                                        Rref_diff, Cref_diff
      -- [Receiver Thresholds]
                                        Vth, Vth_min, Vth_max, Vinh_ac,
                                        Vinh_dc, Vinl_ac, Vinl_dc,
                                        Threshold_sensitivity,
                                        Reference_supply, Vcross_low,
                                        Vcross_high, Vdiff_ac, Vdiff_dc,
                                        Tslew_ac, Tdiffslew_ac
      -- [Add Submodel]
     -- [Driver Schedule]
     -- [Temperature Range]
     -- [Voltage Range]
      -- [Pullup Reference]
      -- [Pulldown Reference]
      -- [POWER Clamp Reference]
      -- [GND Clamp Reference]
      -- [External Reference]
     -- [TTqnd]
     -- [TTpower]
      -- [Pulldown]
      -- [Pullup]
      -- [GND Clamp]
     -- [POWER Clamp]
     -- [ISSO PU]
     -- [ISSO PD]
      -- [Rgnd]
      -- [Rpower]
      -- [Rac]
      -- [Cac]
      -- [On]
     |-- [Off]
     -- [R Series]
     |-- [L Series]
```

```
-- [Rl Series]
-- [C Series]
-- [Lc Series]
-- [Rc Series]
|-- [Series Current]
-- [Series MOSFET]
                               Vds
-- [Ramp]
                               dV/dt_r, dV/dt_f,
                               R_load
                               R_fixture, V_fixture,
-- [Rising Waveform]
   _____
                              V_fixture_min, V_fixture_max,
                               C_fixture, L_fixture, R_dut,
                               L_dut, C_dut
     |-- [Composite Current]
                               R_fixture, V_fixture,
-- [Falling Waveform]
   _____
                               V_fixture_min, V_fixture_max,
                               C_fixture, L_fixture, R_dut,
                               L_dut, C_dut
     |-- [Composite Current]
-- [External Model]
                               Language, Corner, Parameters,
   _____
                               Ports, D_to_A, A_to_D
    -- [End External Model]
-- [Algorithmic Model]
                               Executable
   _____
   -- [End Algorithmic Model]
-- [Begin EMI Model]
                               Model_emi_type, Model_Domain
   _____
    -- [End EMI Model]
```

```
-- [Submodel]
                                       Submodel_type
   _____
     -- [Submodel Spec]
                                       V_trigger_r, V_trigger_f,
                                       Off_delay
     -- [POWER Pulse Table]
     -- [GND Pulse Table]
     -- [Pulldown]
     -- [Pullup]
     -- [GND Clamp]
     -- [POWER Clamp]
                                     dV/dt_r, dV/dt_f, R_load
     -- [Ramp]
     -- [Rising Waveform]
                                     R_fixture, V_fixture,
                                      V_fixture_min, V_fixture_max,
                                      C_fixture, L_fixture, R_dut, L_dut,
                                      C dut
     |-- [Falling Waveform]
                                     R_fixture, V_fixture,
                                     V_fixture_min, V_fixture_max,
                                      C_fixture, L_fixture, R_dut, L_dut,
                                      C dut
-- [External Circuit]
                                      Language, Corner, Parameters,
   _____
                                      Ports, D_to_A, A_to_D
     -- [End External Circuit]
-- [Test Data]
                                      Test_data_type, Driver_model,
   _____
                                     Driver_model_inv, Test_load
     |-- [Rising Waveform Near]
     -- [Falling Waveform Near]
     -- [Rising Waveform Far]
     -- [Falling Waveform Far]
     -- [Diff Rising Waveform Near]
     -- [Diff Falling Waveform Near]
     |-- [Diff Rising Waveform Far]
     |-- [Diff Falling Waveform Far]
     |-- [Test Load]
                                      Test_load_type, C1_near, Rs_near,
                                      Ls_near, C2_near, Rp1_near,
                                      Rp2_near, Td, Zo, Rp1_far,
                                      Rp2_far, C2_far, Ls_far, Rs_far,
                                      C1_far, V_term1, V_term2,
                                     Receiver_model,
                                     Receiver_model_inv, R_diff_near,
                                     R_diff_far
-- [Define Package Model]
   ------
     -- [Manufacturer]
     |-- [OEM]
     |-- [Description]
     -- [Number Of Sections]
     -- [Number Of Pins]
     -- [Pin Numbers]
                                      Len, L, R, C, Fork, Endfork
     -- [Model Data]
         _____
                                      Banded_matrix, Sparse_matrix,
           -- [Resistance Matrix]
              _____
                                      Full_matrix
                |-- [Bandwidth]
               |-- [Row]
                                      Banded_matrix, Sparse_matrix,
           -- [Inductance Matrix]
              -----
                                      Full_matrix
                -- [Bandwidth]
                |-- [Row]
```

```
-- [Capacitance Matrix] Banded_matrix, Sparse_matrix,

--- [Bandwidth]

--- [Row]

--- [End Model Data]

--- [End]
```

```
.pkg FILE
_____
 |-- File Header Section
     _____
       |-- [IBIS Ver]
       -- [Comment Char]
       -- [File Name]
       -- [File Rev]
       -- [Date]
       -- [Source]
       -- [Notes]
       -- [Disclaimer]
       |-- [Copyright]
  -- [Define Package Model]
     _____
       |-- [Manufacturer]
       -- [OEM]
       -- [Description]
       -- [Number Of Sections]
       -- [Number Of Pins]
                                      Len, L, R, C, Fork, Endfork
       -- [Pin Numbers]
       -- [Model Data]
          _____
                                    Banded_matrix, Sparse_matrix,
            -- [Resistance Matrix]
                _____
                                     Full_matrix
                 |-- [Bandwidth]
                 -- [Row]
             -- [Inductance Matrix]
                                     Banded_matrix, Sparse_matrix,
               _____
                                      Full_matrix
                -- [Bandwidth]
                 -- [Row]
             -- [Capacitance Matrix]
                                    Banded_matrix, Sparse_matrix,
                _____
                                      Full_matrix
                  |-- [Bandwidth]
                 |-- [Row]
            -- [End Model Data]
       |-- [End Package Model]
 |-- [End]
```

.ebd FILE File Header Section	
[Manufacturer] [Number of Pins] [Pin List] [Path Description] [Reference Designator Map] [End Board Description]	signal_name Len, L, R, C, Fork, Endfork, Pin, Node
 [End] 	

Section 4

FILE HEADER INFORMATION ______ Keyword: [IBIS Ver] Required: Yes Description: Specifies the IBIS template version. This keyword informs electronic parsers of the kinds of data types that are present in the file. Usage Rules: [IBIS Ver] must be the first keyword in any IBIS file. It is normally on the first line of the file, but can be preceded by comment lines that must begin with a "|". [IBIS Ver] 5.0 | Used for template variations Keyword: [Comment Char] Required: No Description: Defines a new comment character to replace the default "|" (pipe) character, if desired. Usage Rules: The new comment character to be defined must be followed by the underscore character and the letters "char". For example: "|_char" redundantly redefines the comment character to be the pipe character. The new comment character is in effect only following the [Comment Char] keyword. The following characters MAY be used: ! " # \$ % & ' () * , : ; < > ? @ \ ^ ` { | } ~ Other Notes: The [Comment Char] keyword can be used anywhere in the file, as desired. _____ [Comment Char] |_char _____ Keyword: [File Name] Required: Yes Description: Specifies the name of the IBIS file. Usage Rules: The file name must conform to the rules in paragraph 3 of Section 3, GENERAL SYNTAX RULES AND GUIDELINES. In addition, the file name must use the extension ".ibs", ".pkg", or or ".ebd". The file name must be the actual name of the file. _____ -------[File Name] ver5_0.ibs | ______

Keyword: [File Rev] Required: Yes Description: Tracks the revision level of a particular .ibs file. Usage Rules: Revision level is set at the discretion of the engineer defining the file. The following guidelines are recommended: 0.x silicon and file in development 1.x pre-silicon file data from silic pre-silicon file data from silicon model only 2.x file correlated to actual silicon measurements 3.x mature product, no more changes likely _____ [File Rev] 1.0 Used for .ibs file variations _____ Keywords: [Date], [Source], [Notes], [Disclaimer], [Copyright] Required: No Description: Optionally clarifies the file. Usage Rules: The keyword arguments can contain blanks, and be of any format. The [Date] keyword argument is limited to a maximum of 40 characters, and the month should be spelled out for clarity. Because IBIS model writers may consider the information in these keywords essential to users, and sometimes legally required, design automation tools should make this information available. Derivative models should include this text verbatim. Any text following the [Copyright] keyword must be included in any derivative models verbatim. _____ August 29, 2008 The latest file revision date [Date] [Source] Put originator and the source of information here. For example: From silicon level SPICE model at Intel. From lab measurement at IEI. Compiled from manufacturer's data book at Quad Design, etc. [Notes] Use this section for any special notes related to the file. [Disclaimer] This information is for modeling purposes only, and is not guaranteed. May vary by component Copyright 2008, XYZ Corp., All Rights Reserved [Copyright] ______

Section 5

COMPONENT DESCRIPTION

______ Keyword: [Component] Required: Yes Description: Marks the beginning of the IBIS description of the integrated circuit named after the keyword. Sub-Params: Si_location, Timing_location Usage Rules: If the .ibs file contains data for more than one component, each section must begin with a new [Component] keyword. The length of the component name must not exceed 40 characters, and blank characters are allowed. NOTE: Blank characters are not recommended due to usability issues. Si_location and Timing_location are optional and specify where the Signal Integrity and Timing measurements are made for the component. Allowed values for either subparameter are 'Die' or 'Pin'. The default location is at the 'Pin'. -----_____ 7403398 MC452 [Component] Si location Pin Optional subparameters to give measurement Timing_location Die | location positions _____ Keyword: [Manufacturer] Required: Yes Description: Specifies the name of the component's manufacturer. Usage Rules: The length of the manufacturer's name must not exceed 40 characters (blank characters are allowed, e.g., Texas Instruments). In addition, each manufacturer must use a consistent name in all .ibs files. _____ [Manufacturer] Intel Corp. Keyword: [Package] Required: Yes Description: Defines a range of values for the default packaging resistance, inductance, and capacitance of the component pins. Sub-Params: R_pkg, L_pkg, C_pkg Usage Rules: The typical (typ) column must be specified. If data for the other columns are not available, they must be noted with "NA". If RLC parameters are available for individual pins, they can Other Notes: be listed in columns 4-6 under keyword [Pin]. The values listed in the [Pin] description section override the default values defined here. Use the [Package Model] keyword for more complex package descriptions. If defined, the [Package Model] data overrides the values in the [Package] keyword. Regardless, the data listed under the [Package] keyword must still contain valid data. _____ [Package] variable typ min max

R_pkg L_pkg C_pkg 	250.0m 15.0nH 18.0pF	225.0m 12.0nH 15.0pF		275.0m 18.0nH 20.0pF		
	[Pin] Yes Associates the pin names and signal_name, m All pins on a must contain t gives the data third column, model or model corresponding or [Model Sele model name (PO The model_name selector names	component' signal name odel_name, component m he pin name book name model_name, selector n model or mo ctor] keywo WER, GND, co	s I/O es. R_pin, nust be e. The for th maps name. odel se ord bel or NC).	models t L_pin, specifi second e signal a pin to Each mod lector r ow, unle	C_pin ied. The fir column, sign on that pin o a specific del_name must name listed i ess it is a r	s external st column al_name, . The I/O buffer have a n a [Model] eserved
	Each line must line with thre model. Six co package values When using six must be listed default packag L_pin, and C_p Column length [Pin]	e columns o lumns can b (specified columns, t . If "NA" ing values in may be l	only as oe used l under the hea is in must b .isted	sociates to over [Packag ders R_p columns be used. in any c	s the pin's s rride the def ge]) FOR THAT pin, L_pin, a 4 through 6, The headers	ignal and ault PIN ONLY. nd C_pin the
	model_name	40 chara e 40 chara 9 chara 9 chara 9 chara	acters acters acters acters	max max max max		
[Pin] signal_:	name model_	name R	 2pin	L_pin	C_pin	
1 RASO# 2 RAS1# 3 EN1# 4 A0 5 D0	Buffer Buffer Input1 3-stat	2 2 N	200.0m 209.0m IA	5.0nH NA 6.3nH		
5 D0 6 RD# 7 WR# 8 A1 9 D1	I/O1 Input2 Input2 I/O2 I/O2		310.Om	3.0nH	2.0pF	
10 GND 11 RDY# 12 GND . .	GND Input2 GND			6.7nH 5.3nH	-	
18 Vcc3 19 NC 20 Vcc5 21 BAD1 22 BAD2		2 _switch1 _selector1			1.0pF assignment assignment	IDIC Version 5.0

Keyword: Required:	[Package Model] No
Description:	Indicates the name of the package model to be used for the component.
Usage Rules:	The package model name is limited to 40 characters. Spaces are allowed in the name. The name should include the company name or initials to help ensure uniqueness. The EDA tool will search for a matching package model name as an argument to a [Define Package Model] keyword in the current IBIS file first. If a match is not found, the EDA tool will next look for a match in an external .pkg file. If the matching package model is in an external .pkg file, it must be located in the same directory as the .ibs file. The file names of .pkg file
Other Notes:	must follow the rules for file names given in Section 3, GENERAL SYNTAX RULES AND GUIDELINES. Use the [Package Model] keyword within a [Component] to indicate which package model should be used for that component. The specification permits .ibs files to contain [Define Package Model] keywords as well. These are describes in the "Package Modeling" section near the end of this specification. When package model definitions occur within .ibs file, their scope is "local", i.e., they are known only within that .ibs file and no other. In addition, within tha .ibs file, they override any globally defined package models that have the same name.
ackage Model] ======= Keywords:	
Keywords: Required: Description:	[Alternate Package Models], [End Alternate Package Models] No Used to select a package model from a list of package models The [Alternate Package Models] keyword can be used in additi to the [Package Model] keyword. [Alternate Package Models]
Keywords: Required: Description:	<pre>[Alternate Package Models], [End Alternate Package Models] No Used to select a package model from a list of package models The [Alternate Package Models] keyword can be used in additi to the [Package Model] keyword. [Alternate Package Models] shall be used only for components that use the [Package Mode keyword.</pre> Each [Alternate Package Models] keyword specifies a set of alternate package model names for only one component, which is given by the previous [Component] keyword. The [Alternat Package Models] keyword shall not appear before the first [Component] keyword in an IBIS file. The [Alternate Package Models] keyword applies only to the [Component] section in which it appears, and must be followed by an [End Alternate Package Models] keyword.
Keywords:	<pre>[Alternate Package Models], [End Alternate Package Models] No Used to select a package model from a list of package models The [Alternate Package Models] keyword can be used in additi to the [Package Model] keyword. [Alternate Package Models] shall be used only for components that use the [Package Mode keyword.</pre> Each [Alternate Package Models] keyword specifies a set of alternate package model names for only one component, which is given by the previous [Component] keyword. The [Alternat Package Models] keyword shall not appear before the first [Component] keyword in an IBIS file. The [Alternate Package Models] keyword applies only to the [Component] section in which it appears, and must be followed by an [End Alternate Package Models] keyword shall not appear before the first

[Alternate Pack	age Models]									
 208-pin_plastic_PQFP_package-even_mode Descriptive names are shown 208-pin_plastic_PQFP_package-odd_mode 208-pin_ceramic_PQFP_package-even_mode										
208-pin_ceramic_PQFP_package-odd_mode										
 [End Alternate Package Models] 										
Keyword: Required:	[Pin Mapping] No									
Description:	Used to indicate the power and/or ground buses to which a given driver, receiver or terminator is connected.									
Sub-Params:	pulldown_ref, pullup_ref, gnd_clamp_ref, power_clamp_ref, ext_ref									
Usage Rules: 	The [Pin Mapping] keyword names the connections between POWER and/or GND pins and buffer and/or terminator voltage supply references using unique bus labels. All buses with identical labels are assumed to be connected with an ideal short. Each label must be associated with at least one pin whose model_name is POWER or GND. Bus labels must not exceed 15 characters.									
	Each line must contain either three, five or six entries. Use the reserved word NC where an entry is required but a bus connection is not made (see below).									
	The first column contains a pin name. Each pin name must match one of the pin names declared in the [Pin] section of the [Component].									
	For buffers and terminators, the remaining columns correspond to the voltage supply references for the named pin. Each [Model] supply reference is connected to a particular bus through a bus label in the corresponding column.									
	The second column, pulldown_ref, designates the ground bus connections for the buffer or termination associated with that pin. The bus named under pulldown_ref is associated with the [Pulldown] I-V table for non-ECL [Model]s. This is also the bus associated with the [GND Clamp] I-V table and the [Rgnd] model unless overridden by a label in the gnd_clamp_ref column.									
	The third column, pullup_ref, designates the power bus connection for the buffer or termination. The bus named under pullup_ref is associated with the [Pullup] table for non-ECL [Model]s (for ECL models, this bus is associated with the [Pulldown] table). This is also the bus label associated with the [POWER Clamp] I-V table and the [Rpower] model unless overridden by a label in the power_clamp_ref column.									
	The fourth and fifth columns, gnd_clamp_ref and power_clamp_ref, contain entries, if needed, to specify additional ground bus and power bus connections for clamps. Finally, the sixth column, ext_ref, contains entries to specify external reference supply bus connections.									
	The usage of the columns changes for GND and POWER pins. For GND pins, the pulldown_ref column contains the name of the bus to which the pin connects; the pullup_ref column in this case									

must contain the reserved word NC. Similarly, for POWER (including external reference) pins, the pullup_ref column contains the name of the bus to which the pin connects; the pulldown_ref column in this case must contain the reserved word NC.

If the [Pin Mapping] keyword is present, then the bus connections for EVERY pin listed under the [Pin] keyword must be given.

If a pin has no connection, then both the pulldown_ref and pullup_ref subparameters for it will be NC.

The column length limits are:

5 characters max
15 characters max

For compatibility with models developed under previous IBIS versions, [Pin Mapping] lines which contain ext_ref column entries must also explicitly include entries for the pulldown_ref, pullup_ref, gnd_clamp_ref and power_clamp_ref columns. These entries can be NC, as explained above.

When six columns of data are specified, the headings gnd_clamp_ref, power_clamp_ref and ext_ref must be used on the line containing the [Pin Mapping] keyword. Otherwise, these headings can be omitted.

[Pin]	Mapping] p	oulldown_ref	pullup_ref	<pre>gnd_clamp_ref power_clamp_ref ext_ref</pre>
 1 2 3 4 5 6 7 		GNDBUS1 GNDBUS2 GNDBUS2 GNDBUS2 GNDBUS2 GNDBUS2 GNDBUS2	PWRBUS1 PWRBUS2 PWRBUS2 PWRBUS2 PWRBUS2 PWRBUS2 PWRBUS2	Signal pins and their associated ground, power and external reference connections GNDCLMP PWRCLAMP GNDCLMP PWRCLAMP NC PWRCLAMP REFBUS1 GNDCLMP NC GNDCLMP NC GNDCLMP NC GNDCLMP NC REFBUS2 Some possible clamping connections are shown above for illustration purposes
11 12 13		GNDBUS1 GNDBUS1 GNDBUS1	NC NC NC	One set of ground connections. NC indicates no connection to power bus.
21 22 23		GNDBUS2 GNDBUS2 GNDBUS2	NC NC NC	Second set of ground connections
· 31 32 33 		NC NC NC	PWRBUS1 PWRBUS1 PWRBUS1	One set of power connections. NC indicates no connection to ground bus.
41 42 43		NC NC NC	PWRBUS2 PWRBUS2 PWRBUS2	Second set of power connections
- · 51 52 		GNDCLMP NC	NC PWRCLMP	Additional power connections for clamps
. 71 72 		NC NC	REFBUS1 REFBUS2	External reference connections
İ				s to the [Pin Mapping] shown above.
[Pin]	signal_na	me model_na	me R_pin L_p	pin C_pin
1 2	OUT1 OUT2	output_ output_		Output buffers
3	IO3	io_buff	erl	Input/output buffers
4 5	IO4 SPECIAL1	io_buff ref buf		Buffers with POWER CLAMP but no
6	SPECIAL1	_	er_term1	GND CLAMP I-V tables; two use
7	SPECIAL3			external reference voltages
11	VSS1	GND		
12 13	VSS1 VSS1	GND		
13 21	VSS1 VSS2	GND GND		
22	VSS2 VSS2	GND		
23	VSS2	GND		
31	VCC1	POWER		
32	VCC1	POWER		
33 41	VCC1 VCC2	POWER POWER		
41 42	VCC2 VCC2	POWER		
43	VCC2	POWER		
51	VSSCLAMP	GND		Power connections for clamps
52	VCCCLAMP	POWER		
<i>.</i> .				

71 V_EXTREF1 72 V_EXTREF2					
Keyword: Required:					
Description:					
Sub-Params: Usage Rules:	: inv_pin, vdiff, tdelay_typ, tdelay_min, tdelay_max				
	For differential Input or I/O model types, the differential input threshold (vdiff) overrides and supersedes the need for Vinh and Vinl.				
Other Notes:	The output pin polarity specification in the table overrides the [Model] Polarity specification such that the pin in the [Diff Pin] column is Non-Inverting and the pin in the inv_pin column is Inverting. This convention enables one [Model] to be used for both pins.				
	The column length limits are: [Diff Pin] 5 characters max inv_pin 5 characters max vdiff 9 characters max tdelay_typ 9 characters max tdelay_min 9 characters max tdelay_max 9 characters max				
	Each line must contain either four or six columns. Using four columns is an equivalent of entering "NA"s in the fifth and sixth columns. An "NA" in the vdiff column will be interpreted as a 200 mV default differential receiver threshold. "NA"s in the tdelay_typ, or tdelay_min columns are interpreted as 0 ns. If "NA" appears in the tdelay_max column, its value is interpreted as the tdelay_typ value. When using six columns, the headers tdelay_min and tdelay_max must be listed. Entries for the tdelay_min column are based on minimum magnitudes; and tdelay_max column, maximum magnitudes. One entry of vdiff, regardless of its polarity, is used for difference magnitudes.				
	The positioning of numerical entries and/or "NA" must not be used as an indication for the model type. The model type is determined by the model type parameter inside the [Model]s referenced by the [Diff Pin] keyword, regardless of what the [Diff Pin]'s entries are. The simulator may ignore the vdiff or the tdelay_*** parameters if not needed by the model type of the [Model], or use the default values defined above if they are needed but not provided in the [Diff Pin]				

keyword. For example, an "NA" in the third column (vdiff) does not imply that the model type is Output, or three "NA"-s in the tdelay columns does not mean that the model type is Input. Note that the starting point of the flight time measurements will occur when the differential driver's output waveforms are crossing, i.e. when the differential output voltage is zero, and consequently Vmeas, if defined will be ignored. _____ [Diff Pin] inv_pin vdiff tdelay_typ tdelay_min tdelay_max 3 4 150mV -1ns 0ns -2ns | For Input, tdelay_typ/min/max ignored For Output, vdiff ignored 7 8 0V 1ns NA NA 15 200mV 16 1ns | For Input, tdelay_typ ignored For Output, vdiff ignored and tdelay_min = Ons and tdelay_max = 1ns For I/O, tdelay_min = Ons and tdelay_max = 1ns 9 10 NA NA NA NA 22 21 NA NA | For Input, vdiff = 200 mV For Output, tdelay_typ/min/max = Ons For I/O, vdiff = 200 mV and tdelay_typ/min/max = 0ns 20 19 0V NA For Output, vdiff ignored and tdelay_typ/min/max = Ons For I/O, tdelay_typ/min/max = Ons _____ Keyword: [Series Pin Mapping] Required: No Description: Used to associate two pins joined by a series model. Sub-Params: pin_2, model_name, function_table_group Usage Rules: Enter only series pin pairs. The first column, [Series Pin Mapping], contains the series pin for which input impedances are measured. The second column, pin_2, contains the other connection of the series model. Each pin must match the pin names declared previously in the [Pin] section of the IBIS file. The third column, model_name, associates models of type Series or Series_switch, or model selectors containing references to models of type Series or Series_switch for the pair of pins in the first two columns. Each model name must have a corresponding model or model selector name listed in a [Model] or [Model Selector] keyword below. The usage of reserved model names (POWER, GND, or NC) within the [Series Pin Mapping] keyword is not allowed. The fourth column, function_table_group, contains an alphanumeric designator string to associate those sets of Series_switch pins that are switched together. Each line must contain either three or four columns. When using four columns, the header function_table_group must be listed. One possible application is to model crossbar switches where the straight through On paths are indicated by one designator and the cross over On paths are indicated by another designator. If the model referenced is a Series

	model, then the function_table_group entry is omitted.
	The column length limits are:
	[Series Pin Mapping] 5 characters max
	pin_2 5 characters max
	model_name 40 characters max
	<pre>function_table_group 20 characters max</pre>
r Notes:	If the model name is for a non-symmetrical series model

Other Notes: If the model_name is for a non-symmetrical series model, then the order of the pins is important. The [Series Pin Mapping] and pin_2 entries must be in the columns that correspond with Pin 1 and Pin 2 of the referenced model.

> This mapping covers only the series paths between pins. The package parasitics and any other elements such as additional capacitance or clamping circuitry are defined by the model_name that is referenced in the [Pin] keyword. The model_names under the [Pin] keyword that are also referenced by the [Series Pin Mapping] keyword may include any legal model or reserved model except for Series and Series_switch models. Normally the pins will reference a [Model] whose Model_type is 'Terminator'. For example, a Series_switch model may contain Terminator models on EACH of the pins to describe both the capacitance on each pin and some clamping circuitry that may exist on each pin. In a similar manner, Input, I/O or Output models may exist on each pin of a Series model that is serving as a differential termination.

Also, a pin name may appear on more than one entry under the [Series Pin Mapping] keyword. This allows for multiple and perhaps different models or model selectors to be placed between the same, or any arbitrary pin pair combinations.

[Series Pin Map	ping] pin_2	model_name	function_table_group			
 2 5 9 12	3 6 8 11	CBTSeries CBTSeries CBTSeries CBTSeries	1 Four independent groups 2 3 4			
 22 25 22 25	23 26 26 23	CBTSeries CBTSeries CBTSeries CBTSeries	5 Straight through path 5 6 Cross over path 6			
32	33	Fixed_series	No group needed			
 ===================================						
Keyword: Required:	Yes, if functi	on_table_group	column data is present under			
Description:	[Series Pin Mapping] Used to define allowable switching combinations of series switches described using the names of the groups in the [Series Pin Mapping] keyword function_table_group column.					
Sub-Params: Usage Rules:	<pre>On, Off Each state line contains an allowable configuration. A typical state line will start with 'On' followed by all of the on-state group names or an 'Off' followed by all of the off-state group names. Only one of 'On' or 'Off' is required since the undefined states are presumed to be opposite of the explicitly defined states. The state line is terminated with the slash '/', even if it extends over several lines to fit within the 120 character column width restriction. The group names in the function_table_group are used to associate switches whose switching action is synchronized by a common control function. The first line defines the assumed (default) state of the set of series switches. Other sets of states are listed and can be selected through a user interface or through automatic control.</pre>					
 [Series Switch Function Grou	-					
On 1 2 3 4 /	Defau	lt setting is a	ll switched On			
Off 1 2 3 4 / On 1 / On 2 / On 3 / On 4 / On 1 2 / On 1 2 / On 1 3 / On 1 4 / On 2 3 / On 2 4 / On 3 4 / On 1 2 4 / On 1 2 4 / On 1 3 4 / On 2 3 4 /	Other	ff setting possible combi				
Off 4 / Off 3 / Off 2 / Off 1 /			above could have been replaced s with the same meaning.			

Crossbar switch straight through connection Crossbar cross over connection Crossbar open switches						
 ===================================						
[Model Selector]						
No Mard to wish a [Madal] from a list of [Madal] for a win obish						
Jsed to pick a [Model] from a list of [Model]s for a pin which						
A programmable buffer. A programmable buffer must have an individual [Model] section for each one of its modes used in the .ibs file. The names of these [Model]s must be unique and can be listed under the [Model Selector] keyword and/or pin list. The name of the [Model Selector] keyword must match the corresponding model name listed under the [Pin] or [Series Pin Mapping] keyword and must not contain more than 40 characters. A .ibs file must contain enough [Model Selector] keywords to cover all of the model selector names specified under the [Pin] and [Series Pin Mapping] keywords.						
The section under the [Model Selector] keyword must have two Fields. The two fields must be separated by at least one white space. The first field lists the [Model] name (up to 40 characters long). The second field contains a short description of the [Model] shown in the first field. The contents and format of this description is not standardized, however it shall be limited in length so that none of the descriptions exceed the 120-character length of the line that it started on. The purpose of the descriptions is to aid the user of the EDA tool in making intelligent buffer mode selections and it can be used by the EDA tool in a user interface dialog box as the basis of an interactive buffer selection mechanism.						
The first entry under the [Model Selector] keyword shall be considered the default by the EDA tool for all those pins which call this [Model Selector].						
The operation of this selection mechanism implies that a group of pins which use the same programmable buffer (i.e., model selector name) will be switched together from one [Model] to another. Therefore, if two groups of pins, for example an address bus and a data bus, use the same programmable buffer, and the user must have the capability to configure them independently, one can use two [Model Selector] keywords with unique names and the same list of [Model] keywords; however, the usage of the [Model Selector] is not limited to these examples. Many other combinations are possible.						

[Pin] model_name R_pin L_pin C_pin signal_name Progbufferl 200.0m 5.0nH 1 RAS0# 2.0pF EN1# 6.3nH 2 Input1 NA NA 3 A0 3-state 4 Progbuffer2 D0 5 Progbuffer2 320.0m 3.1nH D1 2.2pF 6 D2 Progbuffer2 7 310.0m 3.0nH RD# Input2 2.0pF • . 18 POWER Vcc3 [Model Selector] Progbuffer1 2 mA buffer without slew rate control OUT 2 4 mA buffer without slew rate control 6 mA buffer without slew rate control OUT_4 OUT 6 OUT_4S4 mA buffer with slew rate controlOUT_6S6 mA buffer with slew rate control [Model Selector] Progbuffer2 2 mA buffer without slew rate control OUT 2 6 mA buffer without slew rate control OUT 6 OUT_6S 6 mA buffer with slew rate control OUT_8S 8 mA buffer with slew rate control OUT_10S 10 mA buffer with slew rate control _____

Section 6

MODEL STATEMENT

______ Keyword: [Model] Required: Yes Description: Used to define a model, and its attributes. Sub-Params: Model_type, Polarity, Enable, Vinl, Vinh, C_comp, C_comp_pullup, C_comp_pulldown, C_comp_power_clamp, C_comp_gnd_clamp, Vmeas, Cref, Rref, Vref Usage Rules: Each model type must begin with the keyword [Model]. The model name must match the one that is listed under a [Pin], [Model Selector] or [Series Pin Mapping] keyword and must not contain more than 40 characters. A .ibs file must contain enough [Model] keywords to cover all of the model names specified under the [Pin], [Model Selector] and [Series Pin Mapping] keywords, except for those model names that use reserved words (POWER, GND and NC). Model_type must be one of the following: Input, Output, I/O, 3-state, Open_drain, I/O_open_drain, Open_sink, I/O_open_sink, Open_source, I/O_open_source, Input_ECL, Output_ECL, I/O_ECL, 3-state_ECL, Terminator, Series, and Series_switch. For true differential models documented under Section 6b, Model_type must be one of the following: Input_diff, Output_diff, I/O_diff, and 3-state_diff Special usage rules apply to the following. Some definitions are included for clarification: Input These model types must have Vinl and Vinh I/O defined. If they are not defined, the parser issues a warning and the default I/O_open_drain values of Vinl = 0.8 V and Vinh = 2.0 V I/O_open_sink are assumed. I/O_open_source Input ECL These model types must have Vinl and Vinh I/O ECL defined. If they are not defined, the parser issues a warning and the default values of Vinl = -1.475 V and Vinh = -1.165 V are assumed. Terminator This model type is an input-only model that can have analog loading effects on the circuit being simulated but has no digital logic thresholds. Examples of terminators are: capacitors, termination diodes, and pullup resistors. This model type indicates that an output Output always sources and/or sinks current and cannot be disabled. 3-state This model type indicates that an output

can be disabled, i.e., put into a high impedance state. These model types indicate that the output

- Open_sink These model types indicate that the output Open_drain has an OPEN side (do not use the [Pullup] keyword, or if it must be used, set I = 0 mA for all voltages specified) and the output SINKS current. Open_drain model type is retained for backward compatibility.
- Open_source This model type indicates that the output has an OPEN side (do not use the [Pulldown] keyword, or if it must be used, set I = 0 mA for all voltages specified) and the output SOURCES current.

Input_ECLThese model types specify that the modelOutput_ECLrepresents an ECL type logic that followsI/O_ECLdifferent conventions for the [Pulldown]3-state_ECLkeyword.

Series This model type is for series models that can be described by [R Series], [L Series], [Rl Series], [C Series], [Lc Series], [Rc Series], [Series Current] and [Series MOSFET] keywords.

Series_switch This model type is for series switch models that can be described by [On], [Off], [R Series], [L Series], [Rl Series], [C Series], [Lc Series], [Rc Series], [Series Current] and [Series MOSFET] keywords.

Input_diffThese model types specify that the modelOutput_diffdefines a true differential model availableI/O_diffdirectly through the [External Model]3-state_diffkeyword documented in Section 6b.

The Model_type subparameter is required.

The C_comp subparameter is required only when C_comp_pullup, C_comp_pulldown, C_comp_power_clamp, and C_comp_gnd_clamp are not present. If the C_comp subparameter is not present, at least one of the C_comp_pullup, C_comp_pulldown, C_comp_power_clamp, or C_comp_gnd_clamp subparameters is required. It is not illegal to include the C_comp subparameter together with one or more of the remaining C_comp_* subparameters, but in that case the simulator will have to make a decision whether to use C_comp or the C_comp_gnd_clamp subparameters. Under no circumstances should the simulator use the value of C_comp simultaneously with the values of the other C_comp_* subparameters.

C_comp_pullup, C_comp_pulldown, C_comp_power_clamp, and C_comp_gnd_clamp are intended to represent the parasitic capacitances of those structures whose I-V characteristics are described by the [Pullup], [Pulldown], [POWER Clamp] and [GND Clamp] I-V tables. For this reason, the simulator should generate a circuit netlist so that, if defined, each of the C_comp_* capacitors are connected in parallel with their corresponding I-V tables, whether or not the I-V table exists. That is, the C_comp_* capacitors are positioned between the signal pad and the nodes defined by the [Pullup Reference], [Pulldown Reference], [POWER Clamp Reference] and [GND Clamp Reference] keywords, or the [Voltage Range] keyword and GND.

The C_comp and C_comp_* subparameters define die capacitance. These values should not include the capacitance of the package. C_comp and C_comp_* are allowed to use "NA" for the min and max values only.

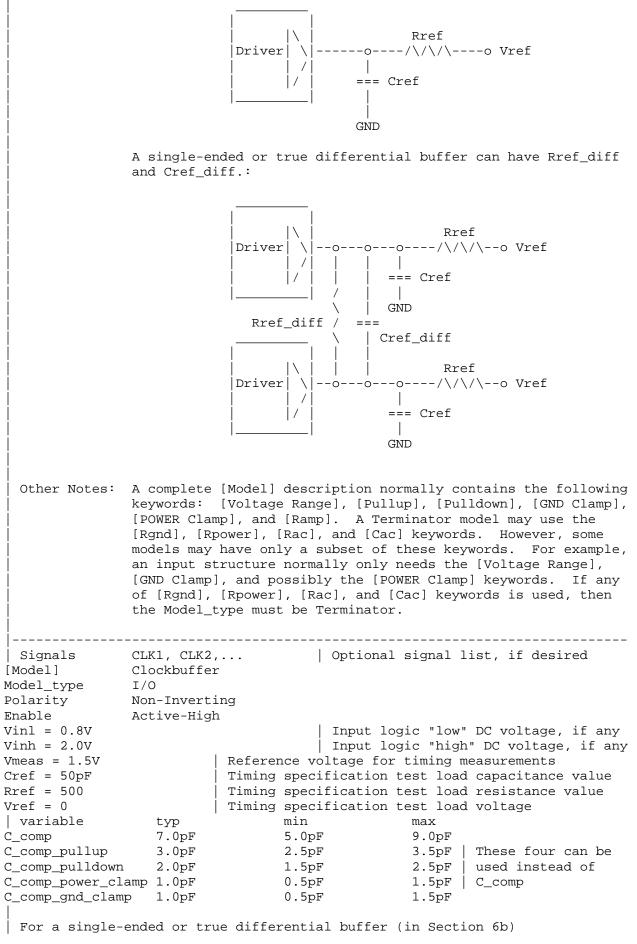
The Polarity, Enable, Vinl, Vinh, Vmeas, Cref, Rref, and Vref subparameters are optional.

Also, optional Rref_diff and Cref_diff subparameters discussed further in Section 6b support the true differential buffer timing test loads. They are used only when the [Diff Pin] keyword connects two models, and each buffer references the same model. The Rref_diff and Cref_diff subparameters can be used with the Rref, Cref, and Vref subparameters for a combined differential and signal-ended timing test load. Single-ended test loads are permitted for differential applications.

The Rref_diff and Cref_diff are recognized only when the [Diff Pin] keyword connects the models. This applies for the true differential buffers in Section 6b and also for differential buffers using identical single-ended models.

The Polarity subparameter can be defined as either Non-Inverting or Inverting, and the Enable subparameter can be defined as either Active-High or Active-Low.

The Cref and Rref subparameters correspond to the test load that the semiconductor vendor uses when specifying the propagation delay and/or output switching time of the model. The Vmeas subparameter is the timing reference voltage level that the semiconductor vendor uses for the model. Include Cref, Rref, Vref, and Vmeas information to facilitate board-level timing simulation. The assumed connections for Cref, Rref, and Vref are shown in the following diagram:



External_Model_Diff [Model] Model_type I/O_diff | Requires [External Model] Polarity Non-Inverting Enable Active-High | The [Diff Pin] vdiff value overrides the thresholds below Vinl = 0.8V| Input logic "low" DC voltage, if any Vinh = 2.0VInput logic "high" DC voltage, if any The true differential measurement point is at the crossover voltage The Vmeas value is overridden Vmeas = 1.5VReference voltage for timing measurements Single-ended timing test load is still permitted Cref = 5pFTiming specification test load capacitance value Rref = 500Timing specification test load resistance value Vref = 0Timing specification test load voltage These new subparameters are permitted for single-ended differential operation based on the [Diff Pin] keyword $Rref_diff = 100$ Timing specification differential resistance value | Timing specification differential capacitance value $Cref_diff = 5pF$ _____ Keyword: [Model Spec] Required: No Sub-Params: Vinh, Vinl, Vinh+, Vinh-, Vinl+, Vinl-, S_overshoot_high, S_overshoot_low, D_overshoot_high, D_overshoot_low, D_overshoot_time, D_overshoot_area_h, D_overshoot_area_l, D_overshoot_ampl_h, D_overshoot_ampl_l, Pulse_high, Pulse_low, Pulse_time, Vmeas, Vref, Cref, Rref, Cref_rising, Cref_falling, Rref_rising, Rref_falling, Vref_rising, Vref_falling, Vmeas_rising, Vmeas_falling, Rref_diff, Cref_diff, Weak_R, Weak_I, Weak_V Description: The [Model Spec] keyword defines four columns under which specification subparameters are defined. The following subparameters are defined: Vinh Input voltage threshold high Vinl Input voltage threshold low Vinh+ Hysteresis threshold high max Vt+ Vinh-Hysteresis threshold high min Vt+ Vinl+ Hysteresis threshold low max Vt-Vinl-Hysteresis threshold low min Vt-S_overshoot_high Static overshoot high voltage S overshoot low Static overshoot low voltage D overshoot high Dynamic overshoot high voltage D_overshoot_low Dynamic overshoot low voltage D_overshoot_time Dynamic overshoot time D_overshoot_area_h Dynamic overshoot high area (in V-s) D_overshoot_area_l Dynamic overshoot low area (in V-s) D_overshoot_ampl_h Dynamic overshoot high max amplitude D_overshoot_ampl_l Dynamic overshoot low max amplitude Pulse high Pulse immunity high voltage Pulse_low Pulse immunity low voltage Pulse immunity time Pulse time Measurement voltage for timing measurements Vmeas Vref Timing specification test load voltage Cref Timing specification capacitive load Rref Timing specification resistance load Cref_rising Timing specification capacitive load for rising edges

Timing specification capacitive load for Cref_falling falling edges Rref_rising Timing specification resistance load for rising edges Rref falling Timing specification resistance load for falling edges Timing specification test load voltage for Vref_rising rising edges Vref falling Timing specification test load voltage for falling edges Vmeas_rising Measurement voltage for rising edge timing measurements Measurement voltage for falling edge timing Vmeas_falling measurements Rref diff Timing specification differential resistance load Cref_diff Timing specification differential capacitive load Weak R Weak tie-up or tie-down resistance Weak_I Weak tie-up or tie-down current Weak_V Weak tie-up or tie-down voltage

Usage Rules:

[Model Spec] must follow all other subparameters under the [Model] keyword.

For each subparameter contained in the first column, the remaining three hold its typical, minimum and maximum values. The entries of typical, minimum and maximum must be placed on a single line and must be separated by at least one white space. All four columns are required under the [Model Spec] keyword. However, data is required only in the typical column. If minimum and/or maximum values are not available, the reserved word "NA" must be used indicating the typical value by default.

The minimum and maximum values are used for specifications subparameter values that may track the min and max operation conditions of the [Model]. Usually it is related to the Voltage Range settings.

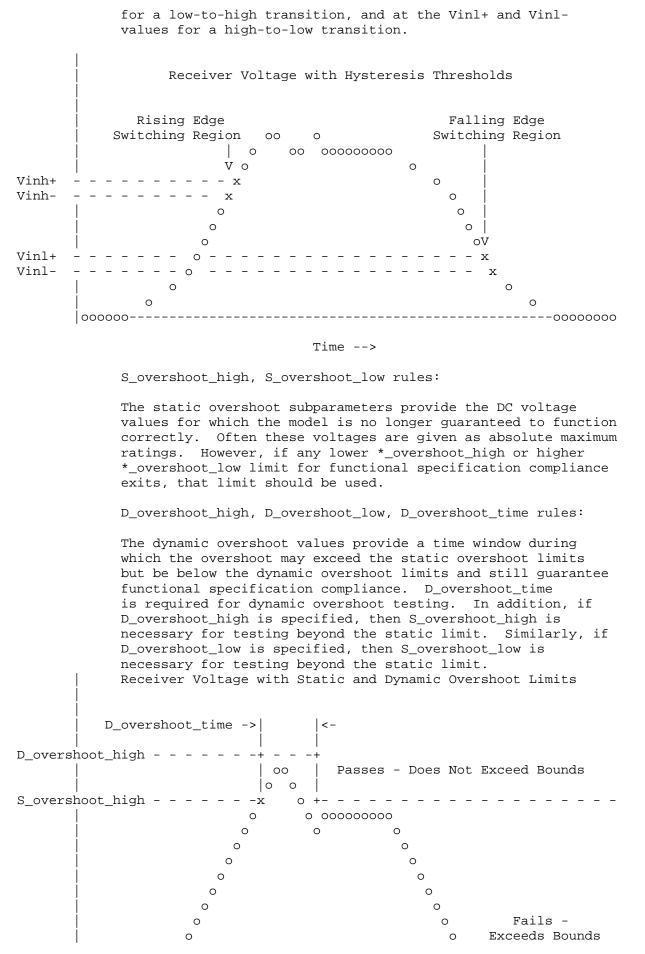
Unless noted below, no subparameter requires having present any other subparameter.

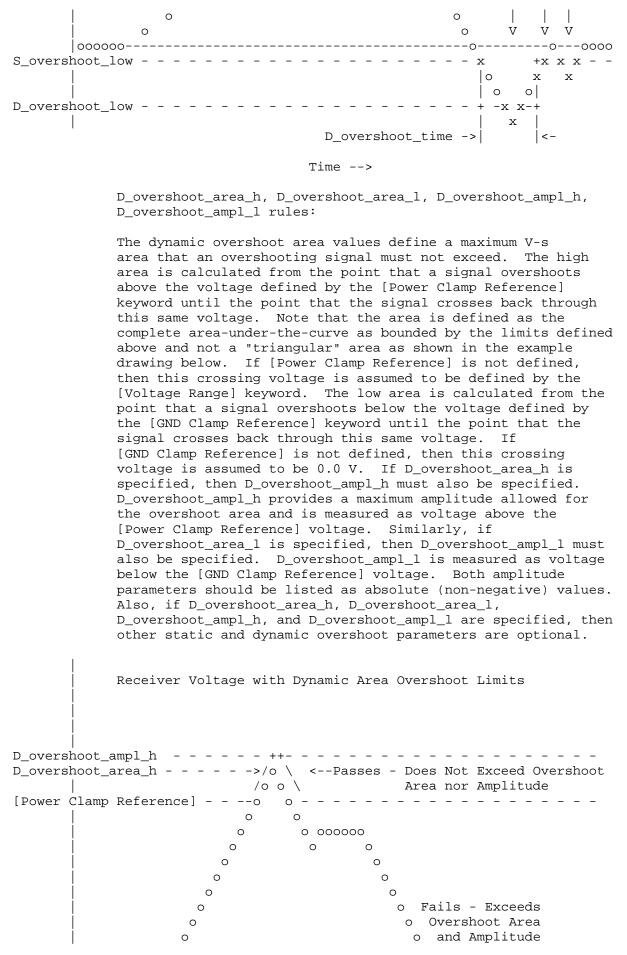
Vinh, Vinl rules:

The threshold subparameter lines provide additional min and max column values, if needed. The typ column values are still required and would be expected to override the Vinh and Vinl subparameter values specified elsewhere. Note: the syntax rule that require inserting Vinh and Vinl under models remains unchanged even if the values are defined under the [Model Spec] keyword.

Vinh+, Vinh-, Vinl+, Vinl- rules:

The four hysteresis subparameters (used for Schmitt trigger inputs for defining two thresholds for the rising edges and two thresholds for falling edges) must all be defined before independent input thresholds for rising and falling edges of the hysteresis threshold rules become effective. Otherwise the standard threshold subparameters remain in effect. The hysteresis thresholds shall be at the Vinh+ and Vinh- values





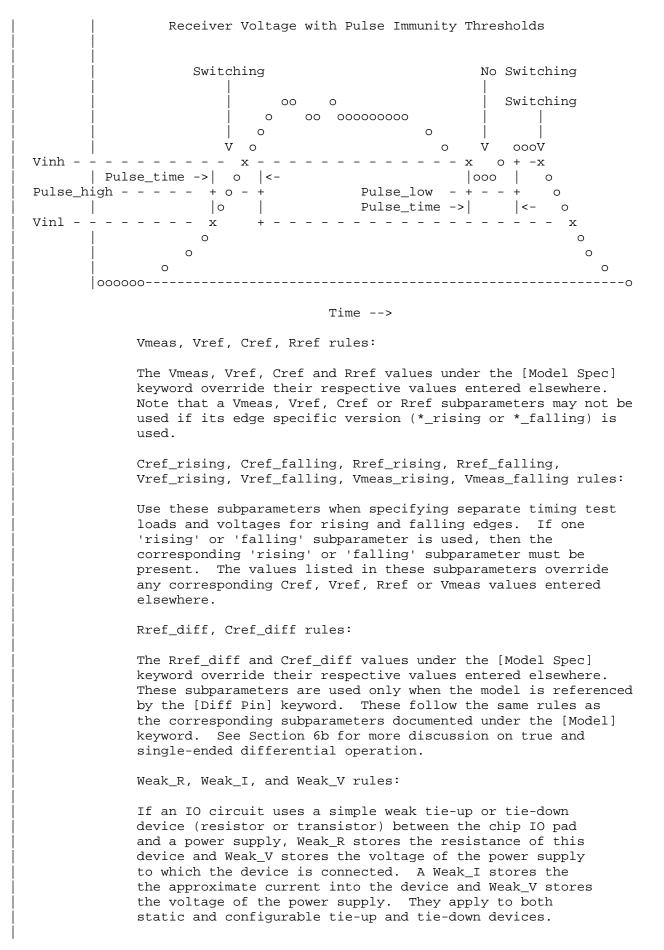
0	o 0
000000000	0 0 0 0 0 0 0 0 0 0 0 0 0 0 0 0 0 0 0 0
	o V o o
[GND Clamp Reference]	0
	\o / x
D_overshoot_area_1	>\o / x
D_overshoot_ampl_l	+x x
	x

Time -->

Pulse_high, Pulse_low, Pulse_time rules:

The pulse immunity values provide a time window during which a rising pulse may exceed the nearest threshold value but be below the pulse voltage value and still not cause the input to switch. Pulse_time is required for pulse immunity testing. A rising response is tested only if Pulse_high is specified. Similarly, a falling response is tested only if Pulse_low is specified. The rising response may exceed the Vinl value, but remain below the Pulse_high value.

Similarly, the falling response may drop below the Vinh value, but remain above the Pulse_low value. In either case the input is regarded as immune to switching if the responses are within these extended windows. If the hysteresis thresholds are defined, then the rising response shall use Vinh- as the reference voltage, and the falling response shall use Vinl+ as the reference voltage.



The Weak_R, Weak_I, and Weak_V subparameters are optional and and separate from the current-voltage table keywords, e.g., [Pullup], [GND Clamp], etc. They do not affect how the current-voltage tables are extracted.

(Weak_R and Weak_V) or (Weak_I and Weak_V) must always be used as a pair. Weak_R and Weak_I must not be used together.

The current flow convention for Weak_I is similar to that of [GND Clamp] and {POWER Clamp] tables. A positive sign documents a weak tie-down current. A negative sign documents a weak tie-up current.

[Model Spec] Subparameter	typ	min	max	
Thresholds				
 Vinh Vinl	3.5 1.5	3.15 1.35	3.85 1.65	70% of Vcc 30% of Vcc
Vinh Vinl	3.835 3.525	3.335 3.025	4.335 4.025	Offset from Vcc for PECL
Hysteresis				
vinh+ Vinh-	2.0 1.6	NA	NA	Overrides the thresholds
Vini- Vinl+	1.1	NA NA	NA NA	CHEESHOTAS
Vinl-	0.6	NA	NA	All 4 are required
 Overshoot	0.0	ΝA		AII I die Iequiied
 S_overshoot_high	5.5	5.0	6.0	Static overshoot
S_overshoot_low	-0.5	NA	NA	
D_overshoot_high	6.0	5.5	6.5	Dynamic overshoot
D_overshoot_low	-1.0	-1.0	-1.0	requires
				D_overshoot_time
D_overshoot_time	20n	20n	20n	& static overshoot
Overshoot defined by ar	rea in V-s (Values from	1 DDR2 spec	ification)
। D_overshoot_ampl_h	0.9	NA	NA	Dynamic overshoot
D_overshoot_ampl_l	0.9	NA	NA	requires area
D_overshoot_area_h	0.38n	NA	NA	and amplitude
D_overshoot_area_1	0.38n	NA	NA	parameters
 Pulse Immunity			I	-
। Pulse_high	3V	NA	NA	Pulse immunity
Pulse_low	0	NA	NA	requires
Pulse_time	3n	NA	NA	Pulse_time
 Timing Thresholds	511	1421		rube_erme
Vmeas	3.68	3.18	4.68 	A 5 volt PECL example
Timing test load voltag	ge reference	e example		
 Vref 	1.25	1.15	1.35	An SSTL-2 example
Rising and falling timi specification)	ng test loa	ad example (values fro	m PCI-X
 Cref_falling	10p	10p	10p	
Cref_rising	10p 10p	10p 10p	10p 10p	
Rref_rising	25	500		p value not specified
Rref_falling	25	500		p value not specified
Vref_rising	0	1.5	0	r varac not precified
Vref_falling	3.3	1.5	3.6	
Viel_lalling Vmeas_rising	0.941	0.885		vmeas = 0.285(vcc)
Vmeas_falling	2.0295	1.845		vmeas = 0.205(vec) vmeas = 0.615(vec)
	1.02/0	1.010		
1				

Differential	timing test load	d for true o	r single-er	nded differential model
Rref_diff Cref_diff	100 5pF	90 NA	110 NA	
 Weak tie-up e	examples:			
' Weak_R	10k	NA	NA	
Weak_V	1.5V	NA	NA	
 Weak_I	-10u	NA	NA	negative sign for
Weak_V	1.5V	NA	NA	tie-up current
 ====================================				
Keyword:	[Receiver Threa	sholds]		
Required:	No			
Sub-Params:				_dc, Vinl_ac, Vinl_dc,
				ply, Vcross_low,
				ew_ac, Tdiffslew_ac
Description:				fines both a set of
				their sensitivity to The subparameters are
	defined as fol:		Suppry. 1	the subparameters are
		10112		
	Vth, Vth_min a	nd Vth_max a	re the idea	al input threshold
				gital logic receiver
				nput threshold voltage
				rocess conditions that
				n input threshold
				n_max is the maximum
	input threshold	a voitage at	· Lyp · Conc	illions.
				-high going input
	waveform must :			
				In other words,
				arantee a receiver s an offset from Vth.
	state change.	viiiii_ac is e	xpressed as	s an offset from ven.
	Vinh_dc is the	voltage tha	t an input	waveform must remain
	above (more pos	sitive than)	in order t	to guarantee that a
	receiver output			e. Vinh_dc is
	expressed as a	n offset fro	m Vth.	
	Vinl_ac is the	voltage tha	t a high-to	o-low going input
	waveform must :	reach in ord	er to guara	antee that the
				In other words,
			-	arantee a receiver
	state change.	Vinl_ac is	expressed a	as an offset from Vth.
	Vinl_dc is the	voltage tha	t an input	waveform must remain
				to guarantee that a
ĺ				ate. Vinl_dc is
	expressed as a	n offset fro	m Vth.	
	Threshold sens	itivitv ig a	unit legg	number that specifies
				upply voltage defined
				. Threshold_sensitivity
ĺ	is defined as:	*	-	*

Threshold_sensitivity must be entered as a whole number or decimal, not as a fraction.

Reference_supply indicates which supply voltage Vth tracks; i.e., it indicates which supply voltage change causes a change in input threshold. The legal arguments to this subparameter are as follows:

Power_clamp_ref	The supply voltage defined by the
	[POWER Clamp Reference] keyword
Gnd_clamp_ref	The supply voltage defined by the
	[GND Clamp Reference] keyword
Pullup_ref	The supply voltage defined by the
	[Pullup reference] keyword
Pulldown_ref	The supply voltage defined by the
	[Pulldown reference] keyword
Ext_ref	The supply voltage defined by the
	[External Reference] keyword

Tslew_ac and Tdiffslew_ac measures the absolute difference in time between the point at which an input waveform crosses Vinl_ac and the point it crosses Vinh_ac. The purpose of this parameter is to document the maximum amount of time an input signal may take to transition between Vinh_ac and Vinl_ac and still allow the device to meet its input setup and hold specifications. Tslew_ac is the parameter used for single ended receivers while Tdiffslew_ac must be used for receivers with differential inputs.

Vcross_low is the least positive voltage at which a differential receivers' input signals may cross while switching and still allow the receiver to meet its timing and functional specifications. Vcross_low is specified with respect to 0 V.

Vcross_high is the most positive voltage at which a differential receivers' input signals may cross while switching and still allow the receiver to meet its timing and functional specifications. Vcross_high is specified with respect to 0 V.

Vdiff_dc is the minimum voltage difference between the inputs of a differential receiver that guarantees the receiver will not change state.

Vdiff_ac is the minimum voltage difference between the inputs of a differential receiver that guarantees the receiver will change state.

Usage Rules: [Receiver Thresholds] must follow all subparameters under the [Model] keyword and precede all other keywords of a model except [Model Spec]. The [Receiver Thresholds] keyword is valid if the model type includes any reference to input or I/O. For single ended receivers the Vinh_ac, Vinh_dc, Vinl_ac, Vinh_dc, Vth and Tslew_ac subparameters are required and override the Vinh, Vinl, Vinh+/- and Vinl+/- subparameters declared under the

```
[Model] or [Model Spec] keywords. For single ended receivers
               the Vth_min, Vth_max, Threshold_sensitivity and
               Reference_supply subparameters are optional. However, if
               the Threshold_sensitivity subparameter is present then the
               Reference_supply subparameter must also be present.
               For differential receivers (i.e., the [Receiver Thresholds]
               keyword is part of a [Model] statement that describes a pin
               listed in the [Diff Pin] keyword) then the Vcross_low,
               Vcross_high, Vdiff_ac, Vdiff_dc and Tdiffslew_ac subparameters
               are required. The rest of the subparameters are not
               applicable. The Vdiff_ac and Vdiff_dc values override the
               value of the vdiff subparameter specified by the [Diff Pin]
               keyword. Note that Vcross_low and Vcross_high are valid over
               the device's minimum and maximum operating conditions.
               Subparameter Usage Rules:
               Numerical arguments are separated from their associated
               subparameter by an equals sign (=); white space around the
               equals sign is optional. The argument to the Reference_supply
               subparameter is separated from the subparameter by white
               space.
               Vth at Minimum or Maximum Operating Conditions:
               As described above, the Vth_min and Vth_max subparameters
               define the minimum and maximum input threshold values under
               typical operating conditions. There is no provision for
               directly specifying Vth under minimum or maximum operating
               conditions. Instead, these values are calculated using the
               following equation:
               Vth(min/max) = Vth* + [(Threshold_sensitivity) X
                                                 (change in supply voltage)]
               where Vth* is either Vth, Vth_min or Vth_max as appropriate,
               and the supply voltage is the one indicated by the
               Reference_supply subparameter.
 _____
 A basic 3.3 V single ended receiver using only the required subparameters.
[Receiver Thresholds]
Vth = 1.5V
Vinh_ac = +225mV
Vinh_dc = +100mV
Vinl_ac = -225mV
Vinl dc = -100 \text{mV}
Tslew ac = 1.2ns
 A single ended receiver using an external threshold reference. In this
 case the input threshold is the external reference voltage so
 Threshold_sensitivity equals 1.
[Receiver Thresholds]
Vth = 1.0V
Threshold_sensitivity = 1
Reference_supply Ext_ref
Vinh_ac = +200mV
Vinh_dc = +100mV
Vinl_ac = -200mV
Vinl_dc = -100mV
Tslew_ac = 400ps
| A fully specified single ended 3.3 V CMOS receiver
```

```
[Receiver Thresholds]
Vth = 1.5V
Vth_min = 1.45V
Vth max = 1.53V
Threshold_sensitivity = 0.45
Reference_supply Power_clamp_ref
Vinh_ac = +200mV
Vinh dc = +100mV
Vinl_ac = -200mV
Vinl_dc = -100mV
Tslew_ac = 400ps
 A differential receiver
[Receiver Thresholds]
Vcross_low = 0.65V
Vcross_high = 0.90V
Vdiff ac = +200mV
Vdiff_dc = +100mV
Tdiffslew_ac = 200ps
 Keyword: [Add Submodel]
    Required: No
 Description: References a submodel to be added to an existing model.
 Usage Rules: The [Add Submodel] keyword is invoked within a model to add
               the functionality that is contained in the submodel or list of
               submodels in each line that follows. The first column
               contains the submodel name. The second column contains a
               submodel mode under which the submodel is used.
               If the top-level model type is one of the I/O or 3-state
               models, the submodel mode may be Driving, Non-Driving, or All.
               For example, if the submodel mode is Non-Driving, then the
               submodel is used only in the high-Z state of a 3-state model.
               Set the submodel mode to All if the submodel is to be used for
               all modes of operation.
               The submodel mode cannot conflict with the top-level model
               type. For example, if the top-level model type is an Open or
               Output type, the submodel mode cannot be set to Non-Driving.
               Similarly, if the top-level model type is Input, the submodel
               mode cannot be set to Driving.
```

			n be set to All to cover all permitted vel model type including, for example, /O.				
		The [Add Submodel] ke Series_switch model t	eyword is not defined for Series or types.				
			MODEL DESCRIPTION section in this document of available submodels.				
 B	Add Submodel] Submodel_name us_Hold_1 ynamic_clamp_1	Mode Non-Driving All	Adds the electrical characteristics of [Submodel] Bus_Hold_1 for receiver or high-Z mode only. Adds the Dynmanic_clamp_1 model for				
		all modes of operation.					
ļ	Keyword: Required:	[Driver Schedule]					
	Description:	Describes the relativ	ve model switching sequence for referenced multi-staged driver.				
	Usage Rules:	models to produce a multi-staged driver. The [Driver Schedule] keyword establishes a hierarchical ord between models and should be placed under the [Model] which acts as the top-level model. The scheduled models are then referenced from the top-level model by the [Driver Schedule] keyword.					
		When a multi-staged buffer is modeled using the [Driver Schedule] keyword, all of its stages (including the first stage, or normal driver) have to be modeled as scheduled models.					
		[Driver Schedule] key [Pulldown Reference] [Voltage Range], [Ran [Falling Waveform] key instead of the top-lev relationships describ Consequently, the key in the top-level mode shown in the above 1:	for this feature in a EDA tool, the yword will cause it to use the [Pulldown], , [Pullup], [Pullup Reference], mp], [Rising Waveform] and eywords from the scheduled models evel model, according to the timing bed in the [Driver Schedule] keyword. ywords in the above list will be ignored el. All of the remaining keywords not ist, and all of the subparameters will be yvel model and should be ignored in the				
		to be complete models	p-level and the scheduled model(s) have s, i.e., all of the required keywords follow the syntactical rules.				
		do not support multi- above list can be use the overall character composite model. It top-level model will full multi-stage mode waveform" for the dev table and a [Falling	ibility reasons and for EDA tools which -staged switching, the keywords in the ed in the top-level [Model] to describe ristics of the buffer as if it was a is not guaranteed, however, that such a yield the same simulation results as a el. It is recommended that a "golden vice consisting of a [Rising Waveform] Waveform] table be supplied in the erve as a reference for validation.				

Even though some of the keywords are ignored in the scheduled model, it may still make sense in some cases to supply correct data with them. One such situation would arise when a [Model] is used both as a regular top-level model as well as a scheduled model.

The [Driver Schedule] table consists of five columns. The first column contains the model names of other models that exists in the .ibs file. The remaining four columns describe delays: Rise_on_dly, Rise_off_dly, Fall_on_dly, and Fall_off_dly. The t=0 time of each delay is the event when the EDA tool's internal pulse initiates a rising or falling transition. All specified delay values must be equal to or greater than 0. There are only five valid combinations in which these delay values can be defined:

- with Fall_on_dly 1) Rise_on_dly
- 2) Rise off dly with Fall off dly
- 3) Rise_on_dly with Rise_off_dly4) Fall_on_dly with Fall_off_dly
- 5) All four delays defined (be careful about correct sequencing)

The four delay parameters have the meaning as described below. (Note that this description applies to buffer types which have both pullup and pulldown structures. For those buffer types which have only a pullup or pulldown structure, the description for the missing structure can be omitted.)

Rise_on_dly is the amount of time that elapses from the internal simulator pulse initiating a RISING edge to the t = 0 time of the waveform or ramp that turns the I-V table of the PULLUP device ON, and the t = 0 time of the waveform or ramp that turns the I-V table of the PULLDOWN device OFF (if they were not already turned ON and OFF, respectively, by another event).

Rise_off_dly is the amount of time that elapses from the internal simulator pulse initiating a RISING edge to the t = 0 time of the waveform or ramp that turns the I-V table of the PULLUP device OFF, and the t = 0 time of the waveform or ramp that turns the I-V table of the PULLDOWN device ON (if they were not already turned ON and OFF, respectively, by another event).

Fall on dly is the amount of time that elapses from the internal simulator pulse initiating a FALLING edge to the t = 0 time of the waveform or ramp that turns the I-V table of the PULLDOWN device ON, and the t = 0 time of the waveform or ramp that turns the I-V table of the PULLUP device OFF (if they were not already turned ON and OFF, respectively, by another event).

Fall_off_dly is the amount of time that elapses from the internal simulator pulse initiating a FALLING edge to the t = 0 time of the waveform or ramp that turns the I-V table of the PULLDOWN device OFF, and the t = 0 time of the waveform or ramp that turns the I-V table of the PULLUP device ON (if they were not already turned ON and OFF, respectively, by another event).

In the above four paragraphs, the word "event" refers to the moment in time when the delay is triggered by the stimulus. This stimulus is provided to the top-level model by the simulation tool. The expiration of delays cannot generate events.

Note that some timing combinations may only be possible if the two halves of a complementary buffer are modeled separately as two open_* models.

No [Driver Schedule] table may reference a model which itself has within it a [Driver Schedule] keyword.

Use 'NA' when no delay value is applicable. For each scheduled model the transition sequence must be complete, i.e., the scheduled model must return to its initial state.

Only certain numerical entry combinations are permitted to define a complete transition sequence. The table below gives the initial scheduled model states for each permitted set of numerical entries. The numerical delay entries, r, r1 and r2 are relative to the internal simulator pulse rising edge, and f, f1 and f2 are the numerical delay entries relative to internal simulator pulse falling edge. For the cases where

two delays are given relative to the same edge, the r2 entry is larger than the r1 entry, and the f2 entry is larger than the f1 entry. For cases below, the interchanging of such values corresponds to opposite direction switching. Once the scheduled model is set to its initial state, the switching is controlled by the internal simulator pulse and delays relative to it.

In the table below the scheduled model initial states depend on the initial state of the [Model]. This top-level [Model] state ('Low' or 'High') is a function of the stimulus pulse (or simulation control method) and the [Model] Polarity subparameter. For example, if a [Model] Polarity is Inverting and its stimulus pulse starts high, the [Model] initial state is 'Low' and all scheduled model initial states follow the settings under the 'Low' column. Two possible four-data ordering combinations are omitted because their initial states are ambiguous. Special rules to select the initial states would produce sequencing equivalent to the two-data combinations shown in the first two lines of the table.

SCHEDULED MODEL INITIAL STATE TABLE

	Numerica Rise_off	-		[Model] Ini Low	tial State High
r NA r1 r2 NA NA r1 r2	NA r r2 r1 NA NA r2 r1	f NA NA f1 f2 f2 f1	NA f NA NA f2 f1 f1 f2	Low High Low High High Low Low High	High Low Low High High Low Low High

The delay numbers r, r1, r2, and f, f1, f2 plus the associated model transitions should fit within the corresponding pulse width durations. Smaller pulse width stimuli may change the switching sequencing and is not supported.

Other Notes: The added models typically consist of Open_sink (Open_drain) or Open_source models to provide sequentially increased drive strengths. The added drive may be removed within the same transition for a momentary boost or during the opposite transition.

The syntax also allows for reducing the drive strength.

Note that the Rise_on_dly, Rise_off_dly, Fall_on_dly, Fall_off_dly parameters are single value parameters, so typical, minimum and maximum conditions cannot be described with them directly. In order to account for those effects, one can refer to the fastest waveform table with the delay number and then insert an appropriate amount of horizontal lead in section in those waveforms which need more delay.

Notice that the C_comp parameter of a multi-stage buffer is defined in the top-level model. The value of C_comp therefore includes the total capacitance of the entire buffer, including all of its stages. Since the rising and falling waveform measurements include the effects of C_comp, each of these waveforms must be generated with the total C_comp present, even if the various stages of the buffer are characterized individually.

Note: In a future release, the [Driver Schedule] keyword may be replaced by a newer method of specification that is consistent with some other planned extensions. However, the [Driver Schedule] syntax will continue to be supported.

MODEL_OUT	Rise_on_dly Rise_c 0.0ns NA	0.0ns		NA	
Examples of a	added multi-staged tra	ansitions			
M O SOURCE1	-		S	NA	
<u></u>	low (high-Z) to high				
M O SOURCE2	0.5n 1.5n	NA		NA	
M_O_SOURCEZ			(high-Z)		
N 0 001 111	low to high to low		-		
M_O_DRAIN1	1.0n NA	1.5n		NA	
	low to high (high-Z)				
M_O_DRAIN2	NA NA		_		
	high (high-Z)	high to	o low to	high high	
_	[Temperature Range]				
Required:	Yes, if other than t	the preferred (0, 50, 1	.00 degree	Celsius
	range				
Description:	Defines the temperat	ure range over	r which	the model	is to
	operate.				
Usage Rules:	List the actual die	temperatures	(not per	centages)	in the ty
	min, max format. "N	NA" is allowed	for mir	n and max o	only.
Other Notes:	The [Temperature Rar	nge] keyword a	lso desc	ribes the	temperatu
	range over which the				
	derived. Refer to M				
	on which temperature			'min' and] 'max'
	on which temperature columns.			e 'min' and	d 'max'
	columns.	e values to put	t in the		1 'max'
variable	columns. typ	e values to put 	t in the n	nax	1 'max'
	columns.	e values to put	t in the n		1 'max'
Cemperature Ra	typ ange] 27.0	e values to put min -50	t in the n 1	nax .30.0	
Cemperature Ra	columns. typ	e values to put min -50	t in the n 1	nax .30.0	
Cemperature Ra	columns. typ ange] 27.0	e values to put 	t in the n 	nax .30.0	
Cemperature Ra	columns. typ ange] 27.0 [Voltage Range] Yes, if [Pullup Refe	e values to put min -50 erence], [Pullo	t in the n 1 ======	nax .30.0 ======],	
Cemperature Ra Keyword: Required:	typ ange] 27.0 [Voltage Range] Yes, if [Pullup Refe Clamp Reference], ar	e values to put min -50 erence], [Pullo id [GND Clamp H	t in the n t t t t t t t t t t t t t	ax .30.0 =================================	POWER present
Cemperature Ra	columns. typ ange] 27.0 [Voltage Range] Yes, if [Pullup Refe Clamp Reference], ar Defines the power su	e values to put min -50 erence], [Pullo id [GND Clamp H upply voltage f	t in the n 1 ======= down Ref Reference tolerance	ax .30.0 Eerence], ce] are not ce over what	POWER present ich the
Cemperature Ra Keyword: Required:	columns. typ ange] 27.0 [Voltage Range] Yes, if [Pullup Refe Clamp Reference], ar Defines the power su model is intended to	e values to put min -50 erence], [Pullo id [GND Clamp H upply voltage to operate. It	t in the n 1 ======= down Ref Reference tolerance also sp	ax 30.0 erence], ee] are not e over whi pecifies th	POWER present ich the ne default
Cemperature Ra Keyword: Required:	columns. typ ange] 27.0 [Voltage Range] Yes, if [Pullup Reference], ar Defines the power su model is intended to voltage rail to which	e values to put min -50 erence], [Pullo id [GND Clamp H upply voltage to operate. It	t in the n 1 ======= down Ref Reference tolerance also sp	ax 30.0 erence], ee] are not e over whi pecifies th	POWER present ich the ne default
Cemperature Ra Keyword: Required: Description:	columns. typ ange] 27.0 [Voltage Range] Yes, if [Pullup Reference], ar Defines the power su model is intended to voltage rail to which is referenced.	e values to put min -50 erence], [Pullo id [GND Clamp H upply voltage to o operate. It ch the [Pullup	t in the m 1 down Ref Reference tolerance also sp] and [F	ax 30.0 Eerence], ce] are not ce over whi pecifies th POWER Clamp	POWER present ich the ne default] I-V dat
Cemperature Ra Keyword: Required:	typ ange] 27.0 [Voltage Range] Yes, if [Pullup Refe Clamp Reference], ar Defines the power su model is intended to voltage rail to which is referenced. Provide actual volta	e values to put min -50 erence], [Pullo d [GND Clamp H upply voltage to operate. It ch the [Pullup ages (not perce	t in the m 1 ======= down Ref Reference tolerance also sp] and [F entages)	in the ty	POWER present ich the ne default o] I-V dat
Temperature Ra Keyword: Required: Description: Usage Rules:	typ ange] 27.0 [Voltage Range] Yes, if [Pullup Reference], ar Defines the power su model is intended to voltage rail to which is referenced. Provide actual volta format. "NA" is all	e values to put min -50 erence], [Pullo d [GND Clamp H upply voltage f o operate. It ch the [Pullup ages (not perce lowed for the f	t in the m 1 ======= down Ref Reference tolerance also sp] and [F entages) min and	iax 30.0 derence], derence], derence], derence], derence],	POWER present ich the default] I-V dat yp, min, m s only.
Cemperature Ra Keyword: Required: Description:	typ ange] 27.0 [Voltage Range] Yes, if [Pullup Reference], ar Defines the power su model is intended to voltage rail to which is referenced. Provide actual voltate format. "NA" is all If the [Voltage Range	e values to put min -50 erence], [Pullo d [GND Clamp H upply voltage f o operate. It ch the [Pullup ages (not perce lowed for the m ge] keyword is	t in the m 1 ======== down Ref Reference tolerance also sp] and [F entages) min and not pre	in the ty max 230.0 defines the pecifies the in the ty max values esent, ther	POWER present ich the default o] I-V dat yp, min, m s only. n all four
Temperature Ra Keyword: Required: Description: Usage Rules:	typ ange] 27.0 [Voltage Range] Yes, if [Pullup Refe Clamp Reference], ar Defines the power su model is intended to voltage rail to which is referenced. Provide actual volta format. "NA" is all If the [Voltage Range of the keywords desc	e values to put min -50 erence], [Pullo d [GND Clamp H upply voltage f o operate. It ch the [Pullup ages (not perce lowed for the r ge] keyword is cribed below mu	t in the m 1 ======= down Ref Reference tolerance also sp] and [F entages) min and not pre- ust be p	in the ty max values esent, the present: [F	POWER present ich the default o] I-V dat p, min, r only. h all four Pullup
Temperature Ra Keyword: Required: Description: Usage Rules:	columns. typ ange] 27.0 [Voltage Range] Yes, if [Pullup Reference], and Defines the power sum model is intended to voltage rail to which is referenced. Provide actual voltate format. "NA" is all If the [Voltage Range of the keywords descord Reference], [Pulldow	e values to put min -50 erence], [Pullo d [GND Clamp H upply voltage f o operate. It ch the [Pullup ages (not perce lowed for the r ge] keyword is cribed below mu wn Reference],	t in the m 1 ======= down Ref Reference tolerance also sp] and [F entages) min and not pre- ust be p [POWER	ax .30.0 	POWER present ich the default p] I-V dat yp, min, r s only. all four Pullup erence],
Temperature Ra Keyword: Required: Description: Usage Rules:	typ mge] 27.0 [Voltage Range] Yes, if [Pullup Refer Clamp Reference], and Defines the power sum model is intended to voltage rail to which is referenced. Provide actual voltate format. "NA" is all If the [Voltage Range of the keywords descond Reference], [Pulldow and [GND Clamp Reference]	e values to put min -50 erence], [Pullo d [GND Clamp H apply voltage fo o operate. It ch the [Pullup ages (not perce lowed for the r ge] keyword is cribed below mu on Reference], cence]. If the	t in the m m 1 ======= down Ref Reference tolerance also sp] and [F entages) min and not pre- ust be p [POWER e [Volta	ax 30.0 erence], ee] are not ee over whi pocifies th power Clamp in the ty max values esent, ther present: [F Clamp Refe age Range]	POWER present ich the default p] I-V dat yp, min, m s only. all four Pullup erence], is preser
Temperature Ra Keyword: Required: Description: Usage Rules:	columns. typ ange] 27.0 [Voltage Range] Yes, if [Pullup Reference], and Defines the power sum model is intended to voltage rail to which is referenced. Provide actual voltate format. "NA" is all If the [Voltage Range of the keywords descord Reference], [Pulldow	e values to put min -50 erence], [Pullo d [GND Clamp H apply voltage fo o operate. It ch the [Pullup ages (not perce lowed for the r ge] keyword is cribed below mu on Reference], cence]. If the	t in the m m 1 ======= down Ref Reference tolerance also sp] and [F entages) min and not pre- ust be p [POWER e [Volta	ax 30.0 erence], ee] are not ee over whi pocifies th power Clamp in the ty max values esent, ther present: [F Clamp Refe age Range]	POWER present ich the default p] I-V dat yp, min, m s only. all four Pullup erence], is preser
Temperature Ra Keyword: Required: Description: Usage Rules:	typ mge] 27.0 [Voltage Range] Yes, if [Pullup Refer Clamp Reference], and Defines the power sum model is intended to voltage rail to which is referenced. Provide actual voltate format. "NA" is all If the [Voltage Range of the keywords descond Reference], [Pulldow and [GND Clamp Reference]	e values to put min -50 erence], [Pullo id [GND Clamp H apply voltage f o operate. It ch the [Pullup ages (not perce lowed for the m ge] keyword is cribed below mu yn Reference], cence]. If the are optional an	t in the m m 1 ======= down Ref Reference tolerance also sp] and [F entages) min and not pre- ust be p [POWER e [Volta nd may co	ax 30.0 erence], ce] are not ce over whi pecifies th power Clamp in the ty max values esent, ther present: [F Clamp Refe age Range] pr may not	POWER present ich the default o] I-V dat yp, min, m s only. all four cullup erence], is preser be used a
Temperature Ra Keyword: Required: Description: Usage Rules:	typ ange] 27.0 [Voltage Range] Yes, if [Pullup Refe Clamp Reference], ar Defines the power su model is intended to voltage rail to which is referenced. Provide actual volta format. "NA" is all If the [Voltage Range of the keywords desc Reference], [Pulldow and [GND Clamp Refer the other keywords a required. It is leg	e values to put min -50 erence], [Pullo d [GND Clamp H apply voltage fo o operate. It ch the [Pullup ages (not perco lowed for the f ge] keyword is cribed below mu on Reference], cence]. If the are optional an gal (although for	t in the m m 1 ======= down Ref Reference tolerance also sp] and [F entages) min and not pre- ust be p [POWER e [Volta nd may cordinate	ax 30.0 errence], [ce] are not e over whi pecifies th power Clamp in the ty max values esent, ther present: [F Clamp Refe age Range] or may not at) for an	POWER present ich the default o] I-V dat yp, min, m s only. n all four Pullup erence], is preser be used a optional
Temperature Ra Keyword: Required: Description: Usage Rules:	typ ange] 27.0 [Voltage Range] Yes, if [Pullup Refe Clamp Reference], ar Defines the power su model is intended to voltage rail to which is referenced. Provide actual volta format. "NA" is all If the [Voltage Range of the keywords desc Reference], [Pulldow and [GND Clamp Refer the other keywords a	e values to put min -50 erence], [Pullo d [GND Clamp H upply voltage to o operate. It ch the [Pullup ages (not perce lowed for the r ge] keyword is cribed below mu m Reference], cence]. If the are optional an gal (although to the same voltage	t in the m m 1 ======= down Ref Reference tolerance also sp] and [F entages) min and not pre- ust be p [POWER e [Volta nd may cordinate	ax 30.0 errence], [ce] are not e over whi pecifies th power Clamp in the ty max values esent, ther present: [F Clamp Refe age Range] or may not at) for an	POWER present ich the default o] I-V dat yp, min, m s only. n all four Pullup erence], is preser be used a optional
Temperature Ra Keyword: Required: Description: Usage Rules: Other Notes:	columns. typ ange] 27.0 [Voltage Range] Yes, if [Pullup Reference], and Defines the power sum model is intended to voltage rail to which is referenced. Provide actual voltate format. "NA" is all If the [Voltage Range] of the keywords descent Reference], [Pulldow and [GND Clamp Reference] the other keywords are required. It is legent keyword to specify to [Voltage Range] keyw	min -50 erence], [Pullo d [GND Clamp H upply voltage f o operate. It ch the [Pullup ages (not perce lowed for the f ge] keyword is cribed below mu wn Reference], fence]. If the are optional an gal (although f the same voltage word.	t in the m 1 ======= down Ref Reference tolerance also sp] and [F entages) min and not pre ust be p [POWER e [Volta nd may co redundar ge as sp	ax .30.0 	POWER present ich the default o] I-V dat yp, min, m s only. n all four Pullup erence], is preser be used a optional
Temperature Ra Keyword: Required: Description: Usage Rules:	columns. typ ange] 27.0 [Voltage Range] Yes, if [Pullup Reference], and Defines the power sum model is intended to voltage rail to which is referenced. Provide actual voltations format. "NA" is all If the [Voltage Range] of the keywords descent Reference], [Pulldow and [GND Clamp Reference] the other keywords a required. It is less keyword to specify the [Voltage Range] keyw	e values to put min -50 erence], [Pullo d [GND Clamp H upply voltage to o operate. It ch the [Pullup ages (not perce lowed for the r ge] keyword is cribed below mu m Reference], cence]. If the are optional an gal (although to the same voltage	t in the m n l l l l down Ref Reference tolerance also sp l and [F entages) min and not pre ust be p [POWER e [Volta nd may co redundar ge as sp	ax 30.0 errence], [ce] are not e over whi pecifies th power Clamp in the ty max values esent, ther present: [F Clamp Refe age Range] or may not at) for an	POWER present ich the default o] I-V dat yp, min, m s only. n all four Pullup erence], is preser be used a optional

Keyword: [Pullup Reference] Required: Yes, if the [Voltage Range] keyword is not present Description: Defines a voltage rail other than that defined by the [Voltage Range] keyword as the reference voltage for the [Pullup] I-V data. Usage Rules: Provide actual voltages (not percentages) in the typ, min, max format. "NA" is allowed for the min and max values only. Other Notes: This keyword, if present, also defines the voltage range over which the typ, min, and max dV/dt_r values are derived. _____ variable min typ max [Pullup Reference] 5.0V 4.5V 5.5V Keyword: [Pulldown Reference] Required: Yes, if the [Voltage Range] keyword is not present Description: Defines a power supply rail other than 0 V as the reference voltage for the [Pulldown] I-V data. If this keyword is not present, the voltage data points in the [Pulldown] I-V table are referenced to 0 V. Usage Rules: Provide actual voltages (not percentages) in the typ, min, max format. "NA" is allowed for the min and max values only. Other Notes: This keyword, if present, also defines the voltage range over which the typ, min, and max dV/dt_f values are derived. _____ variable typ min max 0V [Pulldown Reference] OV 0V _____ Keyword: [POWER Clamp Reference] Required: Yes, if the [Voltage Range] keyword is not present Description: Defines a voltage rail other than that defined by the [Voltage Range] keyword as the reference voltage for the [POWER Clamp] I-V data. Usage Rules: Provide actual voltages (not percentages) in the typ, min, max format. "NA" is allowed for the min and max values only. Other Notes: Refer to the "Other Notes" section of the [GND Clamp Reference] keyword. _____ variable min typ max [POWER Clamp Reference] 5.0V 4.5V 5.5V _____ Keyword: [GND Clamp Reference] Required: Yes, if the [Voltage Range] keyword is not present Description: Defines a power supply rail other than 0 V as the reference voltage for the [GND Clamp] I-V data. If this keyword is not present, the voltage data points in the [GND Clamp] I-V table are referenced to 0 V. Usage Rules: Provide actual voltages (not percentages) in the typ, min, max format. "NA" is allowed for the min and max values only. Other Notes: Power Supplies: It is intended that standard TTL and CMOS models be specified using only the [Voltage Range] keyword. However, in cases where the output characteristics of a model depend on more than a single supply and ground, or a [Pullup], [Pulldown], [POWER Clamp], or [GND Clamp] table is referenced to something other than the default supplies, use the additional 'reference' keywords. ______ variable typ min max [GND Clamp Reference] 0V 0V 0V

Usage Notes: Pro for Not variable External Reference Keywords: [T Required: No Description: The est cap tal Usage Rules: For var cla TT and co rec mar	ed by a receive pride actual vo rmat. "NA" is te that the num ax' column, whi placed in the typ e] 1.00V Fignd], [TTpower ese keywords sp timate the tran pacitance table oles. r each of these lues correspond amp] or [POWER (typ), TT(min), d must be separ	er for its i oltages (not allowed for herically la le the nume 'min' colum 	nput threa percentage the min a rgest valu rically sm n. 1.05 ====================================		to to to tim GND es fo e line
fo: Not 'ma be variable External Reference Keywords: [T Required: No Description: The est cap tal Usage Rules: Fo: va Cla TT and co rec	<pre>rmat. "NA" is te that the num ax' column, whi placed in the typ e] 1.00V Fgnd], [TTpower ese keywords sp timate the tran pacitance table oles. r each of these lues correspond amp] or [POWER (typ), TT(min), d must be separ</pre>	allowed for merically la .le the nume 'min' colum 	the min a rgest valu rically sm n. 	nd max values only e should be placed allest value shoul 	to to to to tin GNE es fo e line
Xternal Reference Keywords: Required: No Description: The cap tal Usage Rules: Fo: val Cla TT and col red max	e] 1.00V Fgnd], [TTpower ese keywords sp timate the tran pacitance table ples. r each of these lues correspond amp] or [POWER (typ), TT(min), d must be separ	0.95V eecify the t hsit time ca es for the [keywords, ling to the Clamp] tabl and TT(max	1.05 ransit tin pacitances GND Clamp] the three typical, m es, respec	V e parameters used or develop transi and [POWER Clamp] columns hold the t inimum and maximum tively. The entri	to t tim ransi [GNI es fo e line
Keywords: [T Required: No Description: The est cap tal Usage Rules: Fo: val Cla TT and co rea	Fgnd], [TTpower ese keywords sp timate the tran pacitance table oles. c each of these lues correspond amp] or [POWER (typ), TT(min), d must be separ	ecify the the sit time can be for the [e keywords, ling to the Clamp] tabl and TT(max	ransit tim pacitances GND Clamp] the three typical, m es, respec	e parameters used or develop transi and [POWER Clamp] columns hold the t inimum and maximum tively. The entri	to t tin ransi [GNI es fo e line
Required: No Description: The est cap tal Usage Rules: Fo: val Cla TT and col rec ma:	ese keywords sp timate the tran pacitance table oles. r each of these lues correspond amp] or [POWER (typ), TT(min), d must be separ	pecify the t asit time ca es for the [e keywords, ling to the Clamp] tabl and TT(max	pacitances GND Clamp] the three typical, m es, respec	or develop transi and [POWER Clamp] columns hold the t inimum and maximum tively. The entri	t tir transi (GNI es fo e line
est caj tal Usage Rules: Fo: va Cla TT and co red ma:	cimate the tran pacitance table oles. c each of these lues correspond amp] or [POWER (typ), TT(min), d must be separ	es for the [keywords, ling to the Clamp] tabl and TT(max	pacitances GND Clamp] the three typical, m es, respec	or develop transi and [POWER Clamp] columns hold the t inimum and maximum tively. The entri	t tir rans: [GNI es fo e line
va Cla TT and co rec ma:	lues correspond amp] or [POWER (typ), TT(min), l must be separ	ling to the Clamp] tabl and TT(max	typical, m es, respec	inimum and maximum tively. The entri	n [GNI .es fo e line
be	quired only in	the typical e not avail	hese keywo column. able, the	white space. All rds. However, dat If minimum and/or reserved word "NA"	a is
SP: d(1 ope Th: res pro vol whe Boi The is sit the co: val the cal The the the	ICE reference m Id)/d(Vd) defin erating point o is expression d sistance. Such actice. Assume ltage (Vd) rela ere Is is the s ltzmann's const en d(Id)/d(Vd) conducting, an mplification Ct e [GND Clamp] a cresponding TTg lue. If the [T en use the defa lculations. e effective TT e effects. The e SPICE diode e	nodel as Ct hes the DC of of the diode loes not income a resistant a that the i saturation of cant, and T is approxim ad zero othe c = TT * (q/ and [POWER Come and [POWER Come and r TTpow Comperature and "typ" to parameter we and be discussed and be discussed a	= TT * d(1 onductance , and TT i lude any i ce is assu nternal di Id = Is * urrent, q is temperat ately (q/k rwise. Th kT) * Id. lamp] oper er is used Range] key emperature alues are fferent fr Refer to t	at the incrementa s the transit time nternal series med to be negligib ode current (Id) - (exp(q(Vd)/kT) - is electron charge ture in degrees Ke T) * Id when the d is yields the The Id is found f ating points, and to calculate the word is not define	al DC ble in 1) 2, k : 21vin diode Ct ct ct ct ct
		 T(min)	TT(max)	
Tgnd] 101 Tpower] 121		.2n IA	9n NA		

Required: Yes, if they exist in the model Description: The data points under these keywords define the I-V tables of the pulldown and pullup structures of an output buffer and the I-V tables of the clamping diodes connected to the GND and the POWER pins, respectively. Currents are considered positive when their direction is into the component. In each of these sections, the first column contains the Usage Rules: voltage value, and the three remaining columns hold the typical, minimum, and maximum current values. The four entries, Voltage, I(typ), I(min), and I(max) must be placed on a single line and must be separated by at least one white space. All four columns are required under these keywords. However, data is only required in the typical column. If minimum and/or maximum current values are not available, the reserved word "NA" must be used. "NA" can be used for currents in the typical column, but numeric values MUST be specified for the first and last voltage points on any I-V table. Each I-V table must have at least 2, but not more than 100, rows. Other Notes: The I-V table of the [Pullup] and the [POWER Clamp] structures are 'Vcc relative', meaning that the voltage values are referenced to the Vcc pin. (Note: Under these keywords, all references to 'Vcc' refer to the voltage rail defined by the [Voltage Range], [Pullup Reference], or [POWER Clamp Reference] keywords, as appropriate.) The voltages in the data tables are derived from the equation: Vtable = Vcc -Voutput. Therefore, for a 5 V model, -5 V in the table actually means 5 V above Vcc, which is +10 V with respect to ground; and 10 V means 10 V below Vcc, which is -5 V with respect to ground. Vcc-relative data is necessary to model a pullup structure properly, since the output current of a pullup structure depends on the voltage between the output and Vcc pins and not the voltage between the output and ground pins. Note that the [GND Clamp] I-V table can include quiescent input currents, or the currents of a 3-stated output, if so desired. When tabulating data for ECL models, the data in the [Pulldown] table is measured with the output in the 'logic low' state. In other words, the data in the table represents the I-V characteristics of the output when the output is at the most negative of its two logic levels. Likewise, the data in the [Pullup] table is measured with the output in the 'logic one' state and represents the I-V characteristics when the output is at the most positive logic level. Note that in BOTH of these cases, the data is referenced to the Vcc supply voltage, using the equation: Vtable = Vcc - Voutput. Monotonicity Requirements: To be monotonic, the I-V table data must meet any one of the following 8 criteria: 1- The CURRENT axis either increases or remains constant as the voltage axis is increased. 2- The CURRENT axis either increases or remains constant as the voltage axis is decreased.

3- The CURRENT axis either decreases or remains constant as the voltage axis is increased.

- 4- The CURRENT axis either decreases or remains constant as the voltage axis is decreased.
- 5- The VOLTAGE axis either increases or remains constant as the current axis is increased.
- 6- The VOLTAGE axis either increases or remains constant as the current axis is decreased.
- 7- The VOLTAGE axis either decreases or remains constant as the current axis is increased.
- 8- The VOLTAGE axis either decreases or remains constant as the current axis is decreased.

An IBIS syntax checking program shall test for non-monotonic data and provide a maximum of one warning per I-V table if non-monotonic data is found. For example:

"Warning: Line 300, Pulldown I-V table for model DC040403 is non-monotonic! Most simulators will filter this data to remove the non-monotonic data."

It is also recognized that the data may be monotonic if currents from both the output stage and the clamp diode are added together as most simulators do. To limit the complexity of the IBIS syntax checking programs, such programs will conduct monotonicity testing only on one I-V table at a time.

It is intended that the [POWER Clamp] and [GND Clamp] tables are summed together and then added to the appropriate [Pullup] or [Pulldown] table when a buffer is driving high or low, respectively.

From this assumption and the nature of 3-statable buffers, it follows that the data in the clamping table sections are handled as constantly present tables and the [Pullup] and [Pulldown] tables are used only when needed in the simulation.

The clamp tables of an Input or I/O buffer can be measured directly with a curve tracer, with the I/O buffer 3-stated. However, sweeping enabled buffers results in tables that are the sum of the clamping tables and the output structures. Based on the assumption outlined above, the [Pullup] and [Pulldown] tables of an IBIS model must represent the difference of the 3-stated and the enabled buffer's tables. (Note that the resulting difference table can demonstrate a non-monotonic shape.) This requirement enables the simulator to sum the tables, without the danger of double counting, and arrive at an accurate model in both the 3-stated and enabled conditions.


Since in the case of a non 3-statable buffer, this difference table cannot be generated through lab measurements (because the clamping tables cannot be measured alone), the [Pullup] and [Pulldown] tables of an IBIS model can contain the sum of the clamping characteristics and the output structure. In this case, the clamping tables must contain all zeroes, or the keywords must be omitted.

[Pulldown]

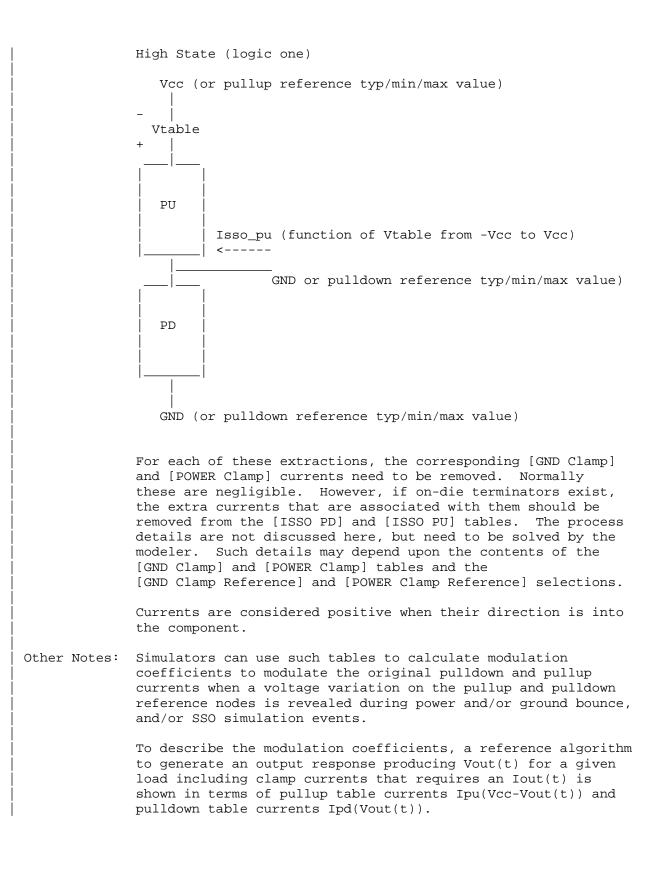
	Voltage	I(typ)	I(min)	I(max)
I	-5.0V	-40.0m	-34.0m	-45.0m
	-4.0V	-39.0m	-33.0m	-43.0m

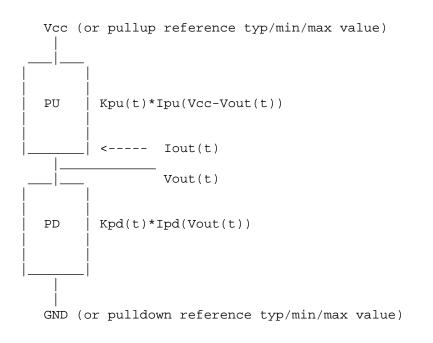
	0.0V	0.Om	0.Om	0.Om				
	•							
I	5.0V	40.Om	34.Om	45.Om				
I	10.0V	45.Om	40.Om	49.Om				
 [Pı 	ullup]				Note:	Vtable =	Vcc -	Voutput
	Voltage	e I(typ)	I(min)	I(max)				
1	-5.0V	32.Om	30.Om	35.Om				
	-4.0V	31.Om	29.Om	33.Om				
	•							
	0.0V	0.Om	0.Om	0.Om				
	•							
I	5.0V	-32.Om	-30.Om	-35.Om				
	10.0V	-38.Om	-35.Om	-40.Om				
 [GI	ND Clamp	5]						
	Voltage	e I(typ)	I(min)	I(max)				
I	-5.0V	-3900.0m	-3800.0m	-4000.0m				
	-0.7V	-80.Om	-75.Om	-85.Om				
	-0.6V	-22.Om	-20.Om	-25.Om				
	-0.5V	-2.4m	-2.Om	-2.9m				
	-0.4V	0.Om	0.0m	0.0m				
1	5.0V	0.Om	0.Om	0.Om				
I								

[POWER Clamp]	Note: Vtable = Vcc - Voutput
Voltage I(typ) I(min) I(max)
-0.6V 23 -0.5V 2 -0.4V 0	.0mNANA.0mNANA.0mNANA.4mNANA.0mNANA.0mNANA
Keywords:	[ISSO PD], [ISSO PU]
Required: Description:	No The data points under the keyword [ISSO PD] define the effective current of the pulldown structure of a buffer as a function of the voltage on the pulldown reference node (the ground node), whereas the points under the keyword [ISSO PU] define the effective current of the pullup structure as a function of the voltage on the pullup reference node (the power node).
Usage Rules: 	The first column contains the voltage value at which the currents of the remaining three columns are obtained. The three remaining columns contain the typical, minimum, and maximum effective current values to be defined below of pullup/pulldown stage.
	All four columns are required under this keyword. However, data is only required in the typical column. If minimum and/or maximum current values are not available, the reserved word "NA" must be used. "NA" can be used for currents in the typical column, but numeric values MUST be specified for the first and last voltage points in any table. Each table must have at least 2, but not more than 100, rows.
	The [ISSO PD] table voltages are relative to the [Pulldown Reference] typ/min/max values (usually ground). The [ISSO PU] table voltages are relative to the [Pullup Reference] typ/min/max values (also usually the [Voltage Range] voltages. In the case of the [ISSO PU] table the voltages follow the same Vtable = Vcc - Vmeasured convention as the [Pullup] table. Each of the tables are aligned with and span the typical -Vcc to Vcc voltages.
	If the [ISSO_PD] and [ISSO_PU] keywords are not present, the effect of power supply variations on the I-V tables is not explicitly defined by the model.
	The effective current table for the Isso_pd current is extracted by the following process. The buffer is set to "logic zero". A Vtable voltage source is inserted between the [Pulldown Reference] node and the buffer as shown below. This Vtable voltage is swept from -Vcc (typical) to +Vcc (typical) and is relative to the [Pulldown Reference] typ/min/max values for the corresponding columns. The output is connected to the GND (typical) value as shown below. Low State (logic zero)
	Vcc (or pullup reference typ/min/max value)




The effective current table for the Isso_pu current is extracted by the following process. The buffer is set to "logic one". A Vtable voltage source is inserted between the [Pullup Reference] node and the buffer as shown below. This Vtable voltage is swept form -Vcc (typical) to +Vcc (typical) and is relative to the [Pullup Reference] typ/min/max values for the corresponding columns. The output is connected to the Vcc (typical) value as shown below.





When the supplies are modulated during simulation, the modulation coefficients Ksso_pu(Vtable_pu) and Ksso_pd(Vtable_pd) modify the equations as shown:



The Vtable_pd and Vtable_pu values may change at each time step. The Ksso_pd(Vtable_pd) and Ksso_pu(Vtable_pu) values are derived from the dynamic reference voltage variation and [ISSO PD] and [ISSO PU] table entries according to the formulas below: Ksso_pd(Vtable_pd) = Isso_pd(Vtable_pd)/Isso_pd(0)

Ksso_pu(Vtable_pu) = Isso_pu(Vtable_pu)/Isso_pu(0)

Note that the extraction setup equates the currents for each column at Vtable = 0 lines to the corresponding pulldown and pullup table currents:

 $lsso_pd(0) = Ipd(Vcc)$

Isso_pu(0) = Ipu(Vcc)

where Vcc are the typ/min/max values for the corresponding typ/min/max columns.

For example, for a typ/min/max [Voltage Range] of 5.0V, 4.5V and 5.5V, and with the negative reference set to GND, the Isso_pu(0) and Isso_pd(0) values for typ/min/max should be equal to the column values as shown:

	typ	min	max
Isso_pd(0)	Ipd(5.0)	Ipd(4.5)	Ipd(5.5)
Isso_pu(0)	Ipu(5.0)	Ipu(4.5)	Ipu(5.5)

With no modulation, Ksso_pd(0) = 1 and Ksso_pu(0) = 1. However, if during simulation of the typical corner the Vcc voltage drops from 5.0 to 4.7, then Vtable_pu = 5.0 - 4.7 = 0.3, and Ksso_pu(0.3) is calculated. If at the same time the ground reference voltage at the buffer increases to 0.2 V, then Ksso_pd(0.2) is calculated. These two modulation factors are used in the reference model calculations to account for gate modulation effects associated with both output transistors.

These modulation factors are updated at each time step.

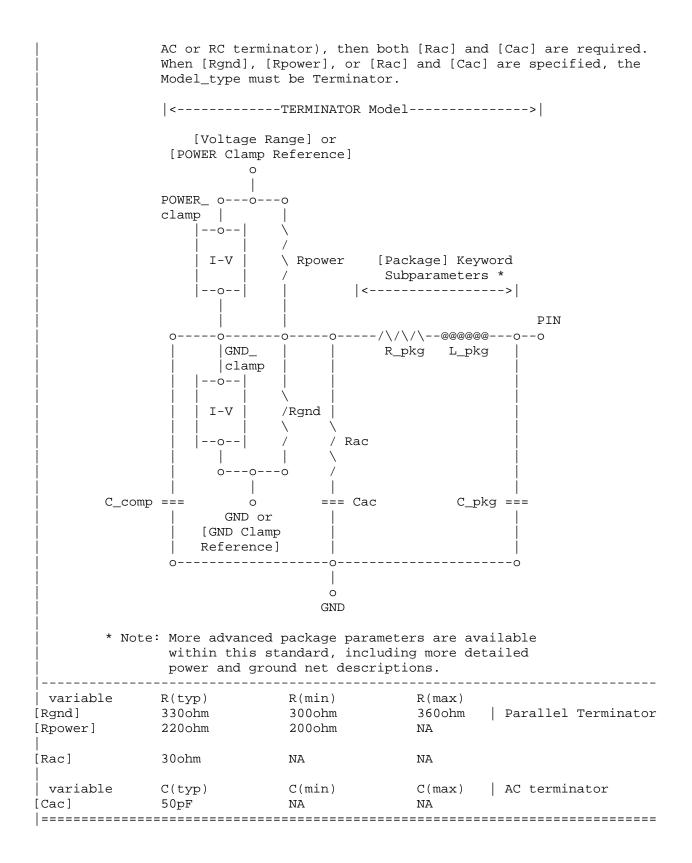
Note, the [ISSO PD] and [ISSO PU] keywords are designed for CMOS technology and may not be appropriate for bipolar or ECL technologies. A single [ISSO PU] or [ISSO PD] keyword table is appropriate for open technologies such as Open_drain, Open_source, Open_sink, etc.

As a minor source of error, actual modulation effects may lag slightly from simulated modulation effects due to internal delays within the physical device.

Assume [Voltage Range] is 1.8V (typ), 1.7V (min) and 1.95V (max).

The table voltage entries are relative to the typ/min/max of the corresponding reference voltage for each table.

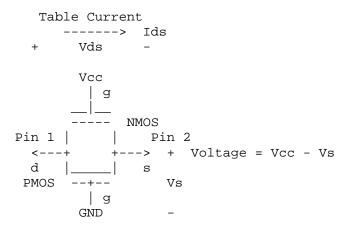
[ISSO PD] Relative to the [Pulldown Reference] voltage Voltage I(typ) I(min) I(max) -1.8V 10.Om 7.Om 13.Om • -0.5V 24.Om 18.Om 31.Om -0.2V 27.Om 20.Om 37.Om 34.Om 0.0V 25.Om 19.Om 0.2V 26.Om 18.Om 13.Om 0.5V 10.Om 7.Om 16.Om 0.7V 5.Om 3.Om 9.Om 0.7m 1.0V 1.Om 3.Om . . 1.8V 0.Om 0.Om 0.Om [ISSO PU] Relative to the [Pullup Reference] voltage) I(typ) I(min) I(max) Voltage -10.0m -9.0m -1.8V -14.Om • -0.6V -28.0m -19.0m -40.0m -0.4V -31.Om -22.Om -43.Om -0.2V -29.Om -21.Om -40.0m 0.0V -27.Om -19.Om -38.Om 0.2V -21.0m -14.0m -31.0m 0.4V -14.Om -9.Om -22.Om . 1.8V 0.Om 0.Om 0.Om Keywords: [Rgnd], [Rpower], [Rac], [Cac] Required: Yes, if they exist in the model Description: The data for these keywords define the resistance values of Rgnd and Rpower connected to GND and the POWER pins, respectively, and the resistance and capacitance values for an AC terminator. Usage Rules: For each of these keywords, the three columns hold the typical, minimum, and maximum resistance values. The three entries for R(typ), R(min), and R(max), or the three entries for C(typ), C(min), and C(max) must be placed on a single line and must be separated by at least one white space. All three columns are required under these keywords. However, data is only required in the typical column. If minimum and/or maximum values are not available, the reserved word "NA" must be used indicating the R(typ) or C(typ) value by default. Note that only one instance of any one of these keywords is permitted within any single [Model]. For example, [Rqnd] may not be used twice under the same [Model] description. It should be noted that [Rpower] is connected to 'Vcc' and Other Notes: [Rgnd] is connected to 'GND'. However, [GND Clamp Reference] voltages, if defined, apply to [Rgnd]. [POWER Clamp Reference] voltages, if defined, apply to [Rpower]. Either or both [Rgnd] and [Rpower] may be defined and may coexist with [GND Clamp] and [POWER Clamp] tables. If the terminator consists of a series R and C (often referred to as either an



======================================	
Keywords:	[On], [Off]
Required:	Yes, both [On] and [Off] for Series_switch Model_types only
Description:	The 'On' state electrical models are positioned under [On].
	The 'Off' state electrical models are positioned under [Off].
Usage Rules:	These keywords are only valid for Series_switch Model_types.
	Only keywords associated with Series_switch electrical models
	are permitted under [On] or [Off]. The Series electrical
	models describe the path for one state only and do not use
	the [On] and [Off] keywords.
	In Series_switch models, [On] or [Off] must be positioned
	before any of the [R Series], [L Series], Rl Series],
	[C Series], [Lc Series], [Rc Series], [Series Current],
	and [Series MOSFET] keywords. There is no provision for
	any of these keywords to be defined once, but to apply to
	both states.
[On]	
	keywords such as [R Series], [Series Current], [Series MOSFET]
[Off]	
Off stat	e keywords such as [R Series], [Series Current]
Keywords:	[R Series], [L Series], [Rl Series], [C Series], [Lc Series],
i	
	[Rc Series]
Required:	Yes, if they exist in the model
Required: Description:	Yes, if they exist in the model The data for these keywords allow the definition of Series or
Description:	Yes, if they exist in the model The data for these keywords allow the definition of Series or Series_switch R, L or C paths.
	Yes, if they exist in the model The data for these keywords allow the definition of Series or Series_switch R, L or C paths. For each of these keywords, the three columns hold the
Description:	Yes, if they exist in the model The data for these keywords allow the definition of Series or Series_switch R, L or C paths. For each of these keywords, the three columns hold the typical, minimum, and maximum resistance values. The three
Description:	Yes, if they exist in the model The data for these keywords allow the definition of Series or Series_switch R, L or C paths. For each of these keywords, the three columns hold the typical, minimum, and maximum resistance values. The three entries must be placed on a single line and must be separated
Description:	Yes, if they exist in the model The data for these keywords allow the definition of Series or Series_switch R, L or C paths. For each of these keywords, the three columns hold the typical, minimum, and maximum resistance values. The three entries must be placed on a single line and must be separated by at least one white space. All three columns are required
Description:	Yes, if they exist in the model The data for these keywords allow the definition of Series or Series_switch R, L or C paths. For each of these keywords, the three columns hold the typical, minimum, and maximum resistance values. The three entries must be placed on a single line and must be separated by at least one white space. All three columns are required under these keywords. However, data is only required in the
Description:	Yes, if they exist in the model The data for these keywords allow the definition of Series or Series_switch R, L or C paths. For each of these keywords, the three columns hold the typical, minimum, and maximum resistance values. The three entries must be placed on a single line and must be separated by at least one white space. All three columns are required
Description:	Yes, if they exist in the model The data for these keywords allow the definition of Series or Series_switch R, L or C paths. For each of these keywords, the three columns hold the typical, minimum, and maximum resistance values. The three entries must be placed on a single line and must be separated by at least one white space. All three columns are required under these keywords. However, data is only required in the typical column. If minimum and/or maximum values are not available, the reserved word "NA" must be used.
Description:	Yes, if they exist in the model The data for these keywords allow the definition of Series or Series_switch R, L or C paths. For each of these keywords, the three columns hold the typical, minimum, and maximum resistance values. The three entries must be placed on a single line and must be separated by at least one white space. All three columns are required under these keywords. However, data is only required in the typical column. If minimum and/or maximum values are not available, the reserved word "NA" must be used. Note that only one instance of any one of these keywords is
Description:	Yes, if they exist in the model The data for these keywords allow the definition of Series or Series_switch R, L or C paths. For each of these keywords, the three columns hold the typical, minimum, and maximum resistance values. The three entries must be placed on a single line and must be separated by at least one white space. All three columns are required under these keywords. However, data is only required in the typical column. If minimum and/or maximum values are not available, the reserved word "NA" must be used. Note that only one instance of any one of these keywords is permitted within any single [On] or [Off] keyword for [Model]s
Description:	Yes, if they exist in the model The data for these keywords allow the definition of Series or Series_switch R, L or C paths. For each of these keywords, the three columns hold the typical, minimum, and maximum resistance values. The three entries must be placed on a single line and must be separated by at least one white space. All three columns are required under these keywords. However, data is only required in the typical column. If minimum and/or maximum values are not available, the reserved word "NA" must be used. Note that only one instance of any one of these keywords is permitted within any single [On] or [Off] keyword for [Model]s of type Series_switch. For example, [L Series] may not be
Description:	Yes, if they exist in the model The data for these keywords allow the definition of Series or Series_switch R, L or C paths. For each of these keywords, the three columns hold the typical, minimum, and maximum resistance values. The three entries must be placed on a single line and must be separated by at least one white space. All three columns are required under these keywords. However, data is only required in the typical column. If minimum and/or maximum values are not available, the reserved word "NA" must be used. Note that only one instance of any one of these keywords is permitted within any single [On] or [Off] keyword for [Model]s of type Series_switch. For example, [L Series] may not be used twice under the same [Off] description. Similarly, only
Description:	Yes, if they exist in the model The data for these keywords allow the definition of Series or Series_switch R, L or C paths. For each of these keywords, the three columns hold the typical, minimum, and maximum resistance values. The three entries must be placed on a single line and must be separated by at least one white space. All three columns are required under these keywords. However, data is only required in the typical column. If minimum and/or maximum values are not available, the reserved word "NA" must be used. Note that only one instance of any one of these keywords is permitted within any single [On] or [Off] keyword for [Model]s of type Series_switch. For example, [L Series] may not be used twice under the same [Off] description. Similarly, only one instance of any one of these keyword is permitted within
Description:	Yes, if they exist in the model The data for these keywords allow the definition of Series or Series_switch R, L or C paths. For each of these keywords, the three columns hold the typical, minimum, and maximum resistance values. The three entries must be placed on a single line and must be separated by at least one white space. All three columns are required under these keywords. However, data is only required in the typical column. If minimum and/or maximum values are not available, the reserved word "NA" must be used. Note that only one instance of any one of these keywords is permitted within any single [On] or [Off] keyword for [Model]s of type Series_switch. For example, [L Series] may not be used twice under the same [Off] description. Similarly, only
Description:	Yes, if they exist in the model The data for these keywords allow the definition of Series or Series_switch R, L or C paths. For each of these keywords, the three columns hold the typical, minimum, and maximum resistance values. The three entries must be placed on a single line and must be separated by at least one white space. All three columns are required under these keywords. However, data is only required in the typical column. If minimum and/or maximum values are not available, the reserved word "NA" must be used. Note that only one instance of any one of these keywords is permitted within any single [On] or [Off] keyword for [Model]s of type Series_switch. For example, [L Series] may not be used twice under the same [Off] description. Similarly, only one instance of any one of these keyword is permitted within
Description:	Yes, if they exist in the model The data for these keywords allow the definition of Series or Series_switch R, L or C paths. For each of these keywords, the three columns hold the typical, minimum, and maximum resistance values. The three entries must be placed on a single line and must be separated by at least one white space. All three columns are required under these keywords. However, data is only required in the typical column. If minimum and/or maximum values are not available, the reserved word "NA" must be used. Note that only one instance of any one of these keywords is permitted within any single [On] or [Off] keyword for [Model]s of type Series_switch. For example, [L Series] may not be used twice under the same [Off] description. Similarly, only one instance of any one of these keyword is permitted within any single [Model] of type Series.
Description:	Yes, if they exist in the model The data for these keywords allow the definition of Series or Series_switch R, L or C paths. For each of these keywords, the three columns hold the typical, minimum, and maximum resistance values. The three entries must be placed on a single line and must be separated by at least one white space. All three columns are required under these keywords. However, data is only required in the typical column. If minimum and/or maximum values are not available, the reserved word "NA" must be used. Note that only one instance of any one of these keywords is permitted within any single [On] or [Off] keyword for [Model]s of type Series_switch. For example, [L Series] may not be used twice under the same [Off] description. Similarly, only one instance of any one of these keyword is permitted within any single [Model] of type Series. This series RLC model is defined to allow IBIS to model simple passive models and/or parasitics.
Description:	Yes, if they exist in the model The data for these keywords allow the definition of Series or Series_switch R, L or C paths. For each of these keywords, the three columns hold the typical, minimum, and maximum resistance values. The three entries must be placed on a single line and must be separated by at least one white space. All three columns are required under these keywords. However, data is only required in the typical column. If minimum and/or maximum values are not available, the reserved word "NA" must be used. Note that only one instance of any one of these keywords is permitted within any single [On] or [Off] keyword for [Model]s of type Series_switch. For example, [L Series] may not be used twice under the same [Off] description. Similarly, only one instance of any one of these keyword is permitted within any single [Model] of type Series. This series RLC model is defined to allow IBIS to model simple passive models and/or parasitics. These keywords are valid only for Series or Series_switch
Description:	Yes, if they exist in the model The data for these keywords allow the definition of Series or Series_switch R, L or C paths. For each of these keywords, the three columns hold the typical, minimum, and maximum resistance values. The three entries must be placed on a single line and must be separated by at least one white space. All three columns are required under these keywords. However, data is only required in the typical column. If minimum and/or maximum values are not available, the reserved word "NA" must be used. Note that only one instance of any one of these keywords is permitted within any single [On] or [Off] keyword for [Model]s of type Series_switch. For example, [L Series] may not be used twice under the same [Off] description. Similarly, only one instance of any one of these keyword is permitted within any single [Model] of type Series. This series RLC model is defined to allow IBIS to model simple passive models and/or parasitics.
Description:	Yes, if they exist in the model The data for these keywords allow the definition of Series or Series_switch R, L or C paths. For each of these keywords, the three columns hold the typical, minimum, and maximum resistance values. The three entries must be placed on a single line and must be separated by at least one white space. All three columns are required under these keywords. However, data is only required in the typical column. If minimum and/or maximum values are not available, the reserved word "NA" must be used. Note that only one instance of any one of these keywords is permitted within any single [On] or [Off] keyword for [Model]s of type Series_switch. For example, [L Series] may not be used twice under the same [Off] description. Similarly, only one instance of any one of these keyword is permitted within any single [Model] of type Series. This series RLC model is defined to allow IBIS to model simple passive models and/or parasitics. These keywords are valid only for Series or Series_switch

		Series /\/\/\		+	
		Series Rl Seri @@@@@@/\/\///		 Pin 2 +>	
	 + C Se	 @@@@@@@@@@ Lc Series ries	/\/\/\ Rc Series	 +	
	[Rl Series] shall be defined only if [L Series] exists. [Rl Series] is 0 ohms if it is not defined in the path.				
	[Rc Series] and [Lc Series] shall be defined only if [C Series] exists. [Rc Series] is 0 ohms if it is not defined in the path. [Lc Series] is 0 henries if it is not defined in the path.				
	C_comp values a	re ignored for s	eries model:	s.	
 variable [R Series]	R(typ) 80hm	R(min) 60hm	R(max) 12ohm		
variable [L Series] variable [Rl Series]	L(typ) 5nH R(typ) 40hm	L(min) NA R(min) NA	L(max) NA R(max) NA		
 variable [C Series]	C(typ) 50pF	C(min) NA		The other elements are 0 impedance	
=======================================			========		
-	[Series Current Yes, if they ex				
Description:	The data points under this keyword define the I-V tables for voltages measured at Pin 1 with respect to Pin 2. Currents are considered positive if they flow into Pin 1. Pins 1 and 2 are listed under the [Series Pin Mapping] keyword under columns [Series Pin Mapping] and pin_2, respectively. The first column contains the voltage value, and the remaining columns hold the typical, minimum, and maximum current values. The four entries, Voltage, I(typ), I(min), and I(max) must be placed on a single line and must be separated by at least one white space.				
	data is only re and/or maximum word "NA" must typical column, first and last	quired in the ty current values a be used. "NA" c	pical column re not avai an be used a ues MUST be n any I-V ta	lable, the reserved for currents in the specified for the able. Each I-V	
Other Notes:	supplier should a behavioral mo	otonicity requir realize that it del from non-mon valid only for	may not be otonic data	possible to derive .	

	Table Current
	+ Table Voltage - Pin 1 Pin 2 <+ +>
	C_comp values are ignored for [Series Current] models.
-5.0V -3900 -0.7V -80 -0.6V -22 -0.5V -2 -0.4V 0] typ) I(min) I(max) .0m -3800.0m -4000.0m .0m -75.0m -85.0m .0m -20.0m -25.0m .4m -2.0m -2.9m .0m 0.0m 0.0m .0m 0.0m 0.0m
Keyword:	[Series MOSFET] Yes, for series MOSFET switches The data points under this keyword define the I-V tables for voltages measured at Pin 2 for a given Vds setting. Currents are considered positive if they flow into Pin 1. Pins 1 and 2 are listed under the [Series Pin Mapping] keyword under [Series Pin Mapping] and pin_2 columns, respectively. Vds The first column contains the voltage value, and the three remaining columns hold the typical, minimum, and maximum current values. The four entries, Voltage, I(typ), I(min), and I(max) must be placed on a single line and must be separated by at least one white space.
	All four columns are required under this keyword. However, data is only required in the typical column. If minimum and/or maximum current values are not available, the reserved word "NA" must be used. "NA" can be used for currents in the typical column, but numeric values MUST be specified for the first and last voltage points on any I-V table. Each I-V table must have at least 2, but not more than 100 rows.
Other Notes: 	There is no monotonicity requirement. However the model supplier should realize that it may not be possible to derive a behavioral model from non-monotonic data.



Either of the FETs could be removed (or have zero current contribution). Thus this model covers all four conditions, off, single NMOS, single PMOS and parallel NMOS/PMOS.

Voltage = Table Voltage = Vtable = Vcc - Vs Ids = Table Current for a given Vcc and Vds

Internal Logic that is generally referenced to the power rail is used to set the NMOS MOSFET switch to its 'ON' state. Internal logic likewise referenced to ground is used to set the PMOS device to its 'ON' state if the PMOS device is present. Thus the [Voltage Range] settings provide the assumed gate voltages. If the [POWER Clamp Reference] exists, it overrides the [Voltage Range] value. The table entries are actually Vgs values of the NMOS device and Vcc - Vgs values of the PMOS device, if present. The polarity conventions are identical with those used for other tables that are referenced to power rails. Thus the voltage column can be viewed as a table defining the source voltages Vs according to the convention: Vtable = Vcc - Vs. This convention remains even without the NMOS device.

If the switch is used in an application such as interfacing between 3.3 V and 5.0 V logic, the Vcc may be biased at a voltage (such as 4.3 V) that is different from a power rail voltage (such as 5.0 V) used to create the model. Just readjust the [Voltage Range] entries (or [POWER Clamp Reference] entries).

One fundamental assumption in the MOSFET switch model is that it operates in a symmetrical manner. The tables and expressions are given assuming that Vd >= Vs. If Vd < Vs, then apply the same relationships under the assumption that the source and drain nodes are interchanged. A consequence of this assumption is that the Vds subparameter is constrained to values Vds > 0. It is assumed that with Vds = 0 the currents will be 0 mA. A further consequence of this assumption that would be embedded in the analysis process is that the voltage table is based on the side of the model with the lowest voltage (and that side is defined as the source). Thus the analysis must allow current to flow in both directions, as would occur due to reflections when the switch is connected in series with an unterminated transmission line.

The model data is used to create an On state relationship between the actual drain to source current, ids, and the actual drain to source voltage, vds:

I					
				ids	= f(vds).
		volta table	ge Vs and	can be exp	hip depends on the actual source ressed in terms of the corresponding with Vs (and expressed as a function
		order to be Ids, exist curre	approxima linearly : for the giving gate to	tion), the related to ven Vds su o source v ted as Ids	T] table is supplied (as a first functional relationship is assumed the table drain to source current, bparameter value and located at the oltage value Vtable. This table (Vtable, Vds). The functional
			ids	= Ids(Vtab	le, Vds) * vds/Vds.
		is pe depen keywo [Seri value	rmitted. I dent. Eac rd and Vds es MOSFET]	However, t h table mu subparame table mus The numbe	FET] table under a [Model] keyword he usage of this data is simulator st begin with the [Series MOSFET] ter. Each successive t have a different subparameter r of tables for any specific 00.
		C_com	p values a	re ignored	for [Series MOSFET] models.
-	An NMOS E	xample			
 [C)n]				
[5	Series MOS ls = 1.0 Voltage 5.0V 4.0V 3.0V	FET] 1(typ) 257.9m 203.0m 129.8m 31.2m 52.7p 0.0p	I(min) 153.3m 119.4m 74.7m 16.6m 46.7p 0.0p	I(max) 399.5m 317.3m 205.6m 51.0m 56.7p 0.0p	Defines the Ids current as a function of Vtable, for Vds = 1.0

A PMOS/NMOS Ex	ample
 [On]	
[Series MOSFET]	
Vds = 0.5	
Voltage I(t) 0.0 48.6ma NA NA	
0.1 47.7ma NA NA	
0.2 46.5ma NA NA	
0.3 46.1ma NA NA	
0.4 45.3ma NA NA 0.5 44.4ma NA NA	
0.6 42.9ma NA NA	
0.7 42.3ma NA NA	
0.8 41.2ma NA NA	
0.9 39.7ma NA NA 1.0 38.6ma NA NA	
1.1 38.1ma NA NA	
1.2 38.6ma NA NA	
1.3 40.7ma NA NA 1.4 45.0ma NA NA	
1.5 49.2ma NA NA	
1.6 52.3ma NA NA	
1.7 55.1ma NA NA	
1.8 57.7ma NA NA 1.9 58.8ma NA NA	
2.0 58.9ma NA NA	
2.1 59.2ma NA NA	
2.2 59.3ma NA NA	
2.3 59.4ma NA NA 2.4 59.8ma NA NA	
2.5 60.1ma NA NA	
2.6 61.8ma NA NA	
2.7 62.3ma NA NA	
2.8 63.4ma NA NA 2.9 64.4ma NA NA	
3.0 65.3ma NA NA	
3.1 66.0ma NA NA	
3.2 66.8ma NA NA 3.3 68.2ma NA NA	
=======================================	
-	[Ramp]
_	Yes, except for inputs, terminators, Series and Series_switch model types
	Defines the rise and fall times of a buffer. The ramp rate
	does not include packaging but does include the effects of the
	C_comp or C_comp_* parameters.
	dV/dt_r, dV/dt_f, R_load The rise and fall time is defined as the time it takes the
	output to go from 20% to 80% of its final value. The ramp
:	rate is defined as:
	dV 20% to 80% voltage swing
	=
	dt Time it takes to swing the above voltage
	The ramp rate must be specified as an explicit fraction and must not be reduced. The [Ramp] values can use "NA" for the
1	min and max values only. The R_load subparameter is optional
	if the default 50 ohm load is used. The R_load subparameter
	is required if a non-standard load is used.

| - - - - -_____ _____ [Ramp] variable min typ max 2.20/1.06n 1.92/1.28n 2.46/1.21n 2.21/1.54n 2.49/650p dV/dt_r dV/dt f 2.70/770p R load = 300 ohms Keywords: [Rising Waveform], [Falling Waveform] Required: No Description: Describes the shape of the rising and falling edge waveforms of a driver. Sub-Params: R_fixture, V_fixture, V_fixture_min, V_fixture_max, C_fixture, L_fixture, R_dut, L_dut, C_dut Usage Rules: Each [Rising Waveform] and [Falling Waveform] keyword introduces a table of voltage versus time points that describe the shape of an output waveform. These voltage versus time points are taken under the conditions specified by the R/L/C/V fixture and R/L/C dut subparameters. The table itself consists of one column of time points, then three columns of voltage points in the standard typ, min, and max format. The four entries must be placed on a single line and must be separated by at least one white space. All four columns are required. However, data is only required in the typical column. If minimum or maximum data is not available, use the reserved word "NA". The first value in the time column need not be '0'. Time values must increase as one parses down the table. The waveform table can contain a maximum of 1000 data rows. A maximum of 100 waveform tables are allowed per model. Note that for backward compatibility, the existing [Ramp] keyword is still required. The data in the waveform table is taken with the effects of the C_comp parameter included. A waveform table must include the entire waveform; i.e., the first entry (or entries) in a voltage column must be the DC voltage of the output before switching and the last entry (or entries) of the column must be the final DC value of the output after switching. Each table must contain at least two entries. Thus, numerical values are required for the first and last entries of any column containing numerical data. The data in all of the waveform tables should be time correlated. In other words, the edge data in each of the tables (rising and falling) should be entered with respect to a single point in time when the input stimulus is assumed to have initiated a logic transition. All waveform extractions should reference a common input stimulus time in order to provide a sufficiently accurate alignment of waveforms. The first line in each waveform table should be assumed to be the reference point in time corresponding to a logic transition. For example, assume that some internal rising edge logic transition starts at time = 0. Then a rising edge voltage-time table might be created starting at time zero. The first several table entries might be some "lead-in" time caused by some undefined internal buffer delay before the voltage actually starts transitioning. The falling edge stimulus (for the purpose of setting reference time for the voltage-time table) should also start at time = 0. And, the falling edge voltage-time table would be created starting at time zero with a possibly different amount of "lead-in" time caused by a possibly different but corresponding falling edge

internal buffer delay. Any actual device differences in internal buffer delay time between rising and falling edges should appear as differing lead-in times between the rising and the falling waveforms in the tables just as any differences in actual device rise and fall times appear as differing voltage-time entries in the tables.

A [Model] specification can contain more than one rising edge or falling edge waveform table. However, each new table must begin with the appropriate keyword and subparameter list as shown below. If more than one rising or falling edge waveform table is present, then the data in each of the respective tables must be time correlated. In other words, the rising (falling) edge data in each of the rising (falling) edge waveform tables must be entered with respect to a common reference point on the input stimulus waveform.

The 'fixture' subparameters specify the loading conditions under which the waveform is taken. The R_dut, C_dut, and L_dut subparameters are analogous to the package parameters R_pkg, C_pkg, and L_pkg and are used if the waveform includes the effects of pin inductance/capacitance. The diagram below shows the interconnection of these elements.

PACKAGE	TEST FIXTURE
 DUT L_dut R_dut die @@@@@@/\/\/\o 	L_fixture R_fixture @@@@o/\/\/\ V_fixture
C_dut === GND	=== C_fixture

NOTE: The use of L_dut, R_dut, and C_dut is strongly discouraged in developing waveform data from simulation models. Some simulators may ignore these parameters because they may introduce numerical time constant artifacts.

Only the R_fixture and V_fixture subparameters are required, the rest of the subparameters are optional. If a subparameter is not used, its value defaults to zero. The subparameters must appear in the text after the keyword and before the first row of the waveform table.

V_fixture defines the voltage for typ, min, and max supply conditions. However, when the fixture voltage is related to the power supply voltages, then the subparameters V_fixture_min and V_fixture_max can be used to further specify the fixture voltage for min and max supply voltages.

NOTE: Test fixtures with R_fixture and V_fixture, V_fixture_min, and V_fixture_max only are strongly encouraged because they provide the BEST set of data needed to produce the best model for simulation. C_fixture and L_fixture can be used to produce waveforms which describe the typical test case setups for reference.

NOTE: In most cases two [Rising Waveform] tables and two [Falling Waveform] tables will be necessary for accurate

```
modeling.
```

All tables assume that the die capacitance is included. Potential numerical problems associated with processing the data using the effective C_comp (or C_comp_* values as appropriate) for effective die capacitance may be handled differently among simulators. _____ [Rising Waveform] $R_fixture = 50$ $V_fixture = 0.0$ C_fixture = 50p These are shown, but are generally not recommended $L_fixture = 2n$ $C_dut = 7p$ R dut = 1mL dut = 1nTime V(typ) V(min) V(max) 15.2200mV 0.0000s 0.2000ns 25.2100mV 43.5700mV 2.3325mV -8.5090mV 23.4150mV 15.9375mV 0.4000ns 0.1484V 0.3944V 0.7799V 1.3400V 0.6000ns 0.2673V 0.7799V 1.2960V 1.6603V 1.9460V 0.8000ns 1.0000ns 0.6042V 1.9490V 2.4233V 0.9256V 1.2000ns 2.8130V 1.2050V 2.1285V 1.4000ns 1.3725V 3.0095V 1.6000ns 2.3415V 1.5560V 3.1265V 1.8000ns 2.5135V 1.7015V 3.1600V 2.0000ns 2.6460V 3.1695V 1.8085V . . . 10.0000ns 2.7780V 2.3600V 3.1670V [Falling Waveform] R fixture = 50 $V_fixture = 5.5$ $V_fixture_min = 4.5$ V fixture max = 5.5V(typ) Time V(min) V(max) 0.0000s 5.0000V 4.5000V 5.5000V 0.2000ns 4.7470V 4.4695V 4.8815V 0.4000ns 3.9030V 4.0955V 3.5355V 2.7313V 0.6000ns 3.4533V 1.7770V 0.8000ns 1.8150V 2.8570V 0.8629V 1.1697V 0.7539V 0.5905V 0.4923V 0.4639V 2.3270V 1.0000ns 0.5364V 1.2000ns 1.4000ns 1.6000ns 1.8000ns 1.8470V 0.4524V 1.5430V 0.4368V 1.2290V 0.4266V 0.9906V 0.4207V 2.0000ns 0.4489V 0.8349V 0.4169V . . . 10.0000ns 0.3950V 0.4935V 0.3841V _____ Keyword: [Composite Current] Required: No Description: Describes the shape of the rising and falling edge current waveforms from the power reference terminal of the buffer. The [Composite Current] keyword is positioned under the Usage Rules: last row of the [Rising Waveform] table (for rising waveform currents) or [Falling Waveform] table (for falling waveform currents). The keywords are followed by a table of current versus time rows (I-T) that describe the shape of a current waveform. These I-T tables inherit the test fixture load of

the [Rising Waveform] or [Falling Waveform] $R/L/C/V_fixture$ and $R/L/C_dut$ subparameters.

The [Composite Current] keyword is optional. It can be omitted, or it can be positioned under some or all of the rising and falling waveform tables.

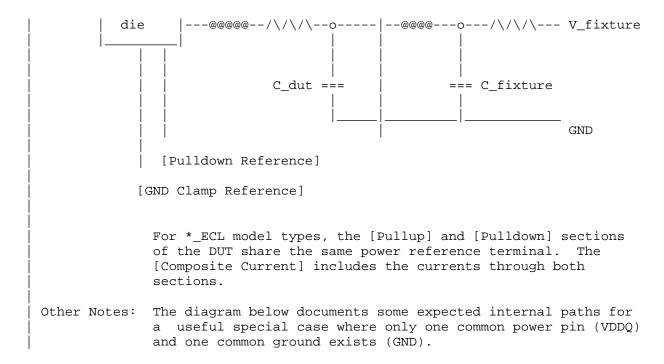
The table itself consists of one column of time points, then three columns of current points in the standard typ, min, and max format. The four entries must be placed on a single line and must be separated by at least one white space. All four columns are required. However, data is only required in the typical column. If minimum or maximum data is not available, use the reserved word "NA". The first value in the time column need not be '0'. Time values must increase as one parses down the table. The waveform table can contain a maximum of 1000 data points.

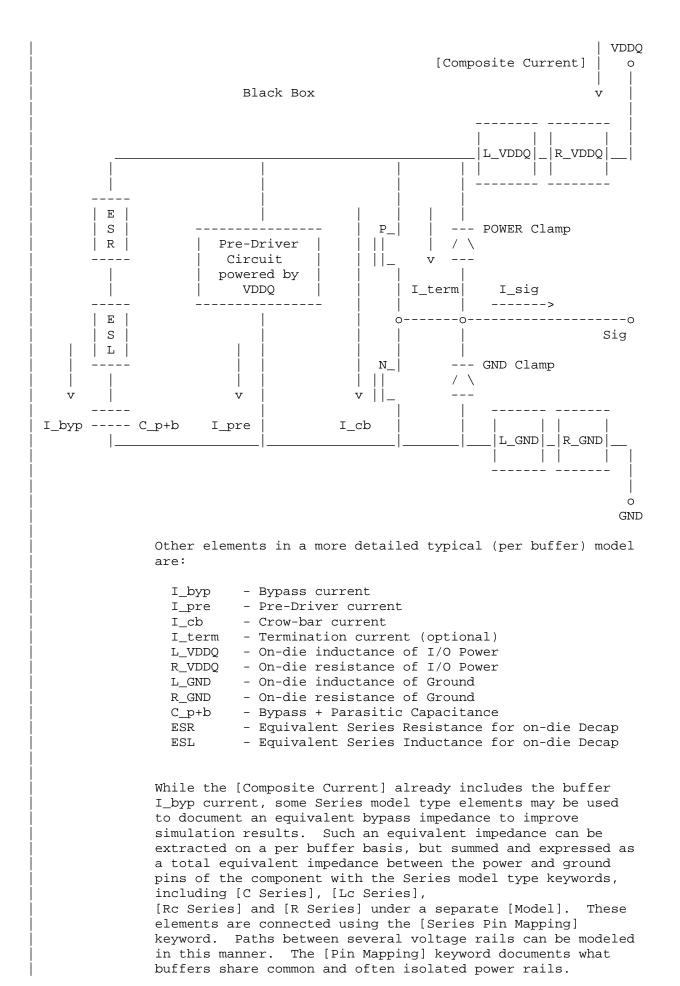
The I-T table data must be time-correlated with the V-T data above it. That is, the I-T data should be entered with respect to the same point in time that the V-T table above it references and for the given *_fixture load. See the [Rising Waveform] and [Falling Waveform] section for more information about the common input stimulus time. Note that additional "lead-in" time may need to be added to all V-T waveforms, as a portion of the I-T waveform data describes pre-driver current that may occur earlier in time than the V-T rising or falling edge transitions.

The diagram below illustrates a general configuration from which a [Rising Waveform] or [Falling Waveform] is extracted. The DUT die shows all of the available power and ground pin reference voltage terminals. For many buffers, only one power pin and one common ground pin terminal are used. The absolute GND is the reference for the V_fixture voltage and the package model equivalent network. It can also serve as a reference for C_comp, unless C_comp is optionally split into component attached to the other reference voltages.

The [Composite Current] I-T table includes all of the current through the [Pullup Reference] terminal. If the [POWER Clamp Reference] terminal is the same as the [Pullup Reference] terminal (according to the [Pin Mapping] keyword table), the [Composite Current] entries include the currents through both the [POWER Clamp] and [Pullup] sections of the DUT (for example, when an on-die terminator is connected to the power reference terminal). Note that the terminals are shown in terms of separately defined reference voltages, but still exist even if they are defined with default [Voltage Range] or 0 V settings.

[External Reference] - (used only	(for non-driver modes)
[POWER Clamp Reference]	
[Pullup Reference] - (the p	power reference terminal)
[Composite Current]	
PACKAGE	TEST FIXTURE
 DUT L_dut R_dut	 L_fixture R_fixture





The C_p+b value might include the detailed distribution of C_comp when C_comp* is attached to several rails. If the C_comp value and the C_p+b value are about the same magnitude, the [C Series] value should be adjusted to avoid double counting.

The power reference terminal (VDDQ) is usually the [Pullup Reference], or the default [Voltage Range] terminal. The [Pulldown Reference] terminal is usually at the GND connection.

The [Composite Current] can still be defined for model types without the [Pullup] keywords (such as Open_drain) because the [Pullup Reference] or [Voltage Range] are still required. Pre-driver and other internal paths still can exist.

In most cases six [Composite Current] tables are recommended for accurate modeling. The first four tables correspond to the recommended fixture conditions for [Rising Waveform] and [Falling Waveform] tables (normally 50 ohm loads to Vdd and GND). Two additional waveforms for no load conditions (such as with an R_fixure of 1.0 Megaohm) are useful. However, some EDA tools process only the first four waveforms. So the additional open load waveforms for I-T tables should be in [Rising Waveform] and [Falling Waveform] tables that are positioned after the other V-T tables to maintain the best output response simulation accuracy.

For Open_drain and Open_source technologies, two tables are often specified (one for the [Rising Waveform] and one for the [Falling Waveform]). The tables should be positioned in front of any other optional waveform tables because some EDA tools process just the first two tables. Also, the open load tables may not yield meaningful simulations unless internal on-die terminators exist.

When the [Model] is configured for differential operation with the [Diff Pin] keyword, the individual I-T currents for each [Model] are used as an approximation, and may not accurately conform to the measured currents under actual differential operation.

The [Composite Current] table can be derived from currents measured at the [Pulldown Reference] (GND) node, but adjusted for the current flowing through the output pin and at other terminals.

The [Pin Mapping] keyword is used to document how buffers with common voltage rails are connected. The effective impedances for each buffer between the [Pullup Reference] and [Pulldown Reference] are then combined to form the total effective impedance between the voltage rails.

The [Composite Current] keyword does not accurately document the effects of controlled switching buffers such as those with [Submodel] or [Driver Schedule] keywords. The currents associated with [Submodel] switching under specified test load conditions can occur at different times under other load conditions. The scheduled models under the [Driver Schedule] keyword can be attached to different voltage rails in an _____

```
[Rising Waveform]
R fixture = 50.0
V_fixture = 0.0
 . . .
                | Rising Waveform table
. . .
 . . .
[Composite Current]
Time
                           I(min) I(max)
                I(typ)
         4.243E-05 NA
0
                           NA
4.00E-11 4.244E-05 NA
                           NA
         4.242E-05
8.00E-11
                     NA
                            NA
                     NA
1.20E-10 4.265E-05
                           NA
1.60E-10 3.610E-05
                      NA
                           NA
2.00E-10 3.903E-03
                      NA
                           NA
. .
•••
. .
3.80E-09 2.012E-02 NA
3.84E-09 2.012E-02 NA
                           NA
                           NA
3.88E-09 2.012E-02
                      NA
                           NA
3.92E-09 2.012E-02
                           NA
                      NA
3.96E-09 2.012E-02
                      NA NA
4.00E-09 2.012E-02
                      NA
                            NA
[Falling Waveform]
R fixture = 50.0
V_fixture = 1.8
. . .
                | Falling Waveform table
. . .
| ...
[Composite Current]
 Time
                I(typ)
                         I(min) I(max)
0
         4.302E-05 NA
                           NA
4.00E-11 4.299E-05
                      NA
                            NA
8.00E-11
         4.304E-05
                      NA
                            NA
1.20E-10 4.287E-05
                      NA
                            NA
1.60E-10
        4.782E-05
                      NA
                            NA
2.00E-10 1.459E-04
                      NA
                            NA
. .
. .
. .
```

==========			=====	
etc.				
	H.ZHE 05	INA	INA	
4.00E-09	4.244E-05	NA	NA	
3.96E-09	4.842E-05	NA	NA	
3.92E-09	5.441E-05	NA	NA	
3.88E-09	5.490E-05	NA	NA	
3.84E-09	5.211E-05	NA	NA	
3.80E-09	4.933E-05	NA	NA	

Section 6a

ADD SUBMODEL DESCRIPTION

The [Add Submodel] keyword can be used under a top-level [Model] keyword to to add special-purpose functionality to the existing top-level model. This section describes the structure of the top-level model and the submodel.

TOP-LEVEL MODEL:

When special-purpose functional detail is needed, the top-level model can call one or more submodels. The [Add Submodel] keyword is positioned after the initial set of required and optional subparameters of the [Model] keyword and among the keywords under [Model].

The [Add Submodel] keyword lists of name of each submodel and the permitted mode (Driving, Non-Driving or All) under which each added submodel is used.

SUBMODEL:

A submodel is defined using the [Submodel] keyword. It contains a subset of keywords and subparameters used for the [Model] keyword along with other keywords and subparameters that are needed for the added functionality.

The [Submodel] and [Submodel Spec] keywords are defined first since they are used for all submodels.

The only required subparameter in [Submodel] is Submodel_type to define the list of submodel types. No subparameters under [Model] are permitted under the [Submodel] keyword.

The following set of keywords that are defined under the [Model] keyword are supported by the [Submodel] keyword:

[Pulldown]
[Pullup]
[GND Clamp]
[POWER Clamp]
[Ramp]
[Rising Waveform]
[Falling Waveform]

The [Voltage Range], [Pullup Reference], [Pulldown Reference], [GND Clamp Reference], and [POWER Clamp Reference] keywords are not permitted. The voltage settings are inherited from the top-level model.

These additional keywords are used only for the [Submodel] are documented in this section: [Submodel Spec] [GND Pulse Table] [POWER Pulse Table] The application of these keywords depends upon the Submodel_type entries listed below: Dynamic_clamp Bus_hold Fall_back Permitted keywords that are not defined for any of these submodel types are ignored. The rules for what set of keywords are required are found under the Dynamic Clamp, Bus Hold, and Fall Back headings of this section. Keyword: [Submodel] Required: No Description: Used to define a submodel, and its attributes. Sub-Params: Submodel_type Usage Rules: Each submodel must begin with the keyword [Submodel]. The submodel name must match the one that is listed under an [Add Submodel] keyword and must not contain more than 20 characters. A .ibs file must contain enough [Submodel] keywords to cover all of the model names specified under the [Add Submodel] keyword. Submodel_type subparameter is required and must be one of the following: Dynamic_clamp, Bus_hold, Fall_back The C comp subparameter is not permitted under the [Submodel] keyword. The total effective die capacitance including the submodel contributions are provided in the top-level model. Other Notes: The following list of keywords that are defined under the [Model] keyword can be used under [Submodel]: [Pulldown], [Pullup], [GND Clamp], [POWER Clamp], [Ramp], [Rising Waveform], and [Falling Waveform]. The following list of additional keywords can be used: [Submodel Spec], [GND Pulse Table], and [POWER Pulse Table]. _____ [Submodel] Dynamic_clamp1 Submodel_type Dynamic_clamp

======================================	
Keyword: Required:	[Submodel Spec] No
Description:	The [Submodel Spec] keyword defines four columns under which specification and information subparameters are defined for submodels.
Sub-Params: Usage Rules:	V_trigger_r, V_trigger_f, Off_delay The [Submodel Spec] is to be used only with submodels.
	The following subparameters are used: V_trigger_r Rising edge trigger voltage V_trigger_f Falling edge trigger voltage Off_delay Turn-off delay from V_trigger_r or V_trigger_f
	For each subparameter contained in the first column, the remaining three hold its typical, minimum and maximum values. The entries of typical, minimum and maximum be must be placed on a single line and must be separated by at least one white space. All four columns are required under the [Submodel Spec] keyword. However, data is required only in the typical column. If minimum and/or maximum values are not available, the reserved word "NA" must be used to indicate the typical value by default.
	The values in the minimum and maximum columns usually correspond to the values in the same columns for the inherited top-level voltage range or reference voltages in the top-level model. The V_trigger_r and V_trigger_f subparameters should hold values in the minimum and maximum columns that correspond to the voltage range or reference voltages of the top-level model. The Off_delay subparameter, however, is an exception to this rule because in some cases it may be completely or or partially independent from supply voltages and/or manufacturing process variations. Therefore the minimum and maximum entries for the Off_delay subparameter should be ordered simply by their magnitude.
	Unless noted, each [Submodel Spec] subparameter is independent of any other subparameter.
	V_trigger_r, V_trigger_f rules:
	The voltage trigger values for the rising and falling edges provide the starting time when an action is initiated.
	Off_delay rules:
	The functionality of the Off_delay subparameter is to provide an additional time related mechanism to turn off circuit elements.

Dynamic Clamp	Example:			
[Submodel Spec] Subparamete:	r typ	min	max	
 V_trigger_r V_trigger_f	3.6 1.4	2.9 1.2	4.3 1.6	Starts power pulse table Starts gnd pulse table
 Bus Hold Exam	ple:			
 [Submodel Spec] Subparamete:	r typ	min	max	
V_trigger_r	3.1	2.4	3.7	Starts low to high bus hold transition
V_trigger_f	1.8	1.6	2.0	Starts high to low bus hold transition
 Bus_hold appl off:	ication with pull	lup structure	e triggere	ed on and then clocked
[Submodel Spec]				
Subparamete: V_trigger_r	r typ 3.1	min 2.4	max 3.7	Tout to bigh twongition
v_trigger_r	3.1	2.4	3./	Low to high transition triggers the turn on process of the pullup
V_trigger_f	-10.0	-10.0	-10.0	Not used, so trigger voltages are set out of range
Off_delay	5n	4n	6n	Time from rising edge trigger at which the pullup turned off
Dynamic_clamp 	odel_type subpara , the submodel de	escribes the	dynamic c	nodel] keyword is set to clamp functionality.
	complete dynamic			ords are defined. An ded.
Keywords: Required:	[GND Pulse Table No	e], [POWER Pu	ulse Table	 >]
Description:	Used to specify and [POWER Clamp		-	ersus time of [GND Clamp] odels.
Usage Rules: 	: Each [GND Pulse Table] and [POWER Pulse Table] keyword introduces a table of voltage vs. time points that describe the shape of an offset voltage from the [GND Clamp Reference] voltage (or default ground) or the [POWER Clamp Reference] voltage (or default [Voltage Range] voltage). Note, these voltage values are inherited from the top-level model.			
The table itself consists of one column of time points, then three columns of voltage points in the standard typ, min, and max format. The four entries must be placed on a single line and must be separated by at least one white space. All four columns are required. However, data is only required in the typical column. If minimum or maximum data is not available, use the reserved word "NA". Time values must increase as one parses down the table. The waveform table can contain of				

maximum of 100 rows.

Each table must contain at least two entries. Thus, numerical values are required for the first and last entries of any column containing numerical data.

The voltage entries in both the [Gnd Pulse Table] and [POWER Pulse Table] tables are directly measured offsets. At each instance, the [Gnd Pulse Table] voltage is ADDED to the [GND Clamp] table voltages to provide the shifted table voltages. At each instance, the [POWER Pulse Table] voltage is SUBTRACTED (because of polarity conventions) from the [POWER Clamp] table voltages to provide the shifted table voltages.

Only one [GND Pulse Table] and one [POWER Pulse Table] are allowed per model.

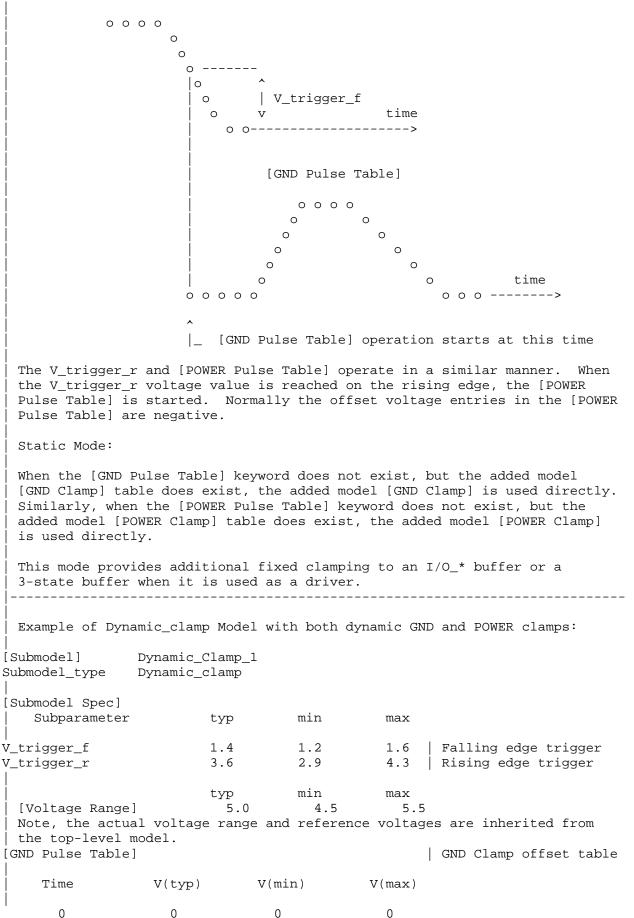
The [GND Pulse Table] and [POWER Pulse Table] interact with [Submodel Spec] subparameters V_trigger_f and V_trigger_r. Several modes of operation exist based on whether a pulse table and its corresponding trigger subparameter are given. These modes are classified as triggered and static.

Triggered Mode:

For triggered mode a pulse table must exist and include the entire waveform; i.e., the first entry (or entries) in a voltage column must be equal to the last entry.

Also, a corresponding [Submodel Spec] V_trigger_* subparameter must exist. The triggered interaction is described:

The V_trigger_f subparameter under [Submodel Spec] is used to detect when the falling edge waveform at the die passes the trigger voltage. At that time the [Gnd Pulse Table] operation starts. Similarly, the V_trigger_r subparameter is used to detect when the rising edge waveform at the die passes the trigger voltage. At that time [POWER Pulse Table] operation starts. The [GND Pulse Table] dependency is shown below:



1e-9	0	0	0
2e-9	0.9	0.8	1.0
10e-9	0.9	0.8	1.0
11e-9	0	0	0

[GND Clamp]

| Table to be offset

 Voltage 	I(typ)	I(min)	I(max)
$\begin{array}{c} -5.000 \\ -4.000 \\ -3.000 \\ -2.000 \\ -1.900 \\ -1.800 \\ -1.700 \\ -1.600 \\ -1.500 \\ -1.500 \\ -1.400 \\ -1.300 \\ -1.200 \\ -1.100 \\ -1.000 \\ -0.900 \\ -0.800 \\ -0.700 \\ -0.600 \\ -0.500 \end{array}$	-3.300e+01 -2.300e+01 -1.300e+01 -3.000e+00 -2.100e+00 -1.300e+00 -6.800e-01 -2.800e-01 -1.200e-01 -7.500e-02 -5.750e-02 -4.600e-02 -3.550e-02 -1.850e-02 -1.200e-03 -3.000e-03 -9.450e-04	-3.000e+01 -2.200e+01 -1.200e+01 -2.300e+00 -1.500e+00 -8.600e-01 -4.000e-01 -1.800e-01 -9.800e-02 -7.100e-02 -5.700e-02 -3.700e-02 -2.850e-02 -2.850e-02 -2.100e-02 -1.400e-02 -8.800e-03 -4.650e-03 -1.950e-03	-3.500e+01 -2.400e+01 -1.400e+01 -3.700e+00 -2.800e+00 -1.900e+00 -1.100e+00 -5.100e-01 -1.800e-01 -8.300e-02 -5.900e-02 -4.550e-02 -2.500e-02 -1.650e-02 -9.750e-03 -4.700e-03 -1.600e-03 -3.650e-04
-0.400	-5.700e-05	-2.700e-04	-5.550e-06
-0.300	-1.200e-06	-1.200e-05	-5.500e-08
-0.200	-3.000e-08	-5.000e-07	0.000e+00
-0.100	0.000e+00	0.000e+00	0.000e+00
0.000	0.000e+00	0.000e+00	0.000e+00
5.000	0.000e+00	0.000e+00	0.000e+00

[POWER Pulse Table]

| POWER Clamp offset table

 Tin	ne V(typ) V(1	min) V(max)
۱ ()	C	0	0
1e-9	9	C	0	0
2e-9	9 -0.9	9 -1.	0 -0.	8
10e-9	9 -0.9	9 -1.	0 -0.	8
11e-9	9	C	0	0

[POWER Clamp]

Voltage	I(typ)	I(min)	I(max)
<pre>Voltage -5.000 -4.000 -3.000 -2.000 -1.900 -1.800 -1.700 -1.600 -1.500 -1.400 -1.300 -1.200 -1.100 -1.000 -0.900 -0.800 -0.700 -0.600 -0.500 -0.400 -0.300</pre>	I(typ) 1.150e+01 7.800e+00 4.350e+00 1.100e+00 8.000e-01 5.300e-01 2.900e-01 1.200e-01 3.650e-02 1.200e-03 4.200e-03 1.900e-03 1.150e-03 5.500e-04 1.200e-04 5.400e-05 1.350e-05 8.650e-07 6.250e-08	I(min) 1.100e+01 7.500e+00 4.100e+00 8.750e-01 6.050e-01 3.700e-01 1.800e-01 6.850e-02 2.400e-02 1.100e-02 6.650e-03 4.750e-03 3.500e-03 2.450e-03 1.600e-03 9.150e-04 4.400e-04 1.550e-04 5.400e-05 7.450e-06 7.550e-07	I(max) 1.150e+01 8.150e+00 4.700e+00 1.300e+00 7.250e-01 4.500e-01 2.200e-01 6.900e-02 1.600e-02 1.600e-03 3.650e-03 2.350e-03 1.400e-03 7.100e-04 2.600e-04 5.600e-05 1.200e-05 1.300e-06 4.950e-08 0.000e+00
-0.200 -0.100 0.000	0.000e+00 0.000e+00 0.000e+00	8.400e-08 0.000e-08 0.000e+00	0.000e+00 0.000e+00 0.000e+00

Bus Hold:

When the Submodel_type subparameter under the [Submodel] keyword is set to Bus_hold, the added model describes the bus hold functionality. However, while described in terms of bus hold functionality, active terminators can also be modeled.

Existing keywords and subparameters are used to describe bus hold models. The [Pullup] and [Pulldown] tables both are used to define an internal buffer that is triggered to switch to its opposite state. This switching transition is specified by a [Ramp] keyword or by the [Rising Waveform] and [Falling Waveform] keywords. The usage rules for these keywords are the same as under the [Model] keyword. In particular, at least either the [Pullup] or [Pulldown] keyword is required. Also, the [Ramp] keyword is required, even if the [Rising Waveform] and [Falling Waveform] tables exist. However, the voltage ranges and reference voltages are inherited from the top-level model.

For bus hold submodels, the [Submodel Spec] keyword, V_trigger_r, and V_trigger_f are required. The Off_delay subparameter is optional, and can only be used if the submodel consists of a pullup or a pulldown structure only, and not both. Devices which have both pullup and pulldown structures controlled in this fashion can be modeled using two submodels, one for each half of the circuit.

The transition is triggered by action at the die using the [Submodel Spec] V_trigger_r and V_trigger_f subparameters as described next. In all subsequent discussions, "low" means the pulldown structure is on or active, and the pullup structure is off or inactive if either or both exist. The opposite settings are referred to as "high".

If the starting voltage is below V_trigger_f, then the bus hold model is set to the low state causing additional pulldown current. If the starting voltage is above V_trigger_r, the bus hold model is set to the high state for additional pullup current.

Under some unusual cases, the above conditions can be both met or not met at all. To resolve this, the EDA tool should compute the starting voltage with the bus hold model set to low. If the starting voltage is equal to or less than the average of V_trigger_r and V_trigger_f, keep the bus hold model in the low state. Otherwise, set the bus hold model to the high state.

When the input passes through V_trigger_f during a high-to-low transition at the die, the bus hold output switches to the low state. Similarly, when the input passes though V_trigger_r during a low-to-high transition at the die, the bus hold output switches to the high state.

If the bus hold submodel has a pullup structure only, V_trigger_r provides the time when its pullup is turned on and V_trigger_f or Off_delay provides the time when it is turned off, whichever occurs first. Similarly, if the submodel has a pulldown structure only, V_trigger_f provides the time when its pulldown is turned on and V_trigger_r or Off_delay provides the time when it is turned off, whichever occurs first. The required V_trigger_r and V_trigger_f voltage entries can be set to values outside of the input signal range if the pullup or pulldown structures are to be held on until the Off_delay turns them off.

The starting mode for each of the submodels which include the Off_delay subparameter of the [Submodel Spec] keyword is the off state. Also, while two submodels provide the desired operation, either of the submodels may exist without the other to simulate turning on and off only a pullup or a pulldown current.

The following tables summarizes the bus hold initial and switching transitions:

BUS HOLD WITHOUT OFF_DELAY: Initialization: Initial Vdie Value Initial Bus Hold Submodel State _____ <= V_trigger_r & < V_trigger_f low => V_trigger_f & > V_trigger_r hiqh <= (V_trigger_f + V_trigger_r)/2 low | Recommendations if neither > (V_trigger_f + V_trigger_r)/2 high | or both conditions above are satisfied Transitions: Prior Bus Hold Vdie transition Bus Hold Submodel State through Transition V_trigger_r/f _____ -----V_trigger_r low-to-high V_trigger_f no change V_trigger_r no change V_trigger_f high-to-low low low high high BUS HOLD WITH OFF_DELAY (REQUIRES EITHER [PULLUP] or [PULLDOWN] ONLY): Initialization: [Pullup] or Initial Bus Hold [Pulldown] Table Submodel State (Off Mode) -----[Pullup] low [Pulldown] high Transitions: Prior Bus HoldVdie transitionBus HoldOff_delaySubmodel StatethroughTransitionTransition Transition Transition V_trigger_r/f _____ -----_____ low 'ow V_trigger_rlow-to-highhigh-to-lowV_trigger_fno changeno changeV_trigger_rno changeno changeV_trigger_fhigh-to-lowlow-to-high high high Note, if Vdie passes again through the V_trigger_r/f thresholds before the Off_delay time is reached, the bus hold state follows the change documented in the first table, overriding the Off_delay transition. No additional keywords are needed for this functionality.

Complete Bus Hold Model Example: [Submodel] Bus_hold_1 Submodel_type Bus_hold [Submodel Spec] Subparameter typ min max 1.31.21.4Falling edge trigger3.12.64.6Rising edge trigger V_trigger_f V_trigger_r typ min max [Voltage Range] 5.0 4.5 5.5 Note, the actual voltage range and reference voltages are inherited from the top-level model. [Pulldown]

 I
 -5V
 -100uA
 -80uA
 -120uA

 -1V
 -30uA
 -25uA
 -40uA

 0V
 0
 0
 0

 1V
 30uA
 25uA
 40uA

 3V
 50uA
 45uA
 50uA

 5V
 100uA
 80uA
 120uA

 10v
 120uA
 90uA
 150uA

 [Pullup]

 -5V
 100uA
 80uA
 120uA

 -1V
 30uA
 25uA
 40uA

 0V
 0
 0
 0

 1V
 -30uA
 -25uA
 -40uA

 3V
 -50uA
 -45uA
 -50uA

 5V
 -100uA
 -80uA
 -120uA

 10v
 -120uA
 -90uA
 -150uA

 _____ [Ramp] typminmax2.0/0.50n2.0/0.75n2.0/0.35n2.0/0.50n2.0/0.75n2.0/0.35n dV/dt_r dV/dt_f $R_load = 500$ | ______

Complete Pulldown Timed Latch Example: [Submodel] Timed_pulldown_latch Submodel_type Bus_hold [Submodel Spec] Subparameter typ min max V_trigger_r 3.1 2.6 4.6 | Rising edge trigger Values could be set out | of range to disable the | trigger 1.3 1.2 1.4 | Falling edge trigger V_trigger_f Off_delay 3n 2n 5n | Delay to turn off the | pulldown table Note that if the input signal goes above the V_trigger_r value, the pulldown structure will turn off even if the timer didn't expire yet. typ min max 5.0 4.5 5.5 [Voltage Range] Note, the actual voltage range and reference voltages are inherited from the top-level model. [Pulldown] -100uA -80uA -120uA -30uA -25uA -40uA -5V -1V 0V 0 0 0 30uA 25uA 40uA 45uA 50uA 1V 50uA 3V 100uA 80uA 120u 120uA 90uA 150uA 120uA 5V 10v [Pullup] table is omitted to signal Open_drain functionality. _____ [Ramp] typminmax2.0/0.50n2.0/0.75n2.0/0.35n2.0/0.50n2.0/0.75n2.0/0.35n min dV/dt r dV/dt_f R load = 500 Fall Back: When the Submodel_type subparameter under the [Submodel] keyword is set to Fall back, the added model describes the fall back functionality. This submodel can be used to model drivers that reduce their strengths and increase their output impedances during their transitions. The fall back submodel is specified in a restrictive manner consistent with its intended use with a driver model operating only in Driving mode. In a Non-Driving mode, no action is specified. For example, a fall back submodel added to and Input or Terminator model would be inactive. Existing keywords and subparameters are used to describe fall back models.

However, only one [Pullup] or [Pulldown] table, but not both, is allowed.

The switching transition is specified by a [Ramp] keyword or by the [Rising Waveform] and [Falling Waveform] keywords. The [Ramp] keyword is required, even if the [Rising Waveform] and [Falling Waveform] tables exist. However, the voltage ranges and reference voltages are inherited from the top-level model.

For fall back submodels, the [Submodel Spec] keyword, V_trigger_r, and V_trigger_f are required. Unlike the bus hold model, the Off_delay subparameter is not permitted. Devices which have both pullup and pulldown structures can be modeled using two submodels, one for the rising cycle and one for the falling cycle.

In all following discussion, "low" means the pulldown structure is on or active, and the pullup structure is off or inactive. The opposite settings are referred to as "high".

The transition is triggered by action at the die using the [Submodel Spec] V_trigger_r and V_trigger_f subparameters. The initialization and transitions are set as follows:

INITIAL STATE:

[Pullup] or [Pulldown]	Initial Fall Back
Table	Submodel State (Off Mode)
[Pullup] [Pulldown]	 low high

DRIVER RISING CYCLE:

Prior	Vdie	Rising Edge	Vdie > V_trigger_r
State		Transition	Transition
low	<= V_trigger_r	low-to-high	high-to-low
	> V_trigger_r	stays low	stays low
high	<= V_trigger_r	stays high	high-to-low
	> V_trigger_r	stays high	stays high

DRIVER FALLING CYCLE:

Prior	Vdie	Falling Edge	Vdie < V_trigger_f
State		Transition	Transition
	=> V_trigger_f	high-to-low	low-to-high
high	< V_trigger_f	stays high	stays high
low	=> V_trigger_f	stays low	low-to-high
	< V_trigger_f	stays low	stays low

One application is to configure the submodel with only a pullup structure. At the beginning of the rising edge cycle, the pullup is turned on to the high state. When the die voltage passes V_trigger_r, the pullup structure is turned off. Because only the pullup structure is used, the off state is low corresponding to a high-Z state. During the falling transition, the pullup remains in the high-Z state if the V_trigger_f is set out of range to avoid setting the submodel to the high state. So a temporary boost in drive occurs only during the first part of the rising cycle. A similar submodel consisting of only a pulldown structure could be constructed to provide added drive strength only at the beginning of the falling cycle. The complete IBIS model would have both submodels to give added drive strength for both the start of the rising and the start of the falling cycles. No additional keywords are needed for this functionality. _____ Complete Dynamic Output Model Example Using Two Submodels: [Submodel] Dynamic_Output_r Submodel_type Fall_back [Submodel Spec] Subparameter typ min max -10.0 -10.0 -10.0 | Falling edge trigger V_trigger_f set out of range to disable trigger 3.1 2.6 4.6 Rising edge trigger V_trigger_r
 typ
 min
 max

 [Voltage Range]
 5.0
 4.5
 5.5
 max | Note, the actual voltage range and reference voltages are inherited from the top-level model. [Pullup] 100mA 80mA 120mA 0 0 0 -5V 0V -200mA -160mA -240mA 10v [Pulldown] table is omitted to signify Open_source functionality. _____ [Ramp] typminmax1.5/0.50n1.43/0.75n1.58/0.35n1.5/0.50n1.43/0.75n1.58/0.35n dV/dt_r dV/dt_f $R_load = 50$

[Submodel] Dynamic_Output_f Submodel_type Fall_back [Submodel Spec] Subparameter typ min max 10.0 10.0 10.0 | Rising edge trigger V_trigger_r set out of range to | disable trigger 1.3 1.2 1.4 | Falling edge trigger V_trigger_f typminmax[Voltage Range]5.04.55.5 | Note, the actual voltage range and reference voltages are inherited from the top-level model. [Pulldown] -5V -100mA -80mA -120mA 0V 0 0 0 10v 200mA 160mA 240mA [[Pullup] table is omitted to signify Open_drain functionality. _____ [Ramp] typminmax1.5/0.50n1.43/0.75n1.58/0.35n1.5/0.50n1.43/0.75n1.58/0.35n dV/dt_r dV/dt_f $R_load = 50$ _____

Section 6b

MULTI-LINGUAL MODEL EXTENSIONS

INTRODUCTION:

The SPICE, VHDL-AMS and Verilog-AMS languages are supported by IBIS. This chapter describes how models written in these languages can be referenced and used by IBIS files.

The language extensions use the following keywords within the IBIS framework:

[External Circuit] [End External Circuit]	_	References enhanced descriptions of structures on the die, including digital and/or analog, active and/or passive circuits
[External Model] [End External Model]	-	Same as [External Circuit], except limited to the connection format and usage of the [Model] keyword, with one additional feature added: support for true differential buffers
[Node Declarations] [End Node Declarations]		Lists on-die connection points related to the [Circuit Call] keyword
[Circuit Call] [End Circuit Call]	-	Instantiates [External Circuit]s and connects them to each other and/or die pads

The placement of these keywords within the hierarchy of IBIS is shown in the following diagram:

```
-- [Component]
 | ...
 |-- [Node Declarations]
    _____
     |-- [End Node Declarations]
 | ...
 | ...
 |-- [Circuit Call]
    _____
      |-- [End Circuit Call]
 . . .
 . . .
-- [Model]
 | ...
 |-- [External Model]
    _____
     -- [End External Model]
 . . .
-- [External Circuit]
   _____
    -- [End External Circuit]
| ...
```

Figure 1: Partial keyword hierarchy

LANGUAGES SUPPORTED:

IBIS files can reference other files which are written using the SPICE, VHDL-AMS, or Verilog-AMS languages. In this document, these languages are defined as follows:

"SPICE" refers to SPICE 3, Version 3F5 developed by the University of California at Berkeley, California. Many vendor-specific EDA tools are compatible with most or all of this version.

"VHDL-AMS" refers to "IEEE Standard VHDL Analog and Mixed-Signal Extensions", approved March 18, 1999 by the IEEE-SA Standards Board and designated IEEE Std. 1076.1-1999, or later.

"Verilog-AMS" refers to the Analog and Mixed-Signal Extensions to Verilog-HDL as documented in the Verilog-AMS Language Reference, Version 2.0, or later. This document is maintained by Accellera (formerly Open Verilog International), an independent organization. Verilog-AMS is a superset that includes Verilog-A and the Verilog Hardware Description Language IEEE 1364-2001, or later.

"VHDL-A(MS)" refers to the analog subset of VHDL-AMS described above.

"Verilog-A(MS)" refers to the analog subset of Verilog-AMS described above.

In addition the "IEEE Standard Multivalue Logic System for VHDL Model Interoperability (Std_logic_1164)", designated IEEE Std. 1164-1993, or later is required to promote common digital data types for IBIS files referencing VHDL-AMS. Also, the Accellera Verilog-AMS Language Reference Manual Version 2.2, or later is required to promote common digital data types for IBIS files referencing Verilog-AMS.

Note that, for the purposes of this section, keywords, subparameters and other data used without reference to the external languages just described are referred to collectively as "native" IBIS.

OVERVIEW:

The four keyword pairs discussed in this chapter can be separated into two groups based on their functionalities. The [External Model], [End External Model], [External Circuit] and [End External Circuit] keywords are used as pointers to the models described by one of the external languages. The [Node Declarations], [End Node Declarations], [Circuit Call], and [End Circuit Call] keywords are used to describe how [External Circuit]s are connected to each other and/or to the die pads.

The [External Model] and [External Circuit] keywords are very similar in that they both support the same external languages, and they can both be used to describe passive and/or active circuitry. The key difference between the two keywords is that [External Model] can only be placed under the [Model] keyword, while [External Circuit] can only be placed outside the [Model] keyword. This is illustrated in Figure 1 above.

The intent behind [External Model] is to provide an upgrade path from native IBIS [Model]s to the external languages (one exception to this is the support for true differential buffers). Thus, the [External Model] keyword can be used to replace the usual I-V and V-T tables, C_comp, C_comp_pullup, C_comp_pulldown, C_comp_power_clamp, C_comp_gnd_clamp subparameters, [Ramp], [Driver Schedule], [Submodel] keywords, etc. of a [Model] by any modeling

technique that the external languages allow. For [External Model]s, the connectivity, test load and specification parameters (such as Vinh and Vinl) are preserved from the [Model] keyword and the simulator is expected to carry out the same type of connections and measurements as is usually done with the [Model] keyword. The only difference is that the model itself is described by an external language.

In the case of the [External Circuit], however, one can model a circuit having any number of ports (see definitions below). For example, the ports may include impedance or buffer strength selection controls in addition to the usual signal and supply connections. The connectivity of an [External Circuit] is defined by the [Node Declarations] and [Circuit Call] keywords. Currently, the test loads and measurement parameters for an [External Circuit] can only be defined inside the model description itself. The results of measurements can be reported to the user or tool via other means.

The [Circuit Call] keyword acts similarly to subcircuit calls in SPICE, instantiating the various [External Circuit]s and connecting them together. Please note that models described by the [External Model] keyword are connected according to the rules and assumptions of the [Model] keyword. [Circuit Call] is not necessary for these cases and must not be used.

DEFINITIONS:

For the purposes of this document, several general terms are defined below.

- circuit any arbitrary collection of active or passive electrical elements treated as a unit
 - node any electrical connection point; also called die node (may be digital or analog; may be a connection internal to a circuit or between circuits)
 - pad a special case of a node. A pad connects a buffer or other circuitry to a package; also called die pad.
 - port access point in an [External Model] or
 [External Circuit] definition for digital or
 analog signals

pseudo-differential	circuits -	combination of two single-ended circuits
		which drive and/or receive complementary
		signals, but where no internal current
		relationship exists between them

true differential circuits - circuits where a current relationship exists between two output or inputs which drive or receive complementary signals

GENERAL ASSUMPTIONS:

Ports under [Model]s:

The use of ports under native IBIS must be understood before the multilingual extensions can be correctly applied. The [Model] keyword assumes, but does not explicitly require naming ports on circuits. These ports are automatically connected by IBIS-compliant tools without action by the user. For example, the [Voltage Reference] keyword implies the existence of power supply rails which are connected to the power supply ports of the circuit described by the [Model] keyword.

For multi-lingual modeling, ports must be explicitly named in the [External Model] or [External Circuit]; the ports are no longer assumed by EDA tools. To preserve compatibility with the assumptions of [Model], a list of pre-defined port names has been created where the ports are reserved with fixed functionality. These reserved ports are defined in the table below.

Port Name	Description
========	
1 D_drive	Digital input to a model unit
2 D_enable	Digital enable for a model unit
3 D_receive	Digital receive port of a model unit, based on data on
	A_signal (and/or A_signal_pos and A_signal_neg)
4 A_puref	Voltage reference port for pullup structure
5 A_pcref	Voltage reference port for power clamp structure
6 A_pdref	Voltage reference port for pulldown structure
7 A_gcref	Voltage reference port for ground clamp structure
8 A_signal	I/O signal port for a model unit
9 A_extref	External reference voltage port
10 D_switch	Digital input for control of a series switch model
11 A_gnd	Global reference voltage port
12 A_pos	Non-inverting port for series or series switch models
13 A_neg	Inverting port for series or series switch models
14 A_signal_pos	Non-inverting port of a differential model
15 A_signal_neg	Inverting port of a differential model

The first letter of the port name designates it as either digital ("D") or analog ("A"). Reserved ports 1 through 13 listed above are assumed or implied under the native IBIS [Model] keyword. Again, for multi-lingual models, these ports must be explicitly assigned by the user in the model if their functions are to be used. A_gnd is a universal reference node, similar to SPICE ideal node "0." Ports 14 and 15 are only available under [External Model] for support of true differential buffers. Under the [Model] description, power and ground reference ports are created and connected by IBIS-compliant tools as defined by the [Power Clamp Reference], [GND Clamp Reference], [Pullup Reference], [Pulldown Reference] and/or [Voltage Range] keywords. The A_signal port is connected to the die pad, to drive or receive an analog signal.

Ports under [External Model]s:

The [External Model] keyword may only appear under the [Model] keyword and it may only use the same ports as assumed with the native IBIS [Model] keyword. However, [External Model] requires that reserved ports be explicitly declared in the referenced language(s); tools will continue to assume the connections to these ports.

For [External Model], reserved analog ports are usually assumed to be die pads. These ports would be connected to the component pins through [Package Model]s or [Pin] parasitics. Digital ports under [External Model] would connect to other internal digital circuitry.

Drawings of two standard [Model] structures -- an I/O buffer and a Series Switch -- are shown below, with their associated port names.

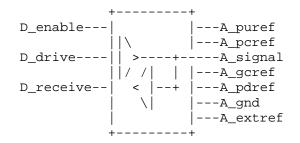


Figure 2: Port names for I/O buffer

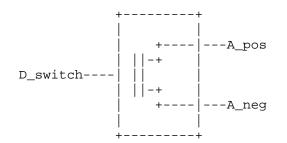


Figure 3: Port names for series switch

Ports under [External Circuit]s:

The [External Circuit] keyword allows the user to define any number of ports and port functions on a circuit. The [Circuit Call] keyword instantiates [External Circuit]s and connects their ports to specific die nodes (this can include pads). In this way, the ports of an [External Circuit] declaration become specific component die nodes. Note that, if reserved digital port names are used with an [External Circuit], those ports will be connected automatically as defined in the port list above (under [External Circuit], reserved analog port names do not retain particular meanings).

The diagram below illustrates the use of [External Circuit]. Buffer A is an instance of [External Circuit] "X". Similarly, Buffer B is an instance of

[External Circuit] "Z". These instances are created through [Circuit Call]s. [External Circuit] "Y" defines an on-die interconnect circuit. Nodes "a" through "e" and nodes "f" through "j" are specific instances of the ports defined for [External Circuit]s "X" and "Z". These ports become the internal nodes of the die and must be explicitly declared with the [Node Declarations] keyword. The "On-die Interconnect" [Circuit Call] creates an instance of the [External Circuit] "Y" and connects the instance with the appropriate power, signal, and ground die pads. The "A" and "B" [Circuit Call]s connect the individual ports of each buffer instance to the "On-die Interconnect" [Circuit Call].

Note that the "Analog Buffer Control" signal is connected directly to the pad for pin 3. This connection is also made through an entry under the [Circuit Call] keyword.

-----+ Buffers and interconnect instantiated and internal nodes connected through [Circuit Call] | Die Pads (map to pins through [External Circuit] X [External Circuit] Y | package) | A |--a--|vcca1 vcc|---* | 10 Vcc ||∖ |--b--|vcca2 | | ||\ |--b--|vcca2 || >---+---c--|int_ioa io1|---*| 1 I/O pad A ||//| | |--d--|vssa1 | | | < |--+ |--e--|vssa2 gnd |---*| 11 GND +---+ Interconnect [External Circuit] Z +----+ B |--f--|vccb1 ||\ |--g--|vccb2 || >---+| 2 I/O pad B ||/ /| | |--i--|vssb1 | < |--+ |--j--|vssb2 \setminus +---+ +----+ Analog Buffer Control +----* 3 Control Resistor or Voltage ______

Figure 4: Example showing [External Circuit] ports

The [Model], [External Model] and [External Circuit] keywords (with [Circuit Call]s and [Node Declarations] as appropriate) may be combined together in the same IBIS file or even within the same [Component] description. Port types and states:

The intent of native IBIS is to model the circuit block between the region where analog signals are of interest, and the digital logic domain internal to the component. For the purposes of this discussion, the IBIS circuit block is called a "model unit" in the drawings and document text below.

The multi-lingual modeling extensions maintain and expand this approach, assuming that both digital signals and/or analog signals can move to and from the model unit. All VHDL-AMS and Verilog-AMS models, therefore must have digital ports and analog ports. In certain cases, digital ports may not be required, as in the case of interconnects; see [External Circuit] below. Routines to convert signals from one format to the other are the responsibility of the model author.

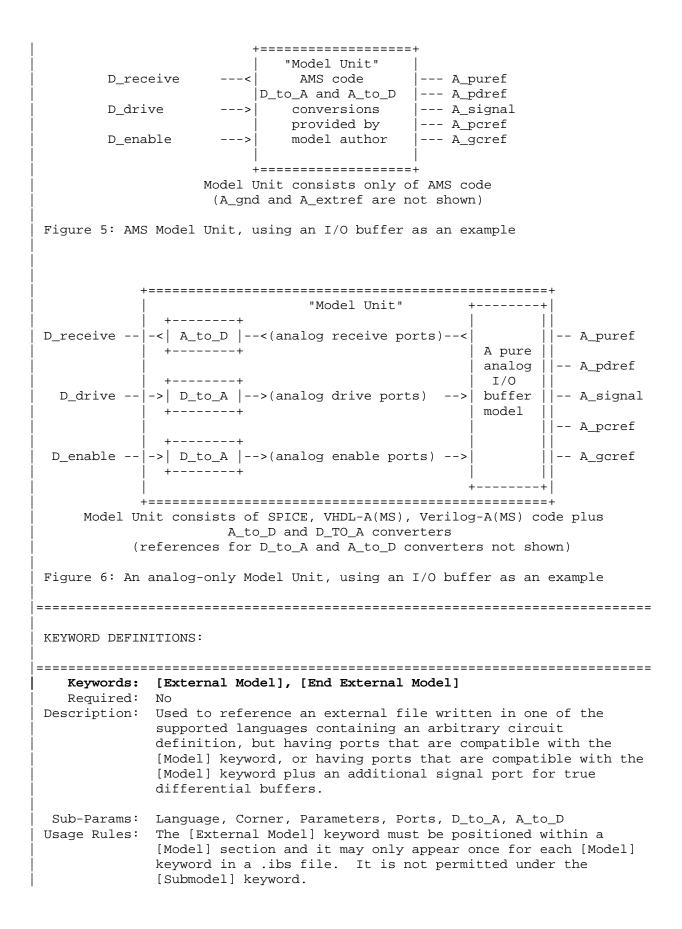
Digital ports under AMS languages must follow certain constraints on type and state. In VHDL-AMS models, analog ports must have type "electrical". Digital ports must have type "std_logic" as defined in IEEE Standard Multivalue Logic System for VHDL Model Interoperability (Std_logic_1164), or later. In Verilog-AMS models, analog ports must be of discipline "electrical" or a subdiscipline thereof. Digital ports must be of discipline "logic" as defined in the Accellera Verilog-AMS Language Reference Manual Version 2.2, or later and be constrained to states as defined in IEEE Std. 1164-1993, or later.

The digital ports delivering signals to the AMS model, D_drive, D_enable, and D_switch, must be limited to the '1' or '0' states for VHDL-AMS, or, equivalently, to the 1 or 0 states for Verilog-AMS. The D_receive digital port may only have the '1', '0', or 'X' states in VHDL-AMS, or, equivalently, the 1, 0, or X states in Verilog-AMS. All digital ports other than the foregoing predefined ports may use any of the logic states allowed by IEEE Std. 1164-1993, or later.

SPICE, VHDL-A(MS), Verilog-A(MS) versus VHDL-AMS and VERILOG-AMS

SPICE, VHDL-A(MS), Verilog-A(MS) cannot process digital signals. All SPICE, VHDL-A(MS), Verilog-A(MS) input and output signals must be in analog format. Consequently, IBIS multi-lingual models using SPICE, VHDL-A(MS) or Verilog-A(MS) require analog-to-digital (A_to_D) and/or digital-to-analog (D_to_A) converters to be provided by the EDA tool. The converter subparameters are declared by the user, as part of the [External Model] or [External Circuit] syntax, with user-defined names for the ports which connect the converters to the analog ports of the SPICE, VHDL-A(MS), or Verilog-A(MS) model. The details behind these declarations are explained in the keyword definitions below.

To summarize, Verilog-AMS and VHDL-AMS contain all the capability needed to ensure that a model unit consists of only digital ports and/or analog ports. SPICE, VHDL-A(MS) and Verilog-A(MS), however, need extra data conversion, provided by the EDA tool, to ensure that any digital signals can be correctly processed.



[Circuit Call] may not be used to connect an [External Model].

A native IBIS [Model]'s data may be incomplete if the [Model] correctly references an [External Model]. Any native IBIS keywords that are used in such a case must contain syntactically correct data and subparameters according to native IBIS rules. In all cases, [Model]s which reference [External Model]s must include the following keywords and subparameters:

Model_type Vinh, Vinl (as appropriate to Model_type) [Voltage Range] and/or [Pullup Reference], [Pulldown Reference], [POWER Clamp Reference], [GND Clamp Reference], [External Reference] [Ramp]

In models without the [External Model] keyword, data for [Ramp] should be measured using a load that conforms to the recommendations in Section 9: Notes on Data Derivation Method. However, when used within the scope of [External Model], the [Ramp] keyword is intended strictly to provide EDA tools with a quick first-order estimate of driver switching characteristics. When using [External Model], therefore, data for [Ramp] may be measured using a different load, if it results in data that better represent the driver's behavior in standard operation. Also in this case, the R_load subparameter is optional, regardless of its value, and will be ignored by EDA simulators. For example, the 20% to 80% voltage and time intervals for a differential buffer may be measured using the typical differential operating load appropriate to that buffer's technology. Note that voltage and time intervals must always be recorded explicitly rather than as a reduced fraction, in accordance with [Ramp] usage rules.

The following keywords and subparameters may be omitted, regardless of Model_type, from a [Model] using [External Model]:

C_comp, C_comp_pullup, C_comp_pulldown, C_comp_power_clamp, C_comp_gnd_clamp [Pulldown], [Pullup], [POWER Clamp], [GND Clamp]

Subparameter Definitions:

Language:

Accepts "SPICE", "VHDL-AMS", "Verilog-AMS", "VHDL-A(MS)" or "Verilog-A(MS)" as arguments. The Language subparameter is required and must appear only once. Corner:

Three entries follow the Corner subparameter on each line:

corner_name file_name circuit_name

The corner_name entry is "Typ", "Min", or "Max". The file_name entry points to the referenced file in the same directory as the .ibs file.

Up to three Corner lines are permitted. A "Typ" line is required. If "Min" and/or "Max" data is missing, the tool may use "Typ" data in its place. However, the tool should notify the user of this action.

The circuit_name entry provides the name of the circuit to be simulated within the referenced file. For SPICE files, this is normally a ".subckt" name. For VHDL-AMS files, this is normally an "entity(architecture)" name pair. For Verilog-AMS files, this is normally a "module" name.

No character limits, case-sensitivity limits or extension conventions are required or enforced for file_name and circuit_name entries. However, the total number of characters in each Corner line must comply with the rules in Section 3. Furthermore, lower-case file_name entries are recommended to avoid possible conflicts with file naming conventions under different operating systems. Case differences between otherwise identical file_name entries or circuit_name entries should be avoided. External languages may not support case-sensitive distinctions.

Parameters:

Lists names of parameters that can be passed into an external model file. Each Parameters assignment must match a name or keyword in the external file or language. The list of Parameters may span several lines by using the word Parameters at the start of each line. The Parameters subparameter is optional, and the external model must operate with default settings without any Parameters assignments.

Parameter passing is not supported in SPICE. VHDL-AMS and VHDL-A(MS) parameters are supported using "generic" names, and Verilog-AMS and Verilog-A(MS) parameters are supported using "parameter" names.

Ports:

Ports are interfaces to the [External Model] which are available to the user and tool at the IBIS level. They are used to connect the [External Model] to die pads. The Ports parameter is used to identify the ports of the [External Model] to the simulation tool. The port assignment is by position and the port names do not have to match exactly the names inside the external file. The list of port names may span several lines if the word Ports is used at the start of each line.

Model units under [External Model] may only use reserved

ports. The reserved, pre-defined port names are listed in the General Assumptions heading above. As noted earlier, digital and analog reserved port functions will be assumed by the tool and connections made accordingly. All the ports appropriate to the particular Model_type subparameter entry must be explicitly listed (see below). Note that the user may connect SPICE, Verilog-A(MS) and VHDL-A(MS) models to A_to_D and D_to_A converters using custom names for analog ports within the model unit, so long as the digital ports of the converters use the digital reserved port names.

The rules for pad connections with [External Model] are identical to those for [Model]. The [Pin Mapping] keyword may be used with [External Model]s but is not required. If used, the [External Model] specific voltage supply ports -- A_puref, A_pdref, A_gcref, A_pcref, and A_extref -- are connected as defined under the [Pin Mapping] keyword. In all cases, the voltage levels connected on the reserved supply ports are defined by the [Power Clamp Reference], [GND Clamp Reference], [Pullup Reference], [Pulldown Reference], and/or [Voltage Range] keywords, as in the case of [Model].

Digital-to-Analog/Analog-to-Digital Conversions:

These subparameters define all digital-to-analog and analog-to-digital converters needed to properly connect digital signals with the analog ports of referenced external SPICE, Verilog-A(MS) or VHDL-A(MS) models. These subparameters must be used when [External Model] references a file written in the SPICE, Verilog-A(MS) or VHDL-A(MS) languages. They are not permitted with Verilog-AMS or VHDL-AMS external files.

D_to_A:

As assumed in [Model], some interface ports of [External Model] circuits expect digital input signals. As SPICE, Verilog-A(MS) or VHDL-A(MS) models understand only analog signals, some conversion from digital to analog format is required. For example, input logical states such as '0' or '1,' implied in [Model], must be converted to actual input voltage stimuli, such as a voltage ramp, for SPICE simulation.

The D_to_A subparameter provides information for converting a digital stimulus, such as '0' or '1', into an analog voltage ramp (a digital 'X' input is ignored by D_to_A converters). Each digital port which carries data for conversion to analog format must have its own D_to_A line.

The D_to_A subparameter is followed by eight arguments:

d_port port1 port2 vlow vhigh trise tfall corner_name

The d_port entry holds the name of the digital port. This entry is used for the reserved port names D_drive, D_enable, and D_switch. The port1 and port2 entries hold the SPICE, Verilog-A(MS) or VHDL-A(MS) analog input port names across which voltages are specified. These entries are used for the user-defined port names, together with another port name, used as a reference. Normally port1 accepts an input signal and port2 is the reference for port1. However, for an opposite polarity stimulus, port1 could be connected to a reference port and port2 could serve as the input.

The vlow and vhigh entries accept analog voltage values which must correspond to the digital off and on states, where the vhigh value must be greater than the vlow value. For example, a 3.3 V ground-referenced buffer would list vlow as 0 V and vhigh as 3.3 V. The trise and tfall entries are times, must be positive and define input ramp rise and fall times between 0 and 100 percent.

The corner_name entry holds the name of the external model corner being referenced, as listed under the Corner subparameter.

At least one D_to_A line must be present, corresponding to the "Typ" corner model, for each digital line to be converted. Additional D_to_A lines for other corners may be omitted. In this case, the typical corner D_to_A entries will apply to all model corners and the "Typ" corner_name entry may be omitted.

A_to_D:

The A_to_D subparameter is used to generate a digital state ('0', '1', or 'X') based on analog voltages generated by the SPICE, Verilog-A(MS) or VHDL-A(MS) model or analog voltages present at the pad/pin. This allows an analog signal from the external SPICE, Verilog-A(MS) or VHDL-A(MS) circuit or pad/pin to be read as a digital signal by the simulation tool.

The A_to_D subparameter is followed by six arguments:

d_port port1 port2 vlow vhigh corner_name

The d_port entry lists the reserved port name D_receive. As with D_to_A, the port1 entry would normally contain the reserved name A_signal (see below) or a user-defined port name, while port2 may list any other analog reserved port name, used as a reference. The voltage measurements are taken in this example from the port1 entry with respect to the port2 entry. These ports must also be named by the Ports subparameter.

The vlow and vhigh entries list the low and high analog threshold voltage values. The reported digital state on D_receive will be '0' if the measured voltage is lower than the vlow value, '1' if above the vhigh value, and 'X' otherwise.

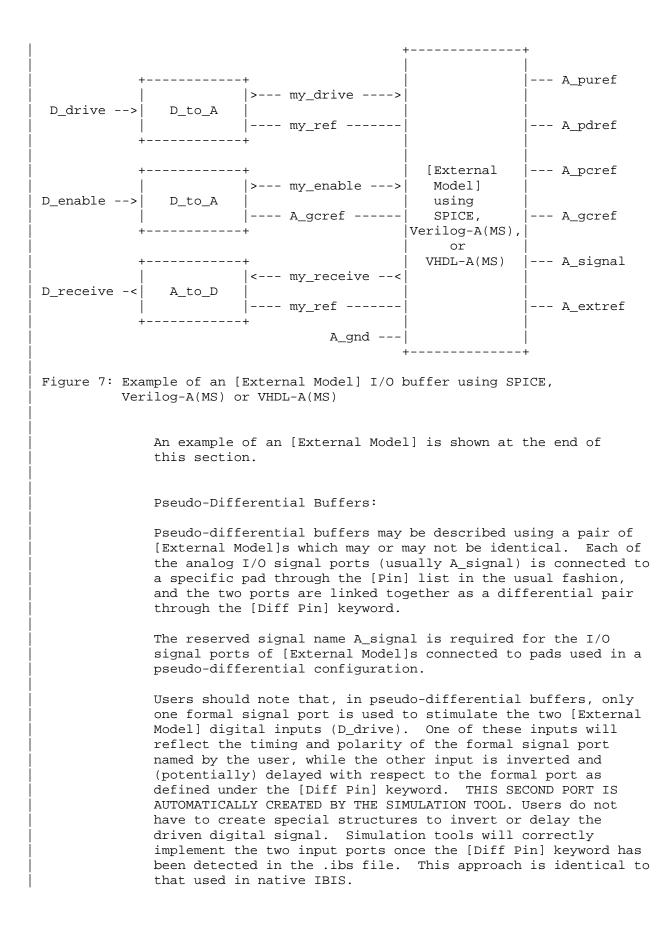
The corner_name entry holds the name of the external model corner being referenced, as listed under the Corner subparameter.

At least one A_to_D line must be supplied corresponding to the "Typ" corner model. Other A_to_D lines for other corners may be omitted. In this case, the typical corner A_to_D entries will apply to all model corners.

IMPORTANT: measurements for receivers in IBIS are normally assumed to be conducted at the die pads/pins. In such cases, the electrical input model data comprises a "load" which affects the waveform seen at the pads. However, for models measure the analog input response at the die pads or inside the circuit (this does not preclude tools from reporting digital D_receive and/or analog port responses in addition to at-pad A_signal response). If at-pad measurements are desired, the A_signal port would be named in the A_to_D line under port1. The A_to_D converter then effectively acts "in parallel" with the load of the circuit. If internal measurements are desired (e.g., if the user wishes to view the signal after processing by the receiver), the user-defined signal port would be named in the A_to_D line under port1. The A_to_D converter is effectively "in series" with the receiver model. The vhigh and vlow parameters should be adjusted as appropriate to the measurement point of interest.

Note that, while the port assignments and SPICE, Verilog-A(MS) or VHDL-A(MS) model must be provided by the user, the D_to_A and A_to_D converters will be provided automatically by the tool (the converter parameters must still be declared by the user). There is no need for the user to develop external SPICE, Verilog-A(MS) or VHDL-A(MS) code specifically for these functions.

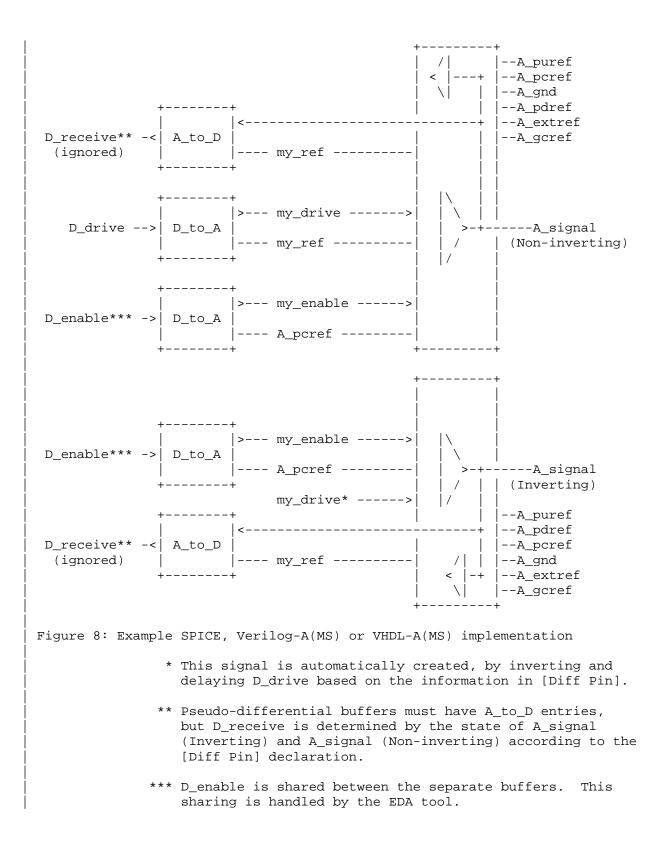
A conceptual diagram of the port connections of a SPICE, Verilog-A(MS) or VHDL-A(MS) [External Model] is shown below. The example illustrates an I/O buffer. Note that the drawing implies that the D_receive state changes in response to the analog signal my_receive, not A_signal (see above):

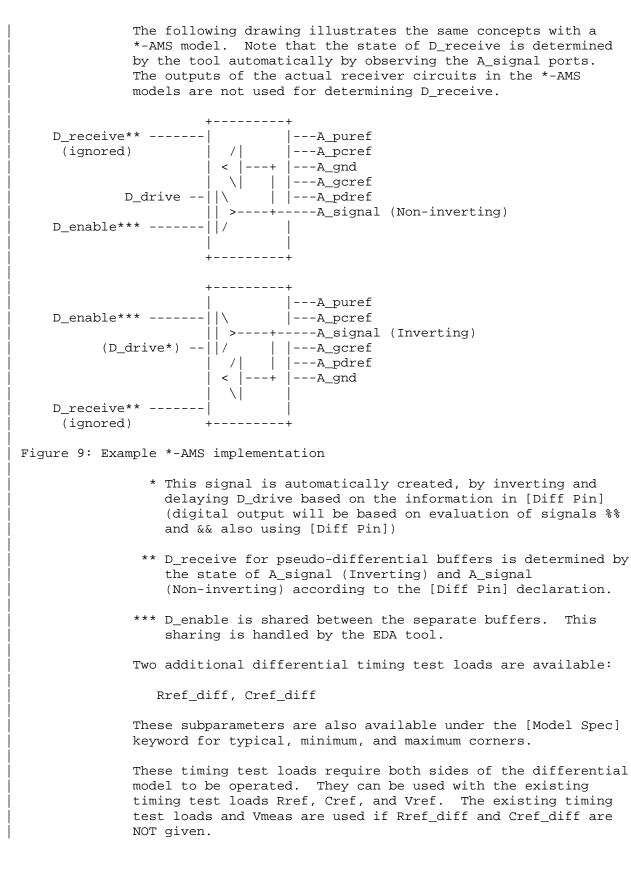


The D_to_A adapters used for SPICE, Verilog-A(MS) or VHDL-A(MS) files can be set up to control ports on pseudo-differential buffers. If SPICE, Verilog-A(MS) or VHDL-A(MS) is used as an external language, the [Diff Pin] vdiff subparameter overrides the contents of vlow and vhigh under A_to_D.

IMPORTANT: For pseudo-differential buffers under [External Model], the analog input response may only be measured at the die pads. The [Diff Pin] parameter is required, and controls both the polarity and the differential thresholds used to determine the D_receive port response (the D_receive port will follow the state of the non-inverting pin/pad as referenced to the inverting pin/pad). For SPICE, Verilog-A(MS) or VHDL-A(MS) models, the A_to_D line must name the A_signal port under either port1 or port2, as with a single-ended buffer. The A_to_D converter then effectively acts "in parallel" with the load of the buffer circuit. The vhigh and vlow parameters will be overriden by the [Diff Pin] vdiff declarations.

The port relationships are shown in the examples below.





True Differential Models:

True differential buffers may be described using [External Model]. In a true differential [External Model], the differential I/O ports which connect to die pads use the reserved names A_signal_pos and A_signal_neg, as shown in the diagram below.

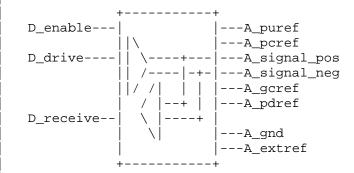
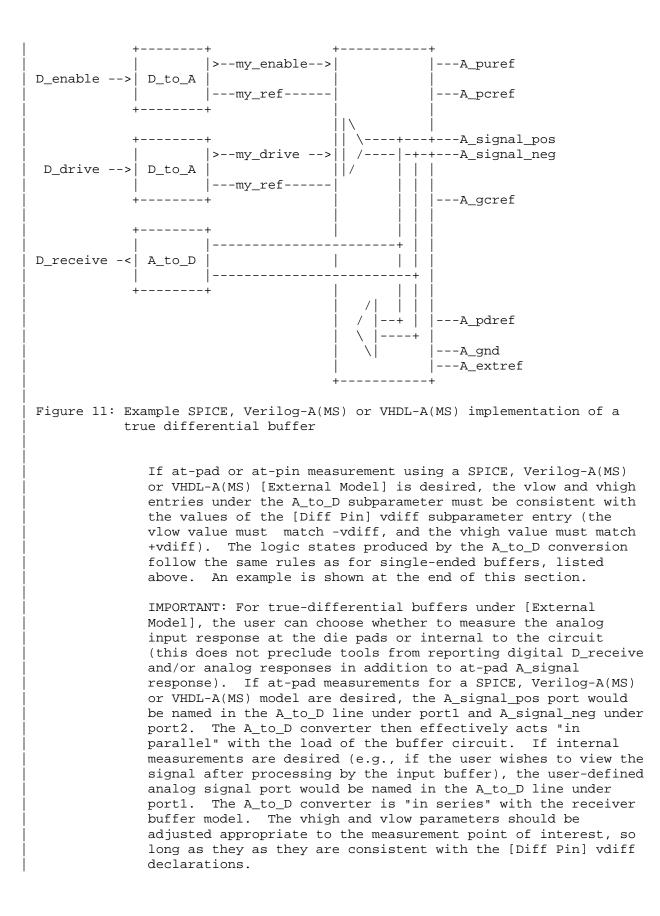


Figure 10: Port names for true differential I/O buffer

IMPORTANT: All true differential models under [External Model]
assume single-ended digital port connections (D_drive,
D_enable, D_receive).

The [Diff Pin] keyword is still required within the same [Component] definition when [External Model] describes a true differential buffer. The [Model] names or [Model Selector] names referenced by the pair of pins listed in an entry of the [Diff Pin] MUST be the same.

The D_to_A or A_to_D adapters used for SPICE, Verilog-A(MS) or VHDL-A(MS) files may be set up to control or respond to true differential ports. An example is shown below.



Note that the thresholds refer to the state of the non-inverting signal, using the inverting signal as a reference. Therefore, the output signal is considered high when, for example, the non-inverting input is +200 mV above the inverting input. Similarly, the output signal is considered low when the same non-inverting input is -200 mV "above" the inverting input.

EDA tools will report the state of the D_receive port for true differential *-AMS [External Model]s according to the AMS code written by the model author; the use of [Diff Pin] does not affect the reporting of D_receive in this case. EDA tools are free to additionally report the state of the I/O pads according to the [Diff Pin] vdiff subparameter.

For SPICE, Verilog-A(MS) or VHDL-A(MS) and *-AMS true differential [External Model]s, the EDA tool must not override or change the model author's connection of the D_receive port.

Four additional Model_type arguments are available under the [Model] keyword. One of these must be used when an [External Model] describes a true differential model:

I/O_diff, Output_diff, 3-state_diff, Input_diff

Two additional differential timing test loads are available:

Rref_diff, Cref_diff

These subparameters are also available under the [Model Spec] keyword for the typical, minimum, and maximum corner cases.

These timing test loads require that both the inverting and non-inverting ports of the differential model refer to valid buffer model data (not terminations, supply rails, etc.). The differential test loads may also be combined with the single-ended timing test loads Rref, Cref, and Vref. Note that the single-ended timing test loads plus Vmeas are used if Rref_diff and Cref_diff are NOT supplied.

Series and Series Switch Models:

Native IBIS did not define the transition characteristics of digital switch controls. Switches were assumed to either be on or off during a simulation and I-V characteristics could be defined for either or both states. The [External Model] format allows users to control the state of a switch through the D_switch port. As with other digital ports, the use of SPICE, Verilog-A(MS) or VHDL-A(MS) in an [External Model] requires the user to declare D_to_A ports, to convert the D_switch signal to an analog input to the SPICE, Verilog-A(MS) or VHDL-A(MS) in determined by the EDA tool used).

	<pre>Series and Series_switch devices both are described under the [External Model] keyword using the reserved port names A_pos and A_neg. Note that the [Series Pin Mapping] keyword must be present and correctly used elsewhere in the file, in order to properly set the logic state of the switch. The A_pos port is defined in the first entry of the [Series Pin Mapping] keyword, and the A_neg port is defined in the pin2 entry. For series switches, the [Series Switch Groups] keyword is required.</pre> Ports required for various Model_types: As [External Model] makes use of the [Model] keyword's Model_type subparameter, not all digital and analog reserved ports may be needed for all Model_types. The table below defines which reserved port names are required for various Model_types.							
 Model_type D_drive D_enable D_receive A_signal D_switch A_pos A_neg								
I/O* 3-state* Output*, Oper Input		X X	x x	X X X X				
Terminator Series Series_switch	1			X	Х	X X	X X	
Model_type D_drive D_enable D_receive A_signal_pos A_signal_neg								
I/O_diff 3-state_diff Output_diff Input_diff		X X	x x	X X X X		X X X X		
Example [External Model] using SPICE:								
<pre>[Model] ExBuffe Model_type I/O Vinh = 2.0 Vinl = 0.8</pre>	PrSPICE							
Other model subparameters are optional								
 [Voltage Range]			nax 3.6					
 [Ramp] dV/dt_r dV/dt_f	1.57/0.36n 1.57/0.35n	1.44/0 1.46/0		1.73/0.28n 1.68/0.28n				

```
[External Model]
Language SPICE
Corner corner_name file_name
                                  circuit_name (.subckt name)
                    buffer_typ.spi buffer_io_typ
Corner Typ
                    buffer_min.spi buffer_io_min
Corner
       Min
                    buffer_max.spi buffer_io_max
      Max
Corner
 Parameters - Not supported in SPICE
| Ports List of port names (in same order as in SPICE)
Ports A_signal my_drive my_enable my_receive my_ref
Ports A_puref A_pdref A_pcref A_gcref A_extref
| D_to_A d_port port1 port2 vlow vhigh trise tfall corner_name
D_to_A D_drive my_drive my_ref 0.0 3.3 0.5n 0.3n Typ
D_to_A D_enable my_enable A_gcref 0.0 3.3 0.5n 0.3n
                                                          Typ
A to D d port port1
                         port2
                                      vlow vhigh corner name
A_to_D D_receive my_receive my_ref 0.8 2.0
                                                   Typ
 Note: A_signal might also be used instead of a user-defined interface port
 for measurements taken at the die pads
[End External Model]
_____
Example [External Model] using VHDL-AMS:
 _____
[Model] ExBufferVHDL
Model_type I/O
Vinh = 2.0
Vinl = 0.8
 Other model subparameters are optional
                       min
                 typ
                              max
[Voltage Range]
                 3.3
                       3.0
                               3.6
[Ramp]
              1.57/0.36n 1.44/0.57n 1.73/0.28n
dV/dt_r
              1.57/0.35n 1.46/0.44n
                                      1.68/0.28n
dV/dt_f
[External Model]
Language VHDL-AMS
Corner corner_name file_name circuit_name entity(architecture)
                    buffer_typ.vhd buffer(buffer_io_typ)
buffer_min.vhd buffer(buffer_io_min)
Corner Typ
Corner
         Min
                    buffer_max.vhd buffer(buffer_io_max)
Corner
         Max
Parameters List of parameters
Parameters delay rate
Parameters preemphasis
```

```
Ports List of port names (in same order as in VHDL-AMS)
Ports A_signal A_puref A_pdref A_pcref A_gcref
Ports D_drive D_enable D_receive
[End External Model]
_____
Example [External Model] using Verilog-AMS:
 _____
[Model] ExBufferVerilog
Model_type I/O
Vinh = 2.0
Vinl = 0.8
 Other model subparameters are optional
                    min max
               typ
[Voltage Range] 3.3
                    3.0 3.6
[Ramp]
          1.57/0.36n 1.44/0.57n 1.73/0.28n
dV/dt_r
           1.57/0.35n 1.46/0.44n 1.68/0.28n
dV/dt_f
[External Model]
Language Verilog-AMS
Corner corner_name file_name circuit_name (module)
Corner Typ buffer_typ.v buffer_io_typ
Corner Min
                 buffer_min.v buffer_io_min
Corner Max
                 buffer_max.v buffer_io_max
| Parameters List of parameters
Parameters delay rate
Parameters preemphasis
Ports List of port names (in same order as in Verilog-AMS)
Ports A_signal A_puref A_pdref A_pcref A_gcref
Ports D_drive D_enable D_receive
[End External Model]
_____
Example [External Model] using VHDL-A(MS):
_____
[Model] ExBufferVHDL analog
Model_type I/O
Vinh = 2.0
Vinl = 0.8
 Other model subparameters are optional
                    min max
               typ
[Voltage Range] 3.3 3.0 3.6
```

[Ramp] dV/dt r 1.57/0.36n 1.44/0.57n 1.73/0.28n dV/dt_f 1.57/0.35n 1.46/0.44n 1.68/0.28n [External Model] Language VHDL-A(MS) Corner corner_name file_name circuit_name entity(architecture) Typ buffer_typ.vhd buffer(buffer_io_typ) Corner buffer_min.vhd buffer(buffer_io_min) Min Corner buffer_max.vhd buffer(buffer_io_max) Corner Max | Parameters List of parameters Parameters delay rate Parameters preemphasis | Ports List of port names (in same order as in VHDL-A(MS)) Ports A_signal my_drive my_enable my_receive my_ref Ports A_puref A_pdref A_pcref A_gcref A_extref | D_to_A d_port port1 port2 vlow vhigh trise tfall corner_name D_to_A D_drive my_drive my_ref 0.0 3.3 0.5n 0.3n Typ D_to_A D_enable my_enable A_gcref 0.0 3.3 0.5n 0.3n Тур A_to_D d_port port1 port2 vlow vhigh corner_name A_to_D D_receive my_receive my_ref 0.8 2.0 Тур Note: A_signal might also be used instead of a user-defined interface port for measurements taken at the die pads _____ Example [External Model] using Verilog-A(MS): _____ [Model] ExBufferVerilog_analog Model type I/O Vinh = 2.0Vinl = 0.8Other model subparameters are optional min max typ [Voltage Range] 3.3 3.0 3.6 [Ramp] dV/dt r 1.57/0.36n 1.44/0.57n 1.73/0.28n 1.57/0.35n 1.46/0.44n 1.68/0.28n dV/dt f [External Model] Language Verilog-A(MS) Corner corner_name file_name circuit_name (module) buffer_typ.va buffer_io_typ Corner Typ Corner Min buffer_min.va buffer_io_min Corner Max buffer_max.va buffer_io_max

```
Parameters List of parameters
Parameters delay rate
Parameters preemphasis
| Ports List of port names (in same order as in Verilog-A(MS))
Ports A_signal my_drive my_enable my_receive my_ref
Ports A_puref A_pdref A_pcref A_gcref A_extref
| D_to_A d_port port1 port2 vlow vhigh trise tfall corner_name
D_to_A D_drive my_drive my_ref 0.0 3.3 0.5n 0.3n
                                                         Тур
D_to_A D_enable my_enable A_gcref 0.0 3.3 0.5n 0.3n
                                                         Typ
                         port2
                                        vlow vhigh corner_name
A_to_D d_port port1
A_to_D D_receive my_receive my_ref 0.8 2.0
                                                 Тур
 Note: A signal might also be used instead of a user-defined interface port
 for measurements taken at the die pads
[End External Model]
|______
 Example of True Differential [External Model] using SPICE:
 _____
[Model] Ext_SPICE_Diff_Buff
Model_type I/O_diff
Rref_diff = 100
 Other model subparameters are optional
                 typ min max
[Voltage Range] 3.3
                       3.0
                               3.6
[Ramp]
            1.57/0.36n 1.44/0.57n 1.73/0.28n
1.57/0.35n 1.46/0.44n 1.68/0.28n
dV/dt r
dV/dt f
[External Model]
Language SPICE
Corner corner_name file_name circuit_name (.subckt name)
        Typ diffio.spi diff_io_typ
Corner
                    diffio.spi diff_io_min
Corner
         Min
                    diffio.spi diff_io_max
Corner Max
Ports List of port names (in same order as in SPICE)
Ports A signal pos A signal neg my receive my drive my enable
Ports A_puref A_pdref A_pcref A_gcref A_extref my_ref A_gnd
                                   vlow vhigh trise tfall corner_name
D_to_A d_port port1 port2
D_to_A D_drive my_drive my_ref 0.0 3.3 0.5n 0.3n Typ
D_to_A D_drive my_drive my_ref 0.0 3.0 0.6n 0.3n Min
D to A D drive my drive my ref 0.0 3.6 0.4n 0.3n Max
D_to_A D_enable my_enable my_ref 0.0 3.3 0.5n 0.3n Typ
D_to_A D_enable my_enable my_ref 0.0 3.0 0.6n 0.3n Min
D_to_A D_enable my_enable my_ref 0.0 3.6 0.4n 0.3n Max
```

```
port1
                            port2
A_to_D d_port
                                       vlow vhigh corner_name
A_to_D D_receive A_signal_pos A_signal_neg -200m 200m Typ
A_to_D D_receive A_signal_pos A_signal_neg -200m 200m Min
A_to_D D_receive A_signal_pos A_signal_neg -200m 200m Max
[End External Model]
Example of True Differential [External Model] using VHDL-AMS:
_____
[Model] Ext_VHDL_Diff_Buff
Model_type I/O_diff
Rref_diff = 100
               typ min max
[Voltage Range] 3.3
                    3.0 3.6
[Ramp]
       1.57/0.36n 1.44/0.57n 1.73/0.28n
1.57/0.35n 1.46/0.44n 1.68/0.28n
dV/dt_r
dV/dt_f
 Other model subparameters are optional
[External Model]
Language VHDL-AMS
Corner corner_name file_name circuit_name entity(architecture)
Corner Typ diffio_typ.vhd buffer(diff_io_typ)
Corner Min
                  diffio_min.vhd buffer(diff_io_min)
                  diffio_max.vhd buffer(diff_io_max)
Corner Max
| Parameters List of parameters
Parameters delay rate
Parameters preemphasis
Ports List of port names (in same order as in VHDL-AMS)
Ports A_signal_pos A_signal_neg D_receive D_drive D_enable
Ports A_puref A_pdref A_pcref A_gcref
[End External Model]
 _____
Example of Pseudo-Differential [External Model] using SPICE:
_____
 Note that [Pin] and [Diff Pin] declarations are shown for clarity
[Pin] signal_name model_name R_pin L_pin C_pin
1 Example_pos Ext_SPICE_PDiff_Buff
2 Example_neg Ext_SPICE_PDiff_Buff
 . . .
```

[Diff Pin] inv_pin vdiff tdelay_typ tdelay_min tdelay_max 200mV Ons Ons 1 2 Ons . . . [Model] Ext_SPICE_PDiff_Buff Model_type I/O Other model subparameters are optional typ min max [Voltage Range] 3.3 3.0 3.6 [Ramp] dV/dt r 1.57/0.36n 1.44/0.57n 1.73/0.28n 1.57/0.35n 1.46/0.44n 1.68/0.28n dV/dt f [External Model] Language SPICE Corner corner_name file_name circuit_name (.subckt name) diffio.spi diff_io_typ Corner Typ diffio.spi diff_io_min Corner Min diffio.spi diff_io_max Corner Max | Ports List of port names (in same order as in SPICE) Ports A_signal my_drive my_enable my_ref Ports A_puref A_pdref A_pcref A_gcref A_gnd A_extref port2 vlow vhigh trise tfall corner_name D_to_A d_port port1 D_to_A D_drive my_drive my_ref 0.0 3.3 0.5n 0.3n Typ D_to_A D_drive my_drive my_ref 0.0 3.0 0.6n 0.3n Min D_to_A D_drive my_drive my_ref 0.0 3.6 0.4n 0.3n Max D_to_A D_enable my_enable A_pcref 0.0 3.3 0.5n 0.3n Typ D_to_A D_enable my_enable A_pcref 0.0 3.0 0.6n 0.3n Min D_enable my_enable A_pcref 0.0 3.6 D_to_A 0.4n 0.3n Max A_to_D d_port port1 port2 vlow vhigh corner_name A_to_D D_receive A_signal my_ref 0.8 2.0 Typ A_to_D D_receive A_signal my_ref 0.8 2.0 Min D_receive A_signal my_ref 0.8 2.0 Max A_to_D This example shows the evaluation of the received signals at the die pads. [Diff Pin] defines the interpretation of the A_to_D output polarity and levels and overrides the A_to_D settings shown above. [End External Model]

Keywords:	[External Circuit], [End External Circuit]						
Required:	No						
Description:	Used to reference an external file containing an arbitrary circuit description using one of the supported languages.						
Sub-Params:	Language, Corner, Parameters, Ports, D_to_A, A_to_D						
Usage Rules:	Each [External Circuit] keyword must be followed by a unique name that differs from any name used for any [Model] or [Submodel] keyword.						
	[Submodel] keyword.						
	The [External Circuit] keyword may appear multiple times. It is not scoped by any other keyword.						
	Each instance of an [External Circuit] is referenced by one or more [Circuit Call] keywords discussed later. (The [Circuit Call] keyword cannot be used to reference a [Model] keyword.)						
	The [External Circuit] keyword and contents may be placed anywhere in the file, outside of any [Component] keyword group or [Model] keyword group, in a manner similar to that of the [Model] keyword.						
	Subparameter Definitions:						
	Language:						
	Accepts "SPICE", "VHDL-AMS", "Verilog-AMS", "VHDL-A(MS)" or "Verilog-A(MS)" as arguments. The Language subparameter is required and must appear only once.						
	Corner:						
	Three entries follow the Corner subparameter on each line:						
	corner_name file_name circuit_name						
	The corner_name entry is "Typ", "Min", or "Max". The file_name entry points to the referenced file in the same directory as the .ibs file.						
	Up to three Corner lines are permitted. A "Typ" line is required. If "Min" and/or "Max" data is missing, the tool may use "Typ" data in its place. However, the tool should notify the user of this action.						
	The circuit_name entry provides the name of the circuit to be simulated within the referenced file. For SPICE files, this is normally a ".subckt" name. For VHDL-AMS files, this is normally an "entity(architecture)" name pair. For Verilog-AMS files, this is normally a "module" name.						
	No character limits, case-sensitivity limits or extension conventions are required or enforced for file_name and circuit_name entries. However, the total number of characters in each Corner line must comply with Section 3. Furthermore, lower-case file_name entries are recommended to avoid possible conflicts with file naming conventions under different operating systems. Case differences between otherwise identical file_name entries or circuit_name entries should be						

avoided. External languages may not support case-sensitive distinctions.

Parameters:

Lists names of parameters that may be passed into an external circuit file. Each Parameters assignment must match a name or keyword in the external file or language. The list of Parameters can span several lines by using the word Parameters at the start of each line. The Parameters subparameter is optional, and the external circuit must operate with default settings without any Parameters assignments.

Parameter passing is not supported in SPICE. VHDL-AMS and VHDL-A(MS) parameters are supported using "generic" names, and Verilog-AMS and Verilog-A(MS) parameters are supported using "parameter" names.

Ports:

Ports are interfaces to the [External Circuit] which are available to the user and tool at the IBIS level. They are used to connect the [External Circuit] to die pads. The Ports parameter is used to identify the ports of the [External Circuit] to the simulation tool. The port assignment is by position and the port names do not have to match exactly the names inside the external file. The list of port names may span several lines if the word Ports is used at the start of each line.

The Ports parameter is used to identify the ports of the [External Circuit] to the simulation tool. The port assignment is by position and the port names do not have to match exactly the port names in the external file. The list of port names may span several lines if the word Ports is used at the start of each line.

[External Circuit] allows any number of ports to be defined, with any names which comply with Section 3 format requirements. Reserved port names may be used, but ONLY DIGITAL PORTS will have the pre-defined functions listed in the General Assumptions heading above. User-defined and reserved port names may be combined within the same [External Circuit].

The [Pin Mapping] keyword cannot be used with [External Circuit] in the same [Component] description.

Digital-to-Analog/Analog-to-Digital Conversions:

These subparameters define all digital-to-analog and analog-to-digital converters needed to properly connect digital signals with the analog ports of referenced external SPICE, Verilog-A(MS) or VHDL-A(MS) models. These subparameters must be used when [External Circuit] references a file written in the SPICE, Verilog-A(MS) or VHDL-A(MS) language. They are not permitted with Verilog-AMS or VHDL-AMS external files.

D_to_A:

As assumed in [Model] and [External Model], some interface ports of [External Circuit]s expect digital input signals. As SPICE, Verilog-A(MS) or VHDL-A(MS) models understand only analog signals, some conversion from digital to analog format is required. For example, input logical states such as '0' or '1' must be converted to actual input voltage stimuli, such as a voltage ramp, for SPICE simulation.

The D_to_A subparameter provides information for converting a digital stimulus, such as '0' or '1', into an analog voltage ramp (a digital 'X' input is ignored by D_to_A converters). Each digital port which carries data for conversion to analog format must have its own D_to_A declaration.

The D_to_A subparameter is followed by eight arguments:

d_port port1 port2 vlow vhigh trise tfall corner_name

The d_port entry holds the name of the digital port. This entry may contain user-defined port names or the reserved port names D_drive, D_enable, and D_switch. he port1 and port2 entries hold the SPICE, Verilog-A(MS) or VHDL-A(MS) analog input port names across which voltages are specified. These entries contain user-defined port names. One of these port entries must name a reference for the other port (for example, A_gnd).

Normally, port1 accepts an input signal and port2 is the reference for port1. However, for an opposite polarity stimulus, port1 could be connected to a voltage reference and port2 could serve as the input.

The vlow and vhigh entries accept voltage values which correspond to fully-off and fully-on states, where the vhigh value must be greater than the vlow value. For example, a 3.3 V ground-referenced buffer would list vlow as 0 V and vhigh as 3.3 V. The trise and tfall entries are times, must be positive and define input ramp rise and fall times between 0 and 100 percent.

The corner_name entry holds the name of the external circuit corner being referenced, as listed under the Corner subparameter.

Any number of D_to_A subparameter lines is allowed, so long as each contains a unique port name entry and at least one unique port1 or port2 entry (i.e., several D_to_A declarations may use the same reference node under port1 or port2). At least one D_to_A line must be present, corresponding to the "Typ" corner model, for each digital line to be converted. Additional D_to_A lines for other corners may be omitted. In this case, the typical corner D_to_A entries will apply to all model corners and the "Typ" corner_name entry may be omitted.

A_to_D:

The A_to_D subparameter is used to generate a digital state ('0', '1', or 'X') based on analog voltages from the SPICE, Verilog-A(MS) or VHDL-A(MS) model or from the pad/pin. This allows an analog signal from the external SPICE, Verilog-A(MS) or VHDL-A(MS) circuit to be read as a digital signal by the simulation tool.

The A_to_D subparameter is followed by six arguments:

d_port port1 port2 vlow vhigh corner_name

The d_port entry lists port names to be used for digital signals going. As with D_to_A, the port1 entry would contain a user-defined analog signal. Port2 would list another port name to be used as a reference. The voltage measurements are taken from the port1 entry with respect to the port2 entry. These ports must also be named by the Ports subparameter.

The vlow and vhigh entries list the low and high analog threshold voltage values. The reported digital state on D_receive will be '0' if the measured voltage is lower than the vlow value, '1' if above the vhigh value, and 'X' otherwise.

The corner_name entry holds the name of the external model corner being referenced, as listed under the Corner subparameter.

Any number of A_to_D subparameter lines is allowed, so long as each line contains at least one column entry which is distinct from the column entries of all other lines. In practice, this means that A_to_D subparameter lines describing different corners will have identical port names. Other kinds of variations described through A_to_D subparameter lines should use unique port names. For example, a user may wish to create additional A_to_D converters for individual analog signals to monitor common mode behaviors on differential buffers.

At least one A_to_D line must be supplied corresponding to the "Typ" corner model. Other A_to_D lines for other corners may be omitted. In this case, the typical corner D_to_A entries will apply to all model corners.

<pre>IMPORTANT: measurements for receivers in IBIS may be conducted at the die pads or the pins. In such cases, the electrical input model data comprises a "load" which affects the waveform seen. However, for [External Circuit]s, the user may choose whether to measure the analog input response in the usual fashion or internal to the circuit (this does not preclude tools from reporting digital D_receive and/or analog responses in addition to normal A_signal response). If native IBIS measurements are desired, the A_signal port would be named in the A_to_D line under port1. The A_to_D converter then effectively acts "in parallel" with the load of the circuit. If internal measurements are desired (e.g., if the user wishes to view the signal after processing by the receiver), the user-defined analog signal port would be named in the A_to_D line under port1. The A_to_D converter is effectively "in series" with the receiver model. The vhigh and vlow parameters should be adjusted appropriate to the measurement point of interest. Note that, while the port assignments and SPICE, Verilog-A(MS) or VHDL-A(MS) model data must be provided by the user, the D_to_A and A_to_D converters will be provided automatically by the tool. There is no need for the user to develop external CDUCE Vorilege A(MS) or VHDL A(MS) expedence of the case of the case of the constingence of the case of</pre>					
SPICE, Verilog-A(MS) or VHDL-A(MS) code specifically for these functions. The [Diff Pin] keyword is NOT required for true differential					
[External Circuit] descriptions. Pseudo-differential buffers are not supported under [External Circuit]. Use the existing [Model] and [External Model] keywords to describe these structures.					
Note that the EDA tool is responsible for determining the specific measurement points for reporting timing and signal quality for [External Circuit]s.					
In all other respects, [External Circuit] behaves exactly as [External Model].					
Model B as an [External Circuit]					
Example [External Circuit] using SPICE:					
 [External Circuit] BUFF-SPICE Language SPICE					
Corner corner_name file_name circuit_name (.subckt name)					
CornerTypbuffer_typ.spibufferb_io_typCornerMinbuffer_min.spibufferb_io_min					
Corner Max buffer_max.spi bufferb_io_max					
 Parameters - Not supported in SPICE					

```
Ports List of port names (in same order as in SPICE)
Ports A_signal int_in int_en int_out A_control
Ports A_puref A_pdref A_pcref A_gcref
| D_to_A d_port port1 port2 vlow vhigh trise tfall corner_name
D_to_A D_drive int_in my_gcref 0.0 3.3 0.5n 0.3n Typ
D_to_A D_drive int_in my_gcref 0.0 3.0 0.6n 0.3n Min
D_to_A D_drive int_in my_gcref 0.0 3.6 0.4n 0.3n Max
D_to_A D_enable int_en my_gnd 0.0 3.3 0.5n 0.3n Typ
D_to_A D_enable int_en my_gnd 0.0 3.0 0.6n 0.3n Min
D_to_A D_enable int_en my_gnd 0.0 3.6 0.4n 0.3n Max
A_to_D d_port port1 port2 vlow vhigh corner_name
A_to_D D_receive int_out my_gcref 0.8 2.0
                                               Тур
A_to_D D_receive int_out my_gcref 0.8 2.0 Min
A_to_D D_receive int_out my_gcref 0.8 2.0 Max
 Note, the A_signal port might also be used and int_out not defined in
 a modified .subckt.
[End External Circuit]
 _____
 Example [External Circuit] using VHDL-AMS:
 _____
[External Circuit] BUFF-VHDL
Language VHDL-AMS
Corner corner_name file_name circuit_name entity(architecture)
Corner Typ buffer_typ.vhd bufferb(buffer_io_typ)
Corner Min
                   buffer_min.vhd bufferb(buffer_io_min)
Corner Max
                   buffer_max.vhd bufferb(buffer_io_max)
| Parameters List of parameters
Parameters delay rate
Parameters preemphasis
| Ports List of port names (in same order as in VHDL-AMS)
Ports A_signal A_puref A_pdref A_pcref A_gcref A_control
Ports D_drive D_enable D_receive
[End External Circuit]
 _____
Example [External Circuit] using Verilog-AMS:
 _____
[External Circuit] BUFF-VERILOG
Language Verilog-AMS
Corner corner_name file_name circuit_name (module)
CornerTypbuffer_typ.vbufferb_io_typCornerMinbuffer_min.vbufferb_io_minCornerMaxbuffer_max.vbufferb_io_max
```

```
Parameters List of parameters
Parameters delay rate
Parameters preemphasis
| Ports List of port names (in same order as in Verilog-AMS)
Ports A_signal A_puref A_pdref A_pcref A_gcref A_control
Ports D_drive D_enable D_receive
[End External Circuit]
 Interconnect Structure as an [External Circuit]
 _____
 Example [External Circuit] using SPICE:
-----
[External Circuit] BUS_SPI
Language SPICE
Corner corner_name file_name circuit_name (.subckt name)
              bus_typ.spi Bus_typ
Corner Typ
                  bus_min.spi Bus_min
         Min
Corner
Corner Max
                 bus_max.spi Bus_max
 Parameters - Not supported in SPICE
Ports are in same order as defined in SPICE
Ports vcc gnd iol io2
Ports int_ioa vccal vcca2 vssal vssa2
Ports int_iob vccb1 vccb2 vssb1 vssb2
 No A_to_D or D_to_A required, as no digital ports are used
[End External Circuit]
 _____
 Example [External Circuit] using VHDL-AMS:
 _____
[External Circuit] BUS_VHD
Language VHDL-AMS
Corner corner_name file_name circuit_name entity(architecture)
CornerTypbus.vhdBus(Bus_typ)CornerMinbus.vhdBus(Bus_min)CornerMaxbus.vhdBus(Bus_max)
| Parameters List of parameters
Parameters r1 11
Parameters r2 12 temp
Ports are in the same order as defined in VHDL-AMS
Ports vcc qnd iol io2
Ports int_ioa vccal vcca2 vssal vssa2
Ports int_iob vccb1 vccb2 vssb1 vssb2
```

```
_____
 Example [External Circuit] using Verilog-AMS:
 _____
[External Circuit] BUS V
Language Verilog-AMS
Corner corner_name file_name circuit_name (module)
Corner
        Typ
                   bus.v
                            Bus_typ
        Min
                   bus.v
                            Bus_min
Corner
Corner
        Max
                  bus.v
                            Bus_max
 Parameters List of parameters
Parameters r1 11
Parameters r2 12 temp
Ports are in the same order as defined in Verilog-AMS
Ports vcc qnd iol io2
Ports int ioa vccal vcca2 vssal vssa2
Ports int_iob vccb1 vccb2 vssb1 vssb2
[End External Circuit]
_____
The scope of the following keywords is limited to the [Component] keyword.
They apply to the specific set of pin numbers and internal nodes only within
that [Component].
_____
    Keywords: [Node Declarations], [End Node Declarations]
    Required: Yes, if any internal nodes exist on the die as listed in
              [Circuit Call], and/or if any die pads need to be explicitly
              defined.
 Description: Provides a list of internal die nodes and/or die pads for a
              [Component] to make unambiguous interconnection descriptions
              possible.
 Usage Rules: All die node and die pad names that appear under any [Circuit
              Call] keyword within the same [Component] must be listed under
              the [Node Declarations] keyword.
              If used, the [Node Declarations] keyword must appear before
              any [Circuit Call] keyword(s) under the [Component] keyword.
              Only one [Node Declarations] keyword is permitted for each
              [Component] keyword. Since the [Node Declarations] keyword
              is part of the [Component] keyword, all internal node or pad
              references apply only to that [Component] (i.e., they are
              local).
              The internal die node and/or die pad names within [Node
              Declarations] must be unique and therefore different from
              the pin names used in the [Pin] keyword. Each node and/or
              pad name must be separated by at least one white space. The
              list may span several lines and is terminated by the [End
              Node Declarations] keyword.
```

The names of die nodes and die pads can be composed of any combination of the legal characters outlined in Section 3. _____ [Node Declarations] Must appear before any [Circuit Call] keyword Die nodes: | List of die nodes abcde f g h ndl Die pads: pad_2a pad_2b pad_4 pad_11 | List of die pads [End Node Declarations] Keywords: [Circuit Call], [End Circuit Call] Required: Yes, if any [External Circuit]s are present in a [Component]. Description: This keyword is used to instantiate [External Circuit]s and to connect their ports to the die nodes or die pads. Sub-Params: Signal_pin, Diff_signal_pins, Series_pins, Port_map Usage Rules: The [Circuit Call] keyword must be followed by the name of an [External Circuit] that exists in the same [Component]. When a [Circuit Call] keyword defines any connections that involve one or more die pads (and consequently pins), the corresponding pins on the [Pin] list must use the reserved word "CIRCUITCALL" in the third column instead of a model name. Each [External Circuit] must have at least one corresponding [Circuit Call] keyword. Multiple [Circuit Call] keywords may appear under a [Component] using the same [External Circuit] name, if multiple instantiations of an [External Circuit] are needed. Signal_pin, Diff_signal_pins, or Series_pins: The purpose of these subparameters is to identify which [External Circuit] needs to be stimulated in order to obtain a signal on a certain pin. These subparameters must be used only when the [External Circuit] that is referenced by the [Circuit Call] keyword makes use of the stimulus signal of the simulator. Any given [Circuit Call] keyword must contain no more than one instance of only one of these three subparameters. The subparameter is followed by one or two pin names which must be defined by the [Pin] keyword. Signal_pin is used when the referenced [External Circuit] has a single analog signal port (I/0) connection to one pin. The subparameter is followed by a pin name that must match one of the pin names under the [Pin] keyword. Diff_signal_pins is used when the referenced [External Circuit] describes a true differential model which has two analog signal port (I/O) connections, each to a separate pin. The subparameter is followed by two pin names, each of which must match one of the pin names under the [Pin] keyword. The first and second pin names correspond to the non-inverting and inverting signals of the differential model, respectively. The two pin names must not be identical.

Series_pins is used when the referenced [External Circuit] describes a Series or Series_switch model which has two analog signal port (I/O) connections to two pins. The subparameter is followed by two pin names, each of which must match one of the pin names under the [Pin] keyword. The first and second pin names correspond to the positive and negative ports of the Series or Series_switch model, respectively. However, the polarity order matters only when the model is polarity sensitive (as with the [Series Current] keyword). The two pin names must not be identical.

Port_map:

The Port_map subparameter is used to connect the ports of an [External Circuit] to die nodes or die pads.

Every occurrence of the Port_map subparameter must begin on a new line and must be followed by two arguments, the first being a port name, and the second being a die node, die pad, or a pin name.

The first argument of Port_map must contain a port name that matches one of the port names in the corresponding [External Circuit] definition. No port name may be listed more than once within a [Circuit Call] statement. Only those port names need to be listed with the Port_map subparameter which are connected to a die node or a die pad. This includes reserved and/or user-defined port names.

The second argument of the Port_map subparameter contains the name of a die node, die pad, or a pin. The names of die nodes, die pads, and pins may appear multiple times as Port_map subparameter arguments within the same [Circuit Call] statement to signify a common connection between multiple ports, such as common voltage supply.

Please note that a pin name in the second argument does not mean that the connection is made directly to the pin. Since native IBIS does not have a mechanism to declare die pads explicitly, connections to die pads are made through their corresponding pin names (listed under the [Pin] keyword). This convention must only be used with native IBIS package models where a one-to-one path between the die pads and pins is assumed. When a package model other than native IBIS is used with a [Component], the second argument of Port_map must have a die pad or die node name. These names are matched to the corresponding port name of the non-native package model by name (not by position). In this case, the package model may have an arbitrary circuit topology between the die pads and the pins. A one-to-one mapping is not required.

Examples:

NOTE REGARDING THIS EXAMPLE: The pad_* to pin connections in Figure 12 and in the example lines with the comment, "explicit pad connection", are shown for reference. The connection syntax has not yet been defined. Therefore, the connections for pad_* to pin are not supported in this specification.

For the examples below please refer to the following diagram and the example provided for the [Node Declarations] keyword.

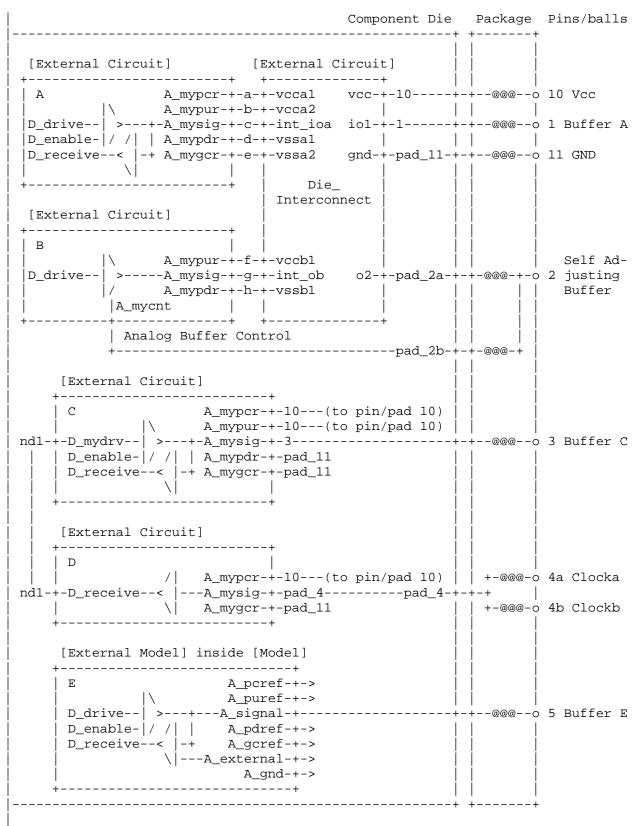


Figure 12: Reference example for [Node Declarations] keyword

Notes: 1) The ports of the [External Model] E are automatically connected by the tool, taking the [Pin Mapping] keyword into consideration, if exists. 2) The package model shown in this drawing assumes the capabilities of a non-native IBIS package model are available to the model author. [Circuit Call] A | Instantiates [External Circuit] named "A" Signal_pin 1 mapping port pad/node | Port to internal node connection Port_map A_mypcr а Port to internal node connection Port map A mypur b Port to internal node connection Port_map A_mysig С | Port to internal node connection Port_map A_mypdr d | Port to internal node connection Port_map A_mygcr е [End Circuit Call] [Circuit Call] B | Instantiates [External Circuit] named "B" Signal_pin 2 mapping port pad/node f | Port to internal node connection Port_map A_mypur Port to internal node connection Port_map A_mysig g h Port to internal node connection Port_map A_mypdr Port_map A_mycnt pad_2b | Port to explicit pad connection [End Circuit Call] [Circuit Call] C | Instantiates [External Circuit] named "C" Signal_pin 3 pad/node mapping port 10 | Port to implicit pad connection Port_map A_mypcr 10 Port to implicit pad connection Port_map A_mypur | Port to implicit pad connection Port_map A_mysig 3 | Port to explicit pad connection Port map A mypdr pad 11 | Port to explicit pad connection Port map A mygcr pad 11 | Port to internal node connection nd1 Port_map D_mydrv [End Circuit Call]

[Circuit Call] D			Instantiates [External Circuit] named "D"			
 Signal_pin 4a						
mapping	port	pad/node				
Port_map	A_my_pcref A_my_signal A_my_gcref D_receive	10 pad_4 pad_11 nd1	Port to implicit pad connection Port to explicit pad connection Port to explicit pad connection Port to internal node connection			
[End Circuit Call]						
[Circuit Call] Die_Interconnect			Instantiates [External Circuit] named "Die_Interconnect"			
mapping	port	pad/node				
Port_map	VCC	10	Port to implicit pad connection			
Port_map	gnd	pad_11	Port to explicit pad connection			
Port_map	iol	1	Port to implicit pad connection			
Port_map	02	pad_2a	Port to explicit pad connection			
Port_map	vccal	a	Port to internal node connection			
Port_map	vcca2	b	Port to internal node connection			
Port_map	int_ioa	С	Port to internal node connection			
Port_map	vssal	d	Port to internal node connection			
Port_map	vssa2	е	Port to internal node connection			
Port_map	vccbl	f	Port to internal node connection			
Port_map	int_ob	g	Port to internal node connection			
Port_map	vssbl	h	Port to internal node connection			
[End Circuit Call]						

Section 6c

ALGORITHMIC MODELING INTERFACE (AMI) ______ ______ INTRODUCTION: Executable shared library files to model advanced Serializer-Deserializer (SERDES) devices are supported by IBIS. This chapter describes how executable models written for these devices can be referenced and used by IBIS files. The shared objects use the following keywords within the IBIS framework: [Algorithmic Model] [End Algorithmic Model] The placement of these keywords within the hierarchy of IBIS is shown in the following diagram: -- [Component] . . . | -- [Model]

Figure 1: Partial keyword hierarchy
GENERAL ASSUMPTIONS:
This proposal breaks SERDES device modeling into two parts - electrical
and algorithmic. The combination of the transmitter's analog back-end, the
serial channel and the receiver's analog front-end are assumed to be linear
and time invariant. There is no limitation that the equalization has to be
linear and time invariant. The "analog" portion of the channel is
characterized by means of an impulse response leveraging the pre-existing

The transmitter equalization, receiver equalization and clock recovery circuits are assumed to have a high-impedance (electrically isolated) connection to the analog portion of the channel. This makes it possible to model these circuits based on a characterization of the analog channel. The behavior of these circuits is modeled algorithmically through the use of executable code provided by the SERDES vendor. This proposal defines the functions of the executable models, the methods for passing data to and from these executable models and how the executable models are called from the EDA platform.

| ...

| ...

. . .

-- [Algorithmic Model]

IBIS standard for device models.

-- [End Algorithmic Model]

DEFINITIONS AND RULES:

The information provided in this section is applicable to the content of the parameter definition file (.ami). Note that the rules described below deviate from the rules for .ibs files.

The content of the parameter definition file (.ami) is case sensitive.

Only the pipe ("|") character is acceptable as a comment character regardless of what the calling IBIS file uses for the comment character.

The line length of the parameter definition file (.ami) is not limited to a specific number of characters.

The root name in the file may contain an arbitrary string and does not need to match the file name.

A white space in the parameter definition file (.ami) may be one or more space, tab, and/or line termination characters.

Integers are numbers which are written without a fractional or decimal component, and fall within -2147483648 and 2147483647. If scientific notation is used then the exponent must be positive. For example, 65, 7, and -756, 123e3 are integers, 1.6, 123e99 or 123e-2 are not integers.

Float numbers are in general represented by a floating point number that may be scaled using a decimal exponent. A floating point number is represented by the significant digits, and optionally a sign and decimal point. For example, -1.23e-3, 123e-3, 1.23, 1 are all of type float.

String is a sequence of ASCII characters enclosed in double quotes ("). As defined in ANSI Standard X3.4-1986, the allowable ASCII characters consist of hexadecimal 20, 21, 23 to 7E, and the ASCII control characters 09 (HT), 0A (LF), and 0D (CR) for defining tabs and line termination sequences. The double quote character 22 (") is not allowed inside string literals.

Scaling factors or suffixes, such as p, n, etc... are not permitted in the parameter definition file (.ami). Scientific and floating point notation is permitted.

Note: Usage, Type, Format and Default and their allowed values are reserved names in the parameter definition file (.ami) discussed in the "KEYWORD DEFINITION" section.

Usage <usage>:

Required, where <usage> must be substituted by one of the following: In Parameter is required Input to executable Out Parameter is Output only from executable Info Information for user or EDA platform InOut Required Input to executable. Executable may return different value.

Note that the purpose of Usage Out or InOut is to provide a mechanism for the Algorithmic Model to return values to the EDA tool to be used as described by the IBIS-AMI specification.

Type <data_type>:

Required, where <data_type> must be substituted by one of the following:

Float Integer String Boolean (True/False) Tap (For use by TX and RX equalizers) UI (Unit Interval, 1 UI is the inverse of the data rate frequency, for example 1 UI of a channel operating at 10 Gb/s is 100 ps) Format <data_format> <data>: Where Format is optional and <data_format> and <data> are required. <data_format> and <data> must be substituted with one of the following: <value> Single value data. Note that Value and Default Value (defined below) are mutually exclusive, and must not be used together for the same parameter. <typ value> <min value> <max value> Range List <typ value> <value> <value> ... <value> Corner <typ value> <slow value> <fast value> Increment <typ> <min> <max> <delta> where min <= typ <= max and delta is always positive. After expansion, the expanded values of the parameter are typ + N*delta where N is any positive or negative integer value provided by the EDA tool during the expansion process so that: min <= expanded values <= max <typ> <min> <max> <# steps> Steps Treat exactly like Increment with <delta> == (<max>-<min>)/<# steps>

Table:

The Format Table states that this parameter consists of one or more columns of data, with each row delimited by parentheses '(' and ')'. All rows must contain the same number of entries (columns). At least one row must be included. Default is illegal when Format Table is used.

The column entries must be of Type Float, UI, Integer, String or Boolean. Type Tap is illegal. If only one Type is provided, then all Table entries shall be of the specified type.

(Type <type>)

For Table only, Type can also be used to designate the entries for each column. In this case, type entries shall be given for each column in the Table:

(Type <type1> <type2> <type3> ...)

Labels is an optional leaf within Table and it is followed by a String entry for each column in the Table. Quoted null entries are permitted. Labels shall be positioned immediately before the first row in a Table and are of the form:

(Labels <"label1"> <"label2"> <"label3"> ...)

If Table is used for a reserved parameter, the rules for the number of columns and their meaning are described in the Reserved_Parameters section.

The EDA tool and the algorithmic model must always transmit the entire contents of a table through the AMI_parameters_in or AMI_parameters_out string (defined in Section 10 and illustrated in the examples below). Only the parameter_name and values in the table are included in the parameter string. The values in each row of the table are flattened into a single

IBIS Version 5.0

```
row of values without the parentheses surrounding each row when producing
the parameter string.
For Usage Out and InOut, the number of rows returned by the executable model
may differ from the number of rows documented in the .ami file, but a
minimum of one row must be returned. Multiple GetWave calls are not required
to return the same number of rows. For Usage Out, a one-row Table is required
in the .ami file to serve as a template for single and multi-row tables. This
can be used by the EDA tool to reconstruct a sequence of data values returned
by the executable model into a table with as many rows as needed, and
optionally for parameter initialization before being replaced by the actual
Table data returned by the executable model.
Examples:
Single Row Table where all numbers are Float (note that '1' is a legal float
entry):
(fwd (Usage In) (Type Float)
       (Table
        (1 - 0.169324 \ 1.40308 \ 0.33024)
      )
      (Description "Application Description")
)
The EDA tool sends to the executable model in the parameter string:
       (fwd 1 -0.169324 1.40308 0.33024)
Single Row, all numbers would be encoded as integers by the EDA tool:
(bit_pattern (Usage In) (Type Integer)
       (Table
        (1 1 1 1 0 0 0 1 0 0 1)
      )
      (Description "Bit Pattern Sequence")
)
The EDA tool sends to the executable model in the parameter string:
       (bit_pattern 1 1 1 1 0 0 0 1 0 0 1)
Multiple row Table application with Labels: The optional Labels line
is added above the first row. It is not sent or returned to/from the
executable model, but is available to the EDA tool for information.
(poles (Usage InOut) (Type Float)
      (Table
      (Labels "complex_conj_flag" "real_part" "imag_part")
            (1
                 -5e8
                             0)
            (2
                  -9.4e8
                              8.3e8)
            (1
                  -7.3e8
                              0)
(Description "Two real and two complex poles")
)
The EDA tool sends to the executable model in the parameter string:
       (poles 1 -5e8 0 2 -9.4e8 8.3e8 1 -7.3e8 0)
```

An updated set with a different number of pole and row entries can be returned with a similar sequence to be converted back into the same or a different number of rows. Type used to specify the type entry for each column(the example above is modified with Type entries for each column): (poles (Usage InOut) (Type Integer Float Float) (Table (Labels "complex_conj_flag" "real_part" "imag_part") -5e8 (1 0) -9.4e8 8.3e8) (2 -7.3e8 (1 0)) (Description "Two real and two complex poles")) The encoding in the previous example is sent to the EDA tool and returned to the executable model. Example of two rows with Type entries for each column (the fourth column numbers are interpreted as UI values): (pdf (Usage In) (Type Integer Integer Float UI Float) (Table (Labels "Row" "Bin number" "Time" "UI" "Probability") (1 -5 -5e-9 -1 1e-5) -4e-9 -0.8 (2 -4 1e-4)) (Description "Probability Distribution Function Table")) The EDA tool sends to the executable model in the parameter string: (pdf 1 -5 -5e-9 -1 1e-5 2 -4 -4e-9 -0.8 1e-4 ...) Example above, but with Usage Out(only one row is necessary in the .ami file): (pdf (Usage Out) (Type Integer Integer Float UI Float) (Table (Labels "Row" "Bin number" "Time" "UI" "Probability") -5 -5e-9 (1 -1 1e-5)) (Description "Probability Distribution Function Table")) One row is provided as a template, but the executable model can return, in the parameter string, different data and more than one row such as shown. (pdf 1 -6 -6e-9 -1.2 3e-6 2 -5 -5e-9 -1 9e-6 ...) Gaussian <mean> <sigma> Dual-Dirac <mean> <mean> <sigma> Composite of two Gaussian DjRj <minDj> <maxDj> <sigma>

Convolve Gaussian (sigma) with uniform Modulation PDF

Formats Value, Corner and List can be of any defined Types whereas Formats Range, Increment and Steps can be of Types Float, UI, Integer and Tap only. Formats Gaussian, Dual-Dirac and DjRj can only be of Types Float and UI. For Format Table, the column entries must be of Type Float, UI, Integer, String or Boolean. Type Tap is illegal for Format Table. If only one Type is provided, then all Table entries shall be of the specified type. Type can also be used to designate the entries for each column in the table. More information is provided in the definition of the Table format.

Table 4 summarizes the relationships between the different Format and Data Types for Reserved or Model Specific Parameters.

Default <value>:

Default and Value are mutually exclusive, and must not be used together for the same parameter. Default is not allowed for Table, Gaussian, Dual-Dirac and DjRj. Default is optional for Range, List, Corner, Increment and Steps. If a Default <value> is specified, its value must have the same Type as the parameter. For example, if Type is Boolean, <value> must be either True or False, if Type is Integer, <value> must be an integer. Also, if Default is specified, <value> must be a member of the set of allowed values of the parameter. If Default is not specified, the default value of the parameters will be the <typ> value.

Description <string>:

The string following Description may describe a reserved parameter, a model specific parameter, or the Algorithmic model itself. This string is used by the EDA platform to convey information to the end-user. Description <string> is optional, but its usage is highly recommended for describing the Algorithmic model and the model specific parameters of the Algorithmic model. The Description string may span multiple lines, but it is recommended that the text contained in the Description string should not exceed 120 characters per line.

The location of Description will determine what the parameter or model is being described.

Note that in the context of Algorithmic Model for type 'Corner', <slow value> and <fast value> align implicitly to slow and fast corners, and <slow value> does not have to be less than <fast value>. For type 'Range' and 'Increment', <min value>, <max value> does not imply slow and fast corners.

Notes:

 Throughout the section, text strings inside the symbols "<" and ">" should be considered to be supplied or substituted by the model maker. Text strings inside "<" and ">" are not reserved and can be replaced.
 Throughout the document, terms "long", "double" etc. are used to indicate the data types in the C programming language as published in ISO/IEC 9899-1999.

KEYWORD DEFINITIONS:

Keywords: [Algorithmic Model], [End Algorithmic Model] Required: No

- Description: Used to reference an external compiled model. This compiled model encapsulates signal processing functions. In the case of a receiver it may additionally include clock and data recovery functions. The compiled model can receive and modify waveforms with the analog channel, where the analog channel consists of the transmitter output stage, the transmission channel itself and the receiver input stage. This data exchange is implemented through a set of software functions. The signature of these functions is elaborated in section 10 of this document. The function interface must comply with ANSI 'C' language.
- Sub-Params: Executable
- Usage Rules: The [Algorithmic Model] keyword must be positioned within a [Model] section and it may appear only once for each [Model] keyword in a .ibs file. It is not permitted under the [Submodel] keyword.

The [Algorithmic Model] always processes a single waveform regardless whether the model is single ended or differential. When the model is differential the waveform passed to the [Algorithmic Model] must be a difference waveform.

[Algorithmic Model], [End Algorithmic Model] Begins and ends an Algorithmic Model section, respectively.

Subparameter Definitions:

Executable:

Three entries follow the Executable subparameter on each line:

Platform_Compiler_Bits File_Name Parameter_File

The Platform_Compiler_Bits entry provides the name of the operating system, compiler and its version and the number of bits the shared object library is compiled for. It is a string without white spaces, consisting of three fields separated by an underscore '_'. The first field consists of the name of the operating system followed optionally by its version. The second field consists of the name of the compiler followed by optionally by its version. The third field is an integer indicating the platform architecture. If the version for either the operating system or the compiler contains an underscore, it must be converted to a hyphen '-'. This is so that an underscore is only present as a separation character in the entry.

The architecture entry can be either "32" or "64". Examples of Platform_Compiler_Bits:

Linux_gcc3.2.3_32 Solaris5.10_gcc4.1.1_64 Solaris_cc5.7_32 Windows_VisualStudio7.1.3088_32 HP-UX_accA.03.52_32

The EDA tool will check for the compiler information and verify if the shared object library is compatible with the operating system and platform.

Multiple occurrences, without duplication, of Executable are permitted to allow for providing shared object libraries for as many combinations of operating system platforms and compilers for the same algorithmic model.

The File_Name provides the name of the shared library file. The shared object library should be in the same directory as the IBIS (.ibs) file.

The Parameter_File entry provides the name of the parameter file with an extension of .ami. This must be an external file and should reside in the same directory as the .ibs file and the shared object library file. It will consist of reserved and model specific (user defined) parameters for use by the EDA tool and for passing parameter values to the model.

The model parameter file must be organized in the parameter tree format as described in section 3.1.2.6 of "NOTES ON ALGORITHMIC MODELING INTERFACE AND PROGRAMMING GUIDE", Section 10 of this document. The file must contain a distinct section or sub-tree named 'Reserved_Parameters' beginning and ending with parentheses. The file may also contain another section or sub-tree named 'Model_Specific', beginning and ending with parentheses. The sub-trees 'Reserved_Parameters' and 'Model_Specific' are branches of the root of the tree.

All leaves of the .ami file must begin with one of the following reserved words:

Type Usage Description Default <data_format> or Format <data_format>

A branch in the .ami file is an "AMI Parameter" if it contains the leaves Type, Usage, and any of the following leaves:

Default
<data_format> or Format <data_format>

and does not contain another branch. Multiple leaves containing the same reserved word are not allowed within an AMI Parameter branch. A branch which contains one or more sub-branches may only contain the (Description <string>) leaf/value pair in addition to the sub-branches. Each sub-branch of a branch must have a unique name. The parameter string passed in and out of the AMI executable model (described in sections 3.1.2.6, 3.1.2.7 and 3.2.2.4 of Section 10 of this document) is formatted the same way as the tree data structure in the .ami file with the following exceptions.

The EDA tool must process the content of the .ami file so that

- 1) the 'Reserved_Parameters' and 'Model_Specific' branch names and their associated open and close parentheses "()" are not included in the AMI_parameters_in string, and
- 2) the AMI Parameter branches with Usage In or Usage InOut are converted to leaf/value pairs for the AMI_parameters_in string, possibly incorporating user selections. In this conversion each AMI parameter branch name becomes a leaf name in the AMI_parameters_in string and each leaf name is followed by a white space, a value and a closing parentheses ")".

The AMI executable model must generate a parameter string that is consistent with the content of the .ami file so that

- 1) the 'Reserved_Parameters' and 'Model_Specific' branch names and their associated open and close parentheses "()" are not included in the AMI_parameters_out string, and
- the AMI Parameter branches Usage Out or Usage InOut are returned as leaf/value pairs in the AMI_parameters_out string.

The EDA tool must pass a string to the AMI executable model through the AMI_parameters_in argument. This string must contain all of the leaf/value pair formatted Usage In and Usage InOut AMI parameters if there are any defined in the .ami file. No other information may be included in this string. The string must always include the root name of the parameter tree, even if there are no parameters to pass to the algorithmic model.

The AMI executable model must return a string to the EDA tool through the AMI_parameters_out argument. This string must contain all of the leaf/value pair formatted Usage InOut and Usage Out AMI parameters if there are any defined in the .ami file. No other information may be included in this string. The string must always include the root name of the parameter tree, even if there are no parameters to return to the EDA tool.

For Usage In, the value in the "AMI Parameter" leaves are determined by the EDA tool based on the "AMI Parameter" branches in the .ami file. For Usage Out, the value in the "AMI Parameter" leaves are determined by the Algorithmic Model. For Usage InOut, the value in the "AMI Parameter" leaves are first determined by the EDA tool based on the "AMI Parameter" branches in the .ami file and passed into the Algorithmic Model which may return a new value in the "AMI Parameter" leaves after some processing.

The 'Reserved_Parameter' section is required while the 'Model_Specific' section is optional. For AMI_Version 5.1 and above, the Reserved_Parameter sub-tree shall appear before the Model_Specific sub-tree. Sub-trees of these sub-trees can be in any order in the parameter file. The '|' character is the comment character. Any text after the '|' character until the end of the line will be ignored by the parser.

The Model Parameter File must be organized in the following way:

```
(my_AMIname
                             Name given to the Parameter file
                             Required heading to start the
    (Reserved_Parameters
                             required Reserve_Parameters
                             section
     (Reserved parameter text)
    . . .
                           End of Reserved_Parameters
    )
                             section
                             Required heading to start the
    (Model_Specific
                           optional Model_Specific section
     (Model specific parameter text)
    . . .
                           | End of Model_Specific section
    )
    (Description <string>) | description of the model
                            (optional)
                           End my_AMIname parameter file
  )
All parameters must be in the following format:
(parameter_name (Usage <usage>)
                (Type <data_type>)
                ({Format} <data_format> <data>)
                (Default <value>)
                (Description <string>))
Notes:
1) The order of the entries is not important.
2) The word Format is optional as indicated by the curly
   braces "{" and "}" and may be ignored by the EDA tools.
   (The examples do not show the word Format).
3) Certain reserved parameter names allow only certain
   <data_format> selections, as described below.
4) The <data format> selection of Value and Default are
   always mutually exclusive. Certain parameters may require
   Value or Default, but Value and Default are not allowed to
   be present together for the same parameter.
5) <data_format> is always required for selections other
   than Value.
6) Default is optional for <data_format> Range, List, Corner,
   Increment and Steps.
7) Default is not allowed for <data_format> Table, Gaussian,
  Dual-Dirac and DjRj.
8) Additional rules apply when <data format> is Table. The
   format for <data> describes a set of rows containing data
   values. Each row has its set of column data values enclosed
   by parentheses '(' and ')'. Each row contains the same
   number of column values. Any or all of these columns may
   have different data types. For this case the <data_type>
   argument is either a list of data types (one for each
   column), or a single data type. If it is a single data
   type then this type shall be applied to all of the columns
   in each row.
9) Description is optional.
Reserved Parameters:
The model parameter file must have a sub-tree with the
heading 'Reserved_Parameters'. This sub-tree shall contain
```

```
all the reserved parameters for the model.
```

The following reserved parameters are used by the EDA tool and are required if the [Algorithmic Model] keyword is present. The entries following the reserved parameter names determine their usage, type and value. Their value may be defined using either Default or Value but not both. Description is optional.

AMI_Version:

AMI_Version is of format Value, Type String and Usage Info that specifies the version of the AMI modeling language.

This parameter is required in the .ami parameter files of AMI models which are written in compliance with the IBIS Version 5.1 or later specification(s), but it is not allowed in the .ami parameter files of AMI models which are written in compliance with the IBIS Version 5.0 specification. When required, this parameter must be the first parameter defined in the Reserved_Parameter branch of the .ami file.

The value of this parameter shall be "5.1" or greater for AMI models written in compliance with the IBIS Version 5.1 or later specifications. The absence of AMI_version indicates that the AMI model was written in compliance with the IBIS Version 5.0 specification.

The version numbers of .ibs files and AMI models do not have to match. The EDA tool is expected to execute the AMI model according to the rules of the specification which corresponds to its version number.

Example:

(AMI_Version (Value "5.1") (Usage Info)(Type String))

Init_Returns_Impulse:

Init_Returns_Impulse is of usage Info and type Boolean. It tells the EDA platform whether the AMI_Init function returns a modified impulse response. When this value is set to True, the model returns the convolution of the input impulse response with the impulse response of the equalization.

GetWave_Exists:

GetWave_Exists is of usage Info and type Boolean. It tells the EDA platform whether the "AMI_GetWave" function is implemented in this model. Note that if Init_Returns_Impulse is set to "False", then Getwave_Exists MUST be set to "True".

The following reserved parameters are optional. If the following parameters are not present, the values are assumed as "0".

Max_Init_Aggressors:

Max_Init_Aggressors is of usage Info and type Integer. It tells the EDA platform how many aggressor Impulse Responses the AMI_Init function is capable of processing.

Ignore_Bits:

Ignore_Bits is of usage Info and type Integer. It tells the EDA platform how long the time variant model takes to complete initialization. This parameter is meant for AMI_GetWave functions that model how equalization adapts to the input stream. The value in this field tells the EDA platform how many bits of the AMI_Getwave output should be ignored.

Tx-only reserved parameters:

Tx_Jitter and Tx_DCD

These reserved parameters only apply to Tx models. These parameters are optional; if the parameters are not specified, the values default to "no jitter specified in the model ("0" jitter).

Tx_Jitter:

Tx_Jitter can of Usage Info and Out and can be of Type Float or UI. It can be of Data Format Gaussian, Dual-Dirac, DjRj or Table. It tells the EDA platform how much jitter exists at the input to the transmitter's analog output buffer. Several different data formats are allowed as listed. Examples of Tx_Jitter declarations are:

(Tx_Jitter	(Usage Info)(Type Float)
	(Gaussian <mean> <sigma>))</sigma></mean>

- (Tx_Jitter (Usage Info)(Type Integer Float Float) (Table (Labels "Row_No" "Time" "Probability") (-5 -5e-12 le-10) (-4 -4e-12 3e-7) (-3 -3e-12 1e-4) (-2 -2e-12 1e-2) (-1 -1e-12 0.29) (0 0 0.4) 1e-12 0.29) (1 2e-12 1e-2) (2 3e-12 le-4) (3 4e-12 3e-7) (4 5e-12 1e-10))) (5

Tx_DCD:

Tx_DCD (Transmit Duty Cycle Distortion) can be of Usage Info and Out. It can be of Type Float and UI and can have Data Format of Value, Range and Corner. It tells the EDA platform the maximum percentage deviation of the duration of a transmitted pulse from the nominal pulse width. Example of TX_DCD declaration is:

(Tx_DCD (Usage Info)(Type Float)

Rx-only reserved parameters:

Rx_Clock_PDF and Rx_Receiver_Sensitivity

These reserved parameters only apply to Rx models. These parameters are optional; if the parameters are not specified, the values default to "0".

Rx_Clock_PDF:

Rx_Clock_PDF can be of Usage Info and Out and of Type Float and UI and of Data Format Gaussian, Dual-Dirac, DjRj or Table. Rx_Clock_PDF tells the EDA platform the Probability Density Function of the recovered clock. Several different data formats are allowed as listed. Examples of Rx_Clock_PDF declarations are:

(Rx_Clock_PDF (Usage Info)(Type Float) (Gaussian <mean> <sigma>)) (Rx_Clock_PDF (Usage Info)(Type Float) (Dual-Dirac <mean> <mean> <sigma>)) (Rx Clock PDF (Usage Info)(Type Float) (DjRj <minDj> <maxDj> <sigma>)) (Rx_Clock_PDF (Usage Info)(Type Integer Float Float) (Table (Labels "Row_No" "Time" "Probability") (-5 -5e-12 1e-10) (-4 -4e-12 3e-7) (-3 -3e-12 1e-4) (-2 -2e-12 1e-2) (-1 -1e-12 0.29)(0) 0 0.4) 1e-12 0.29) (1 2e-12 1e-2) (2 3e-12 le-4) (3 4e-12 3e-7) (4 (5 5e-12 1e-10)))

Rx_Receiver_Sensitivity:

Rx_Receiver_Sensitivity can be of Usage Info and Out and of Type Float and of Data Format Value, Range and Corner. Rx_Receiver_Sensitivity tells the EDA platform the voltage needed at the receiver data decision point to ensure proper sampling of the equalized signal. In this example, 100 mV (above +100 mV or below -100 mV) is needed to ensure the signal is sampled correctly. Examples of Rx_Receiver_Sensitivity declarations are:

The general rules, allowed usage and a brief summary of the data types and data formats allowed for each reserved parameter is presented in the following tables.

	+	l Rules	+ בווב	owed Usage
		Kuics		
Reserved Parameter	Required	d Default	Info +	In Out InOut
AMI Version (1)	Yes		x I	
Init_Returns_Impulse	Yes		X	
GetWave_Exists	Yes		X	
Use_Init_Output (2)	No No	True	X	
Ignore_Bits	No	0	X	
Max_Init_Aggressors	No	0	X	
Tx_Jitter	No	No Jitter	X	Х
Tx_DCD	No	0	X	Х
Rx_Receiver_Sensitivity	No	0	X	Х
Rx_Clock_PDF	No	Clock Centered	X	Х
+Table 1: General Rules and (1) Required for 1 reserved paran (2) Illegal for Ve	IBIS Vers: meter, and	ion 5.1 and above d illegal for IB	e as th	e first

			Data Typ	pe	
Reserved Parameter	Float	UI	 Integer +	9	Boolean
AMI_Version (1)	++			х Х	
Init_Returns_Impulse	ĺ				Х
GetWave_Exists	İ				Х
Use_Init_Output (2)					Х
Ignore Bits			Х		
Max_Init_Aggressors			Х		
Tx_Jitter	X	Х			
Tx_DCD	X	Х			
Rx_Receiver_Sensitivity	X				
Rx_Clock_PDF	X	Х			

Table 2: Allowed Data Types for Reserved Parameters

.

- (1) Required for IBIS Version 5.1 and above as the first reserved parameter, and illegal for IBIS Version 5.0
- (2) Illegal for Version 5.1 and above

.

| Init_Returns_Impulse X SetWave_Exists X Jse_Init_Output (2) X Ignore_Bits X Max_Init_Aggressors X Ixa_Init_Aggressors X Ixa_Clock_DDD X X Ixa_Receiver_Sensitivity X X Ixa_Clock_PDF Ixa_Clock_PDF Ixa_Clock_PDF Ixa_Clock_PDF Ixa_Clock_PDF Ixa_Clock_PDF Ixa_Clock_PDF Ixa_Clock_PDF Ixa | $\begin{bmatrix} a & a & o & i & n & t & a & u & j & a \\ 1 & n & r & s & c & e & u & a & R & b \\ u & g & n & t & r & p & s & 1 & j & 1 \\ e & e & e & e & e & s & s & - & e \\ & r & m & i & D & & \\ & r & m & i & D & & \\ & r & n & n & r & & \\ & r & r & n & n & r & & \\ & r & r & r & r & & \\ & r & r$ | a a o i n t a u j a 1 n r s c e u a R b u g n t r p s 1 j 1 u g n t r p s i j 1 u g n t r m i j 1 i u i i i n n n r i <td< th=""><th>$\begin{array}{ c c c c c c c c c c c c c c c c c c c$</th><th>$\begin{array}{ c c c c c c c c c c c c c c c c c c c$</th><th>$\begin{array}{ c c c c c c c c c c c c c c c c c c c$</th><th>aaointauja1nrsceuaRbugntrps1j1eeelss-eiii<td< th=""><th>aaointauja1nrsceuaRbugntrps1j1eeelss-ermiDrmiDruuuunnnreuuutnnnrruuutuuu</th><th>aaointauja1nrsceuaRbugntrps1j1eeeess-eiiDiiDiiiiinnnriijii</th><th>$\begin{vmatrix} a & a & o & i & n & t & a & u & j & a \\ 1 & n & r & s & c & e & u & a & R & b \\ u & g & n & t & r & p & s & 1 & j & 1 \\ e & e & e & e & e & s & s & - & e \\ r & m & i & D & e & e & e & e & e & e & e & e & e$</th><th>aaointauja1nrsceuaRbugntrps1j1eeeess-eiinnnriDiiiinnnriijiii</th></td<><th>$\begin{array}{ c c c c c c c c c c c c c c c c c c c$</th><th>aaointauja1nrsceuaRbugntrps1j1eeeess-eugntrps1j1eeess-eeuunnnnruiversion (1)Xttauitttttauiversion (1)XttauitttttauiJitcoreXtttauJittaXXXttDCDtXXXttSAllowed Data Format for Reserved Parametersttt(1) Required for IBIS Version 5.1 and above as the first
reserved parameter, and illegal for IBIS Version 5.0t(2) Illegal for Version 5.1 and abovetttmatFloatUIIntegerStringBooleantXXXXXXgeXXXXXgeXXXXXgeXXXXXgeX</th><th>a a o i n t a u j a 1 n r s c e u a R b u g n t r p s 1 j 1 e e e e s s - e e u g n t r m i D i i u g n t r m n n r i i u i</th><th>a a o i n t a u j a 1 n r s c e u a R b u g n t r p s 1 j 1 e e e s s - e e a i j 1 e e e s s - e e a i</th><th>a a o i n t a u j a 1 n r s c e u a R b u g n t r p s 1 j 1 e e e e s s - e e u g n t r m i j 1 e e e e s s - e e u u n n n r e i i i i i i i i i i i i i i i i <</th><th>a a o i n t a u j a 1 n r s c e u a R b u g n t r p s 1 j 1 e e e e s s - e e u g n t r m i j 1 e e e e s s - e e u u u n n r u a i i u</th><th>a a o i n t a u j a 1 n r s c e u a R b u g n t r p s 1 j 1 e e e e s s - e e u g n t r m i j 1 e e e s s - e e i <td< th=""><th>a a o i n t a u j a 1 n r s c e u a R b u g n t r p s 1 j 1 e e e e s s - e e u g n t r m i j 1 e e e e s s - e e u u n n n r e i i i i i i i i i i i i i i u i <</th><th>a a o i
n t a u j a 1 n r s c e u a R b u g n t r p s 1 j 1 e e e e s s - e e u g n t r m i j 1 e e e e s s - e e u u u u n n r u <</th><th>a a o i n t a u j a 1 n r s c e u a R b u g n t r p s 1 j 1 e e e e s s - e e u g n t r m i j 1 e e e s s - e e i <td< th=""><th>a a o i n t a u j a 1 n r s c e u a R b u g n t r p s 1 j 1 e e e e s s - e e u g n t r m i j 1 e e e s s - e e a i i i u i <</th><th>a a o i n t a u j a 1 n r s c e u a R b u g n t r p s 1 j 1 e e e e s s - e u g n t r m i j 1 e e e e s s - e e u <</th><th>aaointauja1nrsceuaRbugntrps1j1eeeess-eugntrps1j1eeeess-eeugntrmnnreuiiiiiiiiiversion (1)Xiiiiiiitiiiiiiiiiversion (1)Xiiiiiiiversion (1)Xiiiiiiitiiiiiiiiiversion (1)XXXXiiiiversion (1)XXXXXXiiversion (1)XXXXXXiiversion (1)XXXXXXiiversion (1)XXXXXXiiversion (1)XXXXXiii<</th><th>aaointauja1nrsceuaRbugntrps1j1eeeess-eugntrps1j1eeeess-eugntrmij1uiiiiiiiiversion (1)XiiiiiiXave_ExistsXiiiiiiZnit_Output (2)XiiiiiYongestorsXiiiiiiNoteXXXiiiiiSitisXiiiiiiiNoteXXXXiiiiSitisXiiiiiiiSitisXXXXiiiiiterXXXiiiiiiteriXXXiiiiiteriXXXXiiiteri</th><th>a a o i n t a u j a 1 n r s c e u a R b u g n t r p s 1 j 1 e e e e s s - e u g n t r m i j 1 e e e e s i i i i i i u i u i <</th><th>a a o i n t a u j a 1 n r s c e u a R b u g n t r p s 1 j 1 e e e e s s - e e u g n t r m i j 1 e e e e s i <td< th=""><th>aaointauja1nrsceuaRbugntrps1j1eeess-eugntrps1j1eeess-eeurmiDreairuutteaiiryrnnnrraaversion (1)Xxxraaayrnttaaaayrnnnnraaversion (1)XxxxxxxReturns_ImpulseXxxxxxre_BitsXXXxxxxcotXXXXxxxcotXXXXxxxcotXXXXXxxcotyxxxxxxcotyyyyyyycotyyyyyyy<</th><th>aaointauja11nrsceuaRbugntrps1j1eeess-eai1iinnnnriiiiversion (1)XriiiiiiiXetexistsXiiiiiiiiNutNutiiiiiiiiVersion (1)XXXiiiiiXeeExistsXiiiiiiiiNutitterXXXiiiiiCDXXXXiiiiiiitterXXXXiiiiiiitterXXXXiiiiiiiitterXXXXXiiiiiiiitterXXXXXXiiiiiiiitterXXXXiiiii<t< th=""><th>aaointauja1nrsceuaRbugntrps1j1eeeeess-eermiDrraiieeeeeaiiiiinnnnriiiiiiiiiii/*iiiiiiii/*iiiiiiii/*iiiiiiii/*iiiiiiii/*iiiiiiii/*iiiiiiii/*iiiiiiii/*iiiiiiii/*iiiiiiii/*iiiiiiiiiiiiiiiiiiiiiiiiii<td< th=""><th>aaointauja1nrsceuaRbugntrps1j1eeess-eai-ugntrps1j1eeeesseai-urmnnnraaaaaversion (1)XrnnnraaaaVersion (1)XraaaaaaaaVersion (1)XraaaaaaaaVersion (1)XraaaaaaaaVersion (1)XraaaaaaaaVersion (1)XrraaaaaaaaVersion (1)XrrraaaaaaaVersion (1)XrrrraaaaaaaVersion (2)XXXXrraaaaaaaa</th></td<></th></t<><th>aaointauja1nrsceuaRbugntrps1j1eeeeess-eugntrps1j1eeeeeaiiiugnnnnraiuiiiiiiiiersion (1)XxxiaiiReturns_ImpulseXxiiiiiestistsXxiiiiiit_Output (2)Xiiiiie_BitsXiiiiiiit_adgressorsXiiiiiit_adgressorsXiiiiiit_adgressorsXXXiiiit_adgressorsXiiiiiit_adgressorsXXXiiiit_adgressorsXXXiiiit_adgressorsXXXiiiit_adgressorsiiiiii<</th><th>a a o i n t a u j a 1 n r s c e u a R b u g n t r p s 1 j 1 e e e e s s - e e u g n t r m i j 1 e e e e s s - e e u u n n n r a a a u</th><th>aaointauja1nrsceuaRbugntrps1j1eeess-eugntrps1j1eeess-eeaiiuinnnnriiiiiVersion (1)XriiiiiiiiiReturns_ImpulseXxriiiiiiiiReturns_ImpulseXxxriiiiiiiiReturns_ImpulseXxxxxxiii<</th><th>aaointauja1nrsceuaRbugntrps1j1eeeess-eipsipipiipeeeess-eiiiinnnriiiiiiiiii// ciiiiiii// ci<t< th=""><th>aaointauja1nrsceuaRbugntrps1j1eeeeess-eugntrps1j1eeeeeaiiiuinnnriiiersion (1)XxiiiiiReturns_ImpulseXxiiiive_ExistsXxiiiiinit_Output (2)XiiiiieelBitsXiiiiiiceiver_SensitivityXXXiiiceiver_SensitivityXXXiiiceiver_SensitivityXXXiiiiAllowedDataFormatforReservedParameters(1)Required for IBIS Version 5.1 and aboveiiiiiDataTypeiiiiiiDataTypeiiiiiiiiiiiiiiiii</th></t<><th>a a o i n t a u j a 1 n r s c e u a R b u g n t r p s 1 j 1 e e e e s s - e u g n t r p s 1 j 1 e e e s s - e e e e e e e a i <td< th=""><th>a a o i n t a
 u j a 1 n r s c e u a R b u g n t r p s 1 j 1 e e e e s s - e u g n t r m i j 1 e e e e a i i i i i i version (1) X X itt itt a i</th><th>a a o i n t a u j a 1 n r s c e u a R b u g n t r p s 1 j 1 u g n t r p s 1 j 1 u g n t r m i j 1 u g n t r m i j 1 u i <</th><th>a a o i n t a u j a 1 n r s c e u a R b u g n t r p s 1 j 1 e e e e e s s - e u g n t r m i j 1 e e e e s s - e e u i <</th><th>a a o i n t a u j a 1 n r s c e u a R b u g n t r p s 1 j 1 e e e e s s - e e u g n t r m i p s i u g n t r m i p i <td< th=""><th>a a o i n t a u j a 1 n r s c e u a R b u g n t r p s 1 j 1 e e e e s s - e e u g n t r m i j 1 e e e s s - e e e e e e e e i <td< th=""><th>a a o i n t a u j a 1 n r s c e u a R b u g n t r p s 1 j 1 e e e e s s - e e u g n t r m i p s i u g n t r m i p e e e i <td< th=""><th>a a o i n t a u j a 1 n r s c e u a R b u g n t r p s i j 1 e e e e s s - e e u g n t r m i j 1 e e e e s s - e e u u n n n r e i i i i i i i i i i i i i i i i <</th><th>a a o i n t a u j a 1 n r s c e u a R b u g n t r p s 1 j 1 e e e e s s - e e u g n t r m i j 1 e e e s s - e e i <td< th=""><th>a a o i n t a u j a 1 n r s c e u a R b u g n t r p s 1 j 1 e e e e s s - e e u g n t r m i j 1 e e e e s i <td< th=""><th>aaointauja1nrsceuaRbugntrps1j1eeeess-eugntrps1j1eeesss-eugntrmij1uiiiiiiiiiiiiiiiiiversion (1)XxiiiiigetexistsXiiiiiiinit_Output (2)Xiiiiiinit_AggressorsXiiiiiiterXXXiiiicelever_SensitivityXXXiiicelever_SensitivityXXXiiicelever_SensitivityXXXiiicelever_SensitivityXXXiiicelever_SensitivityXXXiiicelever_SensitivityXXiiiicelever_Sensitivityiiiiiicelever_Sensitivityi<td< th=""><th>a a o i n t a u j a 1 n r s c e u a R b u g n t r p s 1 j 1 e e e s s s - e u g n t r p s 1 j 1 e e e s s - e e a i <td< th=""><th>aaointauja1nrsceuaRbugntrps1j1eeeeess-eugntrps1j1eeeeess-eurmiDiiiiiVersion (1)XxriiiiiReturns_ImpulseXxxiiiiiave_ExistsXxiiiiiiReturns_ImpulseXxxiiiiiave_ExistsXxiiiiiiave_ExistsXxiiiiiiitterXXXiiiiice_BitsXXXXiiiiitterXXXiiiiiitterXXXiiiiiitterXXXiiiiiitterXXXiiiiitteri<!--</th--><th>aaointauja1nrsceuaRbugntrps1j1eeess-eeugntrps1j1eeess-eeugntrps1j1eess-eessiversion (1)Xriiiiiiigree ExistsXriiiiiiiiInit_Output
(2)XrrriiiiiiitterXXXrrriiiiiiitterXXXrrrriii<td< th=""><th>a a o i n t a u j a 1 n r s c e u a R b u g n t r p s 1 j 1 e e e s s - e e a i j 1 e e e s s - e e i i j i i j i</th></td<></th></th></td<></th></td<></th></td<></th></td<></th></td<></th></td<></th></td<></th></td<></th></th></th></td<></th></td<></th></td<></th></th></td<> | $ \begin{array}{ c c c c c c c c c c c c c c c c c c c$

 | $ \begin{array}{ c c c c c c c c c c c c c c c c c c c$
 | $ \begin{array}{ c c c c c c c c c c c c c c c c c c c$

 | aaointauja1nrsceuaRbugntrps1j1eeelss-eiii <td< th=""><th>aaointauja1nrsceuaRbugntrps1j1eeelss-ermiDrmiDruuuunnnreuuutnnnrruuutuuu</th><th>aaointauja1nrsceuaRbugntrps1j1eeeess-eiiDiiDiiiiinnnriijii</th><th>$\begin{vmatrix} a & a & o & i & n & t & a & u & j & a \\ 1 & n & r & s & c & e & u & a & R & b \\ u & g & n & t & r & p & s & 1 & j & 1 \\ e & e & e & e & e & s & s & - & e \\ r & m & i & D & e & e & e & e & e & e & e & e & e$</th><th>aaointauja1nrsceuaRbugntrps1j1eeeess-eiinnnriDiiiinnnriijiii</th></td<> <th>$\begin{array}{ c c c c c c c c c c c c c c c c c c c$</th> <th>aaointauja1nrsceuaRbugntrps1j1eeeess-eugntrps1j1eeess-eeuunnnnruiversion (1)Xttauitttttauiversion (1)XttauitttttauiJitcoreXtttauJittaXXXttDCDtXXXttSAllowed Data Format for Reserved Parametersttt(1) Required for IBIS Version 5.1 and above as the first
reserved parameter, and illegal for IBIS Version 5.0t(2) Illegal for Version 5.1 and abovetttmatFloatUIIntegerStringBooleantXXXXXXgeXXXXXgeXXXXXgeXXXXXgeX</th> <th>a a o i n t a u j a 1 n r s c e u a R b u g n t r p s 1 j 1 e e e e s s - e e u g n t r m i D i i u g n t r m n n r i i u i</th> <th>a a o i n t a u j a 1 n r s c e u a R b u g n t r p s 1 j 1 e e e s s - e e a i j 1 e e e s s - e e a i</th> <th>a a o i n t a u j a 1 n r s c e u a R b u g n t r p s 1 j 1 e e e e s s - e e u g n t r m i j 1 e e e e s s - e e u u n n n r e i i i i i i i i i i i i i i i i <</th> <th>a a o i n
t a u j a 1 n r s c e u a R b u g n t r p s 1 j 1 e e e e s s - e e u g n t r m i j 1 e e e e s s - e e u u u n n r u a i i u</th> <th>a a o i n t a u j a 1 n r s c e u a R b u g n t r p s 1 j 1 e e e e s s - e e u g n t r m i j 1 e e e s s - e e i <td< th=""><th>a a o i n t a u j a 1 n r s c e u a R b u g n t r p s 1 j 1 e e e e s s - e e u g n t r m i j 1 e e e e s s - e e u u n n n r e i i i i i i i i i i i i i i u i <</th><th>a a o i n t a u j a 1 n r s c e u a R b u g n t r p s 1 j 1 e e e e s s - e e u g n t r m i j 1 e e e e s s - e e u u u u n n r u <</th><th>a a o i n t a u j a 1 n r s c e u a R b u g n t r p s 1 j 1 e e e e s s - e e u g n t r m i j 1 e e e s s - e e i <td< th=""><th>a a o i n t a u j a 1 n r s c e u a R b u g n t r p s 1 j 1 e e e e s s - e e u g n t r m i j 1 e e e s s - e e a i i i u i <</th><th>a a o i n t a u j a 1 n r s c e u a R b u g n t r p s 1 j 1 e e e e s s - e u g n t r m i j 1 e e e e s s - e e u <</th><th>aaointauja1nrsceuaRbugntrps1j1eeeess-eugntrps1j1eeeess-eeugntrmnnreuiiiiiiiiiversion (1)Xiiiiiiitiiiiiiiiiversion (1)Xiiiiiiiversion (1)Xiiiiiiitiiiiiiiiiversion (1)XXXXiiiiversion (1)XXXXXXiiversion (1)XXXXXXiiversion (1)XXXXXXiiversion (1)XXXXXXiiversion (1)XXXXXiii<</th><th>aaointauja1nrsceuaRbugntrps1j1eeeess-eugntrps1j1eeeess-eugntrmij1uiiiiiiiiversion (1)XiiiiiiXave_ExistsXiiiiiiZnit_Output (2)XiiiiiYongestorsXiiiiiiNoteXXXiiiiiSitisXiiiiiiiNoteXXXXiiiiSitisXiiiiiiiSitisXXXXiiiiiterXXXiiiiiiteriXXXiiiiiteriXXXXiiiteri</th><th>a a o i n t a u j a 1 n r s c e u a R b u g n t r p s 1 j 1 e e e e s s - e u g n t r m i j 1 e e e e s i i i i i i u i u i <</th><th>a a o i n t a u j a 1 n r s c e u a R b u g n t r p s 1 j 1 e e e e s s - e e u g n t r m i j 1 e e e e s i <td< th=""><th>aaointauja1nrsceuaRbugntrps1j1eeess-eugntrps1j1eeess-eeurmiDreairuutteaiiryrnnnrraaversion (1)Xxxraaayrnttaaaayrnnnnraaversion (1)XxxxxxxReturns_ImpulseXxxxxxre_BitsXXXxxxxcotXXXXxxxcotXXXXxxxcotXXXXXxxcotyxxxxxxcotyyyyyyycotyyyyyyy<</th><th>aaointauja11nrsceuaRbugntrps1j1eeess-eai1iinnnnriiiiversion (1)XriiiiiiiXetexistsXiiiiiiiiNutNutiiiiiiiiVersion (1)XXXiiiiiXeeExistsXiiiiiiiiNutitterXXXiiiiiCDXXXXiiiiiiitterXXXXiiiiiiitterXXXXiiiiiiiitterXXXXXiiiiiiiitterXXXXXXiiiiiiiitterXXXXiiiii<t< th=""><th>aaointauja1nrsceuaRbugntrps1j1eeeeess-eermiDrraiieeeeeaiiiiinnnnriiiiiiiiiii/*iiiiiiii/*iiiiiiii/*iiiiiiii/*iiiiiiii/*iiiiiiii/*iiiiiiii/*iiiiiiii/*iiiiiiii/*iiiiiiii/*iiiiiiiiiiiiiiiiiiiiiiiiii<td< th=""><th>aaointauja1nrsceuaRbugntrps1j1eeess-eai-ugntrps1j1eeeesseai-urmnnnraaaaaversion (1)XrnnnraaaaVersion (1)XraaaaaaaaVersion (1)XraaaaaaaaVersion (1)XraaaaaaaaVersion (1)XraaaaaaaaVersion (1)XrraaaaaaaaVersion (1)XrrraaaaaaaVersion (1)XrrrraaaaaaaVersion (2)XXXXrraaaaaaaa</th></td<></th></t<><th>aaointauja1nrsceuaRbugntrps1j1eeeeess-eugntrps1j1eeeeeaiiiugnnnnraiuiiiiiiiiersion (1)XxxiaiiReturns_ImpulseXxiiiiiestistsXxiiiiiit_Output
(2)Xiiiiie_BitsXiiiiiiit_adgressorsXiiiiiit_adgressorsXiiiiiit_adgressorsXXXiiiit_adgressorsXiiiiiit_adgressorsXXXiiiit_adgressorsXXXiiiit_adgressorsXXXiiiit_adgressorsiiiiii<</th><th>a a o i n t a u j a 1 n r s c e u a R b u g n t r p s 1 j 1 e e e e s s - e e u g n t r m i j 1 e e e e s s - e e u u n n n r a a a u</th><th>aaointauja1nrsceuaRbugntrps1j1eeess-eugntrps1j1eeess-eeaiiuinnnnriiiiiVersion (1)XriiiiiiiiiReturns_ImpulseXxriiiiiiiiReturns_ImpulseXxxriiiiiiiiReturns_ImpulseXxxxxxiii<</th><th>aaointauja1nrsceuaRbugntrps1j1eeeess-eipsipipiipeeeess-eiiiinnnriiiiiiiiii// ciiiiiii// ci<t< th=""><th>aaointauja1nrsceuaRbugntrps1j1eeeeess-eugntrps1j1eeeeeaiiiuinnnriiiersion (1)XxiiiiiReturns_ImpulseXxiiiive_ExistsXxiiiiinit_Output (2)XiiiiieelBitsXiiiiiiceiver_SensitivityXXXiiiceiver_SensitivityXXXiiiceiver_SensitivityXXXiiiiAllowedDataFormatforReservedParameters(1)Required for IBIS Version 5.1 and aboveiiiiiDataTypeiiiiiiDataTypeiiiiiiiiiiiiiiiii</th></t<><th>a a o i n t a u j a 1 n r s c e u a R b u g n t r p s 1 j 1 e e e e s s - e u g n t r p s 1 j 1 e e e s s - e e e e e e e a i <td< th=""><th>a a o i n t a u j a 1 n r s c e u a R b u g n t r p s 1 j 1 e e e e s s - e u g n t r m i j 1 e e e e a i i i i i i version (1) X X itt itt a i</th><th>a a o i n t a u j a 1 n r s c e u a R b u g n t r p s 1 j 1 u g n t r p s 1 j 1 u g n t r m i j 1 u g n t r m i j 1 u i <</th><th>a a o i n t a u j a 1 n r s c e u a R b u g n t r p s 1 j 1 e e e e e s s - e u g n t r m i j 1 e e e e s s - e e u i <</th><th>a a o i n t a u j a 1 n r s c e u a R b u g n t r p s 1 j 1 e e e e s s - e e u g n t r m i p s i u g n t r m i p i <td< th=""><th>a a o i n t a u j a 1 n r s c e u a R b u g n t r p s 1 j 1 e e e e s s - e e u g n t r m i j 1 e e e s s - e e e e e e e e i <td< th=""><th>a a o i n t a u j a 1 n r s c e u a R b u g n t r p s 1 j 1 e e e e s s - e e u g n t r m i p s i u g n t r m i p e e e i <td< th=""><th>a a o i n t a u j a 1 n r s c e u a R b u g n t r p s i j 1 e e e e s s - e e u g n t r m i j 1 e e e e s s - e e u u n n n r e i i i i i i i i i i i i i i i i <</th><th>a a o i n t a u j a 1 n r s c e u a R b u g n t r p s 1 j 1 e e e e s s - e e u g n t r m i j 1 e e e s s - e e i
 i i i i i i i i i i i i i i i <td< th=""><th>a a o i n t a u j a 1 n r s c e u a R b u g n t r p s 1 j 1 e e e e s s - e e u g n t r m i j 1 e e e e s i <td< th=""><th>aaointauja1nrsceuaRbugntrps1j1eeeess-eugntrps1j1eeesss-eugntrmij1uiiiiiiiiiiiiiiiiiversion (1)XxiiiiigetexistsXiiiiiiinit_Output (2)Xiiiiiinit_AggressorsXiiiiiiterXXXiiiicelever_SensitivityXXXiiicelever_SensitivityXXXiiicelever_SensitivityXXXiiicelever_SensitivityXXXiiicelever_SensitivityXXXiiicelever_SensitivityXXiiiicelever_Sensitivityiiiiiicelever_Sensitivityi<td< th=""><th>a a o i n t a u j a 1 n r s c e u a R b u g n t r p s 1 j 1 e e e s s s - e u g n t r p s 1 j 1 e e e s s - e e a i <td< th=""><th>aaointauja1nrsceuaRbugntrps1j1eeeeess-eugntrps1j1eeeeess-eurmiDiiiiiVersion (1)XxriiiiiReturns_ImpulseXxxiiiiiave_ExistsXxiiiiiiReturns_ImpulseXxxiiiiiave_ExistsXxiiiiiiave_ExistsXxiiiiiiitterXXXiiiiice_BitsXXXXiiiiitterXXXiiiiiitterXXXiiiiiitterXXXiiiiiitterXXXiiiiitteri<!--</th--><th>aaointauja1nrsceuaRbugntrps1j1eeess-eeugntrps1j1eeess-eeugntrps1j1eess-eessiversion (1)Xriiiiiiigree ExistsXriiiiiiiiInit_Output (2)XrrriiiiiiitterXXXrrriiiiiiitterXXXrrrriii<td< th=""><th>a a o i n t a u j a 1 n r s c e u a R b u g n t r p s 1 j 1 e e e s s - e e a i j 1 e e e s s - e e i i j i i j i</th></td<></th></th></td<></th></td<></th></td<></th></td<></th></td<></th></td<></th></td<></th></td<></th></th></th></td<></th></td<></th></td<></th> | aaointauja1nrsceuaRbugntrps1j1eeelss-ermiDrmiDruuuunnnreuuutnnnrruuutuuu

 | aaointauja1nrsceuaRbugntrps1j1eeeess-eiiDiiDiiiiinnnriijii
 | $ \begin{vmatrix} a & a & o & i & n & t & a & u & j & a \\ 1 & n & r & s & c & e & u & a & R & b \\ u & g & n & t & r & p & s & 1 & j & 1 \\ e & e & e & e & e & s & s & - & e \\ r & m & i & D & e & e & e & e & e & e & e & e & e$

 | aaointauja1nrsceuaRbugntrps1j1eeeess-eiinnnriDiiiinnnriijiii
 | $ \begin{array}{ c c c c c c c c c c c c c c c c c c c$ | aaointauja1nrsceuaRbugntrps1j1eeeess-eugntrps1j1eeess-eeuunnnnruiversion (1)Xttauitttttauiversion (1)XttauitttttauiJitcoreXtttauJittaXXXttDCDtXXXttSAllowed Data Format for Reserved Parametersttt(1) Required for IBIS Version 5.1 and above as the first
reserved parameter, and illegal for IBIS Version 5.0t(2) Illegal for Version 5.1 and abovetttmatFloatUIIntegerStringBooleantXXXXXXgeXXXXXgeXXXXXgeXXXXXgeX | a a o i n t a u j a 1 n r s c e u a R b u g n t r p s 1 j 1 e e e e s s - e e u g n t r m i D i i u g n t r m n n r i i u i | a a o i n t a u j a 1 n r s c e u a R b u g n t r p s 1 j 1 e e e s s - e e a i j 1 e e e s s - e e a i
 i i | a a o i n t a u j a 1 n r s c e u a R b u g n t r p s 1 j 1 e e e e s s - e e u g n t r m i j 1 e e e e s s - e e u u n n n r e i i i i i i i i i i i i i i i i < | a a o i n t a u j a 1 n r s c e u a R b u g n t r p s 1 j 1 e e e e s s - e e u g n t r m i j 1 e e e e s s - e e u u u n n r u a i i u | a a o i n t a u j a 1 n r s c e u a R b u g n t r p s 1 j 1 e e e e s s - e e u g n t r m i j 1 e e e s s - e e i <td< th=""><th>a a o i n t a u j a 1 n r s c e u a R b u g n t r p s 1 j 1 e e e e s s - e e u g n t r m i j 1 e e e e s s - e e u u n n n r e i i i i i i i i i i i i i i u i <</th><th>a a o i n t a u j a 1 n r s c e u a R b u g n t r p s 1 j 1 e e e e s s - e e u g n t r m i j 1 e e e e s s - e e u u u u n n r u <</th><th>a a o i n t a u j a 1 n r s c e u a R b u g n t r p s 1 j 1 e e e e s s - e e u g n t r m i j 1 e e e s s - e e i <td< th=""><th>a a o i n t a u j a 1 n r s c e u a R b u g n t r p s 1 j 1 e e e e s s - e e u g n t r m i j 1 e e e s s - e e a i i i u i <</th><th>a a o i n t a u j a 1 n r s c e u a R b u g n t r p s 1 j 1 e e e e s s - e u g n t r m i j 1 e e e e s s - e e u <</th><th>aaointauja1nrsceuaRbugntrps1j1eeeess-eugntrps1j1eeeess-eeugntrmnnreuiiiiiiiiiversion (1)Xiiiiiiitiiiiiiiiiversion (1)Xiiiiiiiversion (1)Xiiiiiiitiiiiiiiiiversion (1)XXXXiiiiversion (1)XXXXXXiiversion (1)XXXXXXiiversion (1)XXXXXXiiversion (1)XXXXXXiiversion (1)XXXXXiii<</th><th>aaointauja1nrsceuaRbugntrps1j1eeeess-eugntrps1j1eeeess-eugntrmij1uiiiiiiiiversion (1)XiiiiiiXave_ExistsXiiiiiiZnit_Output (2)XiiiiiYongestorsXiiiiiiNoteXXXiiiiiSitisXiiiiiiiNoteXXXXiiiiSitisXiiiiiiiSitisXXXXiiiiiterXXXiiiiiiteriXXXiiiiiteriXXXXiiiteri</th><th>a a o i n t a u j a 1 n r s c e u a R b u g n t r p s 1 j 1 e e e e s s - e u g n t r m i j 1 e e e e s i i i i i i u i u i <</th><th>a a
o i n t a u j a 1 n r s c e u a R b u g n t r p s 1 j 1 e e e e s s - e e u g n t r m i j 1 e e e e s i <td< th=""><th>aaointauja1nrsceuaRbugntrps1j1eeess-eugntrps1j1eeess-eeurmiDreairuutteaiiryrnnnrraaversion (1)Xxxraaayrnttaaaayrnnnnraaversion (1)XxxxxxxReturns_ImpulseXxxxxxre_BitsXXXxxxxcotXXXXxxxcotXXXXxxxcotXXXXXxxcotyxxxxxxcotyyyyyyycotyyyyyyy<</th><th>aaointauja11nrsceuaRbugntrps1j1eeess-eai1iinnnnriiiiversion (1)XriiiiiiiXetexistsXiiiiiiiiNutNutiiiiiiiiVersion (1)XXXiiiiiXeeExistsXiiiiiiiiNutitterXXXiiiiiCDXXXXiiiiiiitterXXXXiiiiiiitterXXXXiiiiiiiitterXXXXXiiiiiiiitterXXXXXXiiiiiiiitterXXXXiiiii<t< th=""><th>aaointauja1nrsceuaRbugntrps1j1eeeeess-eermiDrraiieeeeeaiiiiinnnnriiiiiiiiiii/*iiiiiiii/*iiiiiiii/*iiiiiiii/*iiiiiiii/*iiiiiiii/*iiiiiiii/*iiiiiiii/*iiiiiiii/*iiiiiiii/*iiiiiiiiiiiiiiiiiiiiiiiiii<td< th=""><th>aaointauja1nrsceuaRbugntrps1j1eeess-eai-ugntrps1j1eeeesseai-urmnnnraaaaaversion (1)XrnnnraaaaVersion (1)XraaaaaaaaVersion (1)XraaaaaaaaVersion (1)XraaaaaaaaVersion (1)XraaaaaaaaVersion (1)XrraaaaaaaaVersion (1)XrrraaaaaaaVersion (1)XrrrraaaaaaaVersion (2)XXXXrraaaaaaaa</th></td<></th></t<><th>aaointauja1nrsceuaRbugntrps1j1eeeeess-eugntrps1j1eeeeeaiiiugnnnnraiuiiiiiiiiersion (1)XxxiaiiReturns_ImpulseXxiiiiiestistsXxiiiiiit_Output (2)Xiiiiie_BitsXiiiiiiit_adgressorsXiiiiiit_adgressorsXiiiiiit_adgressorsXXXiiiit_adgressorsXiiiiiit_adgressorsXXXiiiit_adgressorsXXXiiiit_adgressorsXXXiiiit_adgressorsiiiiii<</th><th>a a o i n t a u j a 1 n r s c e u a R b u g n t r p s 1 j 1 e e e e s s - e e u g n t r m i j 1 e e e e s s - e e u u n n n r a a a u</th><th>aaointauja1nrsceuaRbugntrps1j1eeess-eugntrps1j1eeess-eeaiiuinnnnriiiiiVersion (1)XriiiiiiiiiReturns_ImpulseXxriiiiiiiiReturns_ImpulseXxxriiiiiiiiReturns_ImpulseXxxxxxiii<</th><th>aaointauja1nrsceuaRbugntrps1j1eeeess-eipsipipiipeeeess-eiiiinnnriiiiiiiiii// ciiiiiii// ci<t< th=""><th>aaointauja1nrsceuaRbugntrps1j1eeeeess-eugntrps1j1eeeeeaiiiuinnnriiiersion (1)XxiiiiiReturns_ImpulseXxiiiive_ExistsXxiiiiinit_Output (2)XiiiiieelBitsXiiiiiiceiver_SensitivityXXXiiiceiver_SensitivityXXXiiiceiver_SensitivityXXXiiiiAllowedDataFormatforReservedParameters(1)Required for IBIS Version 5.1 and aboveiiiiiDataTypeiiiiiiDataTypeiiiiiiiiiiiiiiiii</th></t<><th>a a o i n t a u j a 1 n r s c e u a R b u g n t r p s 1 j 1 e e e e s s - e u g n t r p s 1 j 1 e e e s s - e e e e e e e a i <td< th=""><th>a a o i n t a u j a 1 n r s c e u a R b u g n t r p s 1 j 1 e e e e s s - e u g n t r m i j 1 e e e e a i i i i i i version (1) X X itt itt a i</th><th>a a o i n t a u j a 1 n r s c e u a R b u g n t r p s 1 j 1 u g n t r p s 1 j 1 u g n t r m i j 1 u g n t r m i j 1 u i <</th><th>a a o i n t a u j a 1 n r s c e u a R b u g n t r p s 1 j 1 e e e e e s s - e u g n t r m i j 1 e e e e s s - e e u i <</th><th>a a o i n t a u j a 1 n r s c e u a R b u g n t r p s 1 j 1 e e e e s s - e e u g n t r m i p s i u g n t r m i p i <td< th=""><th>a a o i n t a u j a 1 n r s c e u a R b u g n t r p s 1 j 1 e e e e s s - e e u g n t r m i j 1 e e e s s - e e e e e e e e i <td< th=""><th>a a o i n t a u j a 1 n r s c e u a R b u g n t r p s 1 j 1 e e e e s s - e e u g n t r m i p s i u g n t r m i p e e e i i i i i i i i i i i
 i <td< th=""><th>a a o i n t a u j a 1 n r s c e u a R b u g n t r p s i j 1 e e e e s s - e e u g n t r m i j 1 e e e e s s - e e u u n n n r e i i i i i i i i i i i i i i i i <</th><th>a a o i n t a u j a 1 n r s c e u a R b u g n t r p s 1 j 1 e e e e s s - e e u g n t r m i j 1 e e e s s - e e i <td< th=""><th>a a o i n t a u j a 1 n r s c e u a R b u g n t r p s 1 j 1 e e e e s s - e e u g n t r m i j 1 e e e e s i <td< th=""><th>aaointauja1nrsceuaRbugntrps1j1eeeess-eugntrps1j1eeesss-eugntrmij1uiiiiiiiiiiiiiiiiiversion (1)XxiiiiigetexistsXiiiiiiinit_Output (2)Xiiiiiinit_AggressorsXiiiiiiterXXXiiiicelever_SensitivityXXXiiicelever_SensitivityXXXiiicelever_SensitivityXXXiiicelever_SensitivityXXXiiicelever_SensitivityXXXiiicelever_SensitivityXXiiiicelever_Sensitivityiiiiiicelever_Sensitivityi<td< th=""><th>a a o i n t a u j a 1 n r s c e u a R b u g n t r p s 1 j 1 e e e s s s - e u g n t r p s 1 j 1 e e e s s - e e a i <td< th=""><th>aaointauja1nrsceuaRbugntrps1j1eeeeess-eugntrps1j1eeeeess-eurmiDiiiiiVersion (1)XxriiiiiReturns_ImpulseXxxiiiiiave_ExistsXxiiiiiiReturns_ImpulseXxxiiiiiave_ExistsXxiiiiiiave_ExistsXxiiiiiiitterXXXiiiiice_BitsXXXXiiiiitterXXXiiiiiitterXXXiiiiiitterXXXiiiiiitterXXXiiiiitteri<!--</th--><th>aaointauja1nrsceuaRbugntrps1j1eeess-eeugntrps1j1eeess-eeugntrps1j1eess-eessiversion (1)Xriiiiiiigree ExistsXriiiiiiiiInit_Output (2)XrrriiiiiiitterXXXrrriiiiiiitterXXXrrrriii<td< th=""><th>a a o i n t a u j a 1 n r s c e u a R b u g n t r p s 1 j 1 e e e s s - e e a i j 1 e e e s s - e e i i j i i j i</th></td<></th></th></td<></th></td<></th></td<></th></td<></th></td<></th></td<></th></td<></th></td<></th></th></th></td<></th></td<></th></td<> | a a o i n t a u j a 1 n r s c e u a R b u g n t r p s 1 j 1 e e e e s s - e e u g n t r m i j 1 e e e e s s - e e u u n n n r e i i i i i i i i i i i i i i u i < | a a o i n t a u j a 1 n r s c e u a R b u g n t r p s 1 j 1 e e e e s s - e e u g n t r m i j 1 e e e e s s - e e u u u u n n r u < | a a o i n t a u j a 1 n r s c e u a R b u g n t r p s 1 j 1 e e e e s s - e e u g n t r m i j 1 e e e s s - e e i <td< th=""><th>a a o i n t a u j a 1 n r s c e u a R b u g n t r p s 1 j 1 e e e e s s - e e u g n t r m i j 1 e e e s s - e e a i i i u i
 i <</th><th>a a o i n t a u j a 1 n r s c e u a R b u g n t r p s 1 j 1 e e e e s s - e u g n t r m i j 1 e e e e s s - e e u <</th><th>aaointauja1nrsceuaRbugntrps1j1eeeess-eugntrps1j1eeeess-eeugntrmnnreuiiiiiiiiiversion (1)Xiiiiiiitiiiiiiiiiversion (1)Xiiiiiiiversion (1)Xiiiiiiitiiiiiiiiiversion (1)XXXXiiiiversion (1)XXXXXXiiversion (1)XXXXXXiiversion (1)XXXXXXiiversion (1)XXXXXXiiversion (1)XXXXXiii<</th><th>aaointauja1nrsceuaRbugntrps1j1eeeess-eugntrps1j1eeeess-eugntrmij1uiiiiiiiiversion (1)XiiiiiiXave_ExistsXiiiiiiZnit_Output (2)XiiiiiYongestorsXiiiiiiNoteXXXiiiiiSitisXiiiiiiiNoteXXXXiiiiSitisXiiiiiiiSitisXXXXiiiiiterXXXiiiiiiteriXXXiiiiiteriXXXXiiiteri</th><th>a a o i n t a u j a 1 n r s c e u a R b u g n t r p s 1 j 1 e e e e s s - e u g n t r m i j 1 e e e e s i i i i i i u i u i <</th><th>a a o i n t a u j a 1 n r s c e u a R b u g n t r p s 1 j 1 e e e e s s - e e u g n t r m i j 1 e e e e s i <td< th=""><th>aaointauja1nrsceuaRbugntrps1j1eeess-eugntrps1j1eeess-eeurmiDreairuutteaiiryrnnnrraaversion (1)Xxxraaayrnttaaaayrnnnnraaversion (1)XxxxxxxReturns_ImpulseXxxxxxre_BitsXXXxxxxcotXXXXxxxcotXXXXxxxcotXXXXXxxcotyxxxxxxcotyyyyyyycotyyyyyyy<</th><th>aaointauja11nrsceuaRbugntrps1j1eeess-eai1iinnnnriiiiversion (1)XriiiiiiiXetexistsXiiiiiiiiNutNutiiiiiiiiVersion (1)XXXiiiiiXeeExistsXiiiiiiiiNutitterXXXiiiiiCDXXXXiiiiiiitterXXXXiiiiiiitterXXXXiiiiiiiitterXXXXXiiiiiiiitterXXXXXXiiiiiiiitterXXXXiiiii<t< th=""><th>aaointauja1nrsceuaRbugntrps1j1eeeeess-eermiDrraiieeeeeaiiiiinnnnriiiiiiiiiii/*iiiiiiii/*iiiiiiii/*iiiiiiii/*iiiiiiii/*iiiiiiii/*iiiiiiii/*iiiiiiii/*iiiiiiii/*iiiiiiii/*iiiiiiiiiiiiiiiiiiiiiiiiii<td< th=""><th>aaointauja1nrsceuaRbugntrps1j1eeess-eai-ugntrps1j1eeeesseai-urmnnnraaaaaversion (1)XrnnnraaaaVersion (1)XraaaaaaaaVersion (1)XraaaaaaaaVersion (1)XraaaaaaaaVersion (1)XraaaaaaaaVersion (1)XrraaaaaaaaVersion (1)XrrraaaaaaaVersion (1)XrrrraaaaaaaVersion (2)XXXXrraaaaaaaa</th></td<></th></t<><th>aaointauja1nrsceuaRbugntrps1j1eeeeess-eugntrps1j1eeeeeaiiiugnnnnraiuiiiiiiiiersion (1)XxxiaiiReturns_ImpulseXxiiiiiestistsXxiiiiiit_Output (2)Xiiiiie_BitsXiiiiiiit_adgressorsXiiiiiit_adgressorsXiiiiiit_adgressorsXXXiiiit_adgressorsXiiiiiit_adgressorsXXXiiiit_adgressorsXXXiiiit_adgressorsXXXiiiit_adgressorsiiiiii<</th><th>a a o i n t a u j a 1 n r s c e u a R b u g n t r p s 1 j 1 e e e e s s - e e u g n t r m i j 1 e e e e s s - e e u u n n n r a a a u</th><th>aaointauja1nrsceuaRbugntrps1j1eeess-eugntrps1j1eeess-eeaiiuinnnnriiiiiVersion (1)XriiiiiiiiiReturns_ImpulseXxriiiiiiiiReturns_ImpulseXxxriiiiiiiiReturns_ImpulseXxxxxxiii<</th><th>aaointauja1nrsceuaRbugntrps1j1eeeess-eipsipipiipeeeess-eiiiinnnriiiiiiiiii// ciiiiiii// ci<t< th=""><th>aaointauja1nrsceuaRbugntrps1j1eeeeess-eugntrps1j1eeeeeaiiiuinnnriiiersion (1)XxiiiiiReturns_ImpulseXxiiiive_ExistsXxiiiiinit_Output (2)XiiiiieelBitsXiiiiiiceiver_SensitivityXXXiiiceiver_SensitivityXXXiiiceiver_SensitivityXXXiiiiAllowedDataFormatforReservedParameters(1)Required for IBIS Version 5.1 and aboveiiiiiDataTypeiiiiiiDataTypeiiiiiiiiiiiiiiiii</th></t<><th>a a o i n t a u j a 1 n r s c e u a R b u g n t r p s 1 j 1 e e e e s s - e u g n t r p s 1 j 1 e e e s s - e e e e e e e a i <td< th=""><th>a a o i n t a u j a 1 n r s c e u a R b u g n t r p s 1 j 1 e e e e s s - e u g n t r m i j 1 e e e e a i i i i i i version (1) X X itt itt a i</th><th>a a o i n t a u j a 1 n r s c e u a R b u g n t r p s 1 j 1 u g n t r p s 1 j 1 u g n t r m i j 1 u g n t r m i j 1 u i <</th><th>a a o i n t a u j a 1 n r s c e u a R b u g n t r p s 1 j 1 e e e e e s s - e u g n t r m i j 1 e e e e s s - e e u i
 i i i i i i i i i i i i i i i <</th><th>a a o i n t a u j a 1 n r s c e u a R b u g n t r p s 1 j 1 e e e e s s - e e u g n t r m i p s i u g n t r m i p i <td< th=""><th>a a o i n t a u j a 1 n r s c e u a R b u g n t r p s 1 j 1 e e e e s s - e e u g n t r m i j 1 e e e s s - e e e e e e e e i <td< th=""><th>a a o i n t a u j a 1 n r s c e u a R b u g n t r p s 1 j 1 e e e e s s - e e u g n t r m i p s i u g n t r m i p e e e i <td< th=""><th>a a o i n t a u j a 1 n r s c e u a R b u g n t r p s i j 1 e e e e s s - e e u g n t r m i j 1 e e e e s s - e e u u n n n r e i i i i i i i i i i i i i i i i <</th><th>a a o i n t a u j a 1 n r s c e u a R b u g n t r p s 1 j 1 e e e e s s - e e u g n t r m i j 1 e e e s s - e e i <td< th=""><th>a a o i n t a u j a 1 n r s c e u a R b u g n t r p s 1 j 1 e e e e s s - e e u g n t r m i j 1 e e e e s i <td< th=""><th>aaointauja1nrsceuaRbugntrps1j1eeeess-eugntrps1j1eeesss-eugntrmij1uiiiiiiiiiiiiiiiiiversion (1)XxiiiiigetexistsXiiiiiiinit_Output (2)Xiiiiiinit_AggressorsXiiiiiiterXXXiiiicelever_SensitivityXXXiiicelever_SensitivityXXXiiicelever_SensitivityXXXiiicelever_SensitivityXXXiiicelever_SensitivityXXXiiicelever_SensitivityXXiiiicelever_Sensitivityiiiiiicelever_Sensitivityi<td< th=""><th>a a o i n t a u j a 1 n r s c e u a R b u g n t r p s 1 j 1 e e e s s s - e u g n t r p s 1 j 1 e e e s s - e e a i <td< th=""><th>aaointauja1nrsceuaRbugntrps1j1eeeeess-eugntrps1j1eeeeess-eurmiDiiiiiVersion (1)XxriiiiiReturns_ImpulseXxxiiiiiave_ExistsXxiiiiiiReturns_ImpulseXxxiiiiiave_ExistsXxiiiiiiave_ExistsXxiiiiiiitterXXXiiiiice_BitsXXXXiiiiitterXXXiiiiiitterXXXiiiiiitterXXXiiiiiitterXXXiiiiitteri<!--</th--><th>aaointauja1nrsceuaRbugntrps1j1eeess-eeugntrps1j1eeess-eeugntrps1j1eess-eessiversion (1)Xriiiiiiigree ExistsXriiiiiiiiInit_Output (2)XrrriiiiiiitterXXXrrriiiiiiitterXXXrrrriii<td< th=""><th>a a o i n t a u j a 1 n r s c e u a R b u g n t r p s 1 j 1 e e e s s - e e a i j 1 e e e s s - e e i i j i i j i</th></td<></th></th></td<></th></td<></th></td<></th></td<></th></td<></th></td<></th></td<></th></td<></th></th></th></td<></th></td<> | a a o i n t a u j a 1 n r s c e u a R b u g n t r p s 1 j 1 e e e e s s - e e u g n t r m i j 1 e e e s s - e e a i i i u i < | a a o i n t a u j a 1 n r s c e u a R b u g n t r p s 1 j 1 e e e e s s - e u g n
 t r m i j 1 e e e e s s - e e u < | aaointauja1nrsceuaRbugntrps1j1eeeess-eugntrps1j1eeeess-eeugntrmnnreuiiiiiiiiiversion (1)Xiiiiiiitiiiiiiiiiversion (1)Xiiiiiiiversion (1)Xiiiiiiitiiiiiiiiiversion (1)XXXXiiiiversion (1)XXXXXXiiversion (1)XXXXXXiiversion (1)XXXXXXiiversion (1)XXXXXXiiversion (1)XXXXXiii< | aaointauja1nrsceuaRbugntrps1j1eeeess-eugntrps1j1eeeess-eugntrmij1uiiiiiiiiversion (1)XiiiiiiXave_ExistsXiiiiiiZnit_Output (2)XiiiiiYongestorsXiiiiiiNoteXXXiiiiiSitisXiiiiiiiNoteXXXXiiiiSitisXiiiiiiiSitisXXXXiiiiiterXXXiiiiiiteriXXXiiiiiteriXXXXiiiteri | a a o i n t a u j a 1 n r s c e u a R b u g n t r p s 1 j 1 e e e e s s - e u g n t r m i j 1 e e e e s i i i i i i u i u i < | a a o i n t a u j a 1 n r s c e u a R b u g n t r p s 1 j 1 e e e e s s - e e u g n t r m i j 1 e e e e s i <td< th=""><th>aaointauja1nrsceuaRbugntrps1j1eeess-eugntrps1j1eeess-eeurmiDreairuutteaiiryrnnnrraaversion (1)Xxxraaayrnttaaaayrnnnnraaversion (1)XxxxxxxReturns_ImpulseXxxxxxre_BitsXXXxxxxcotXXXXxxxcotXXXXxxxcotXXXXXxxcotyxxxxxxcotyyyyyyycotyyyyyyy<</th><th>aaointauja11nrsceuaRbugntrps1j1eeess-eai1iinnnnriiiiversion (1)XriiiiiiiXetexistsXiiiiiiiiNutNutiiiiiiiiVersion (1)XXXiiiiiXeeExistsXiiiiiiiiNutitterXXXiiiiiCDXXXXiiiiiiitterXXXXiiiiiiitterXXXXiiiiiiiitterXXXXXiiiiiiiitterXXXXXXiiiiiiiitterXXXXiiiii<t< th=""><th>aaointauja1nrsceuaRbugntrps1j1eeeeess-eermiDrraiieeeeeaiiiiinnnnriiiiiiiiiii/*iiiiiiii/*iiiiiiii/*iiiiiiii/*iiiiiiii/*iiiiiiii/*iiiiiiii/*iiiiiiii/*iiiiiiii/*iiiiiiii/*iiiiiiiiiiiiiiiiiiiiiiiiii<td< th=""><th>aaointauja1nrsceuaRbugntrps1j1eeess-eai-ugntrps1j1eeeesseai-urmnnnraaaaaversion (1)XrnnnraaaaVersion (1)XraaaaaaaaVersion (1)XraaaaaaaaVersion (1)XraaaaaaaaVersion (1)XraaaaaaaaVersion (1)XrraaaaaaaaVersion (1)XrrraaaaaaaVersion (1)XrrrraaaaaaaVersion (2)XXXXrraaaaaaaa</th></td<></th></t<><th>aaointauja1nrsceuaRbugntrps1j1eeeeess-eugntrps1j1eeeeeaiiiugnnnnraiuiiiiiiiiersion (1)XxxiaiiReturns_ImpulseXxiiiiiestistsXxiiiiiit_Output (2)Xiiiiie_BitsXiiiiiiit_adgressorsXiiiiiit_adgressorsXiiiiiit_adgressorsXXXiiiit_adgressorsXiiiiiit_adgressorsXXXiiiit_adgressorsXXXiiiit_adgressorsXXXiiiit_adgressorsiiiiii<</th><th>a a o i n t a u j a 1 n r s c e u a R b u g n t r p s 1 j 1 e e e e s s - e e u g n t r m i j 1 e e e e s s - e e u u n n n r a a a u</th><th>aaointauja1nrsceuaRbugntrps1j1eeess-eugntrps1j1eeess-eeaiiuinnnnriiiiiVersion (1)XriiiiiiiiiReturns_ImpulseXxriiiiiiiiReturns_ImpulseXxxriiiiiiiiReturns_ImpulseXxxxxxiii<</th><th>aaointauja1nrsceuaRbugntrps1j1eeeess-eipsipipiipeeeess-eiiiinnnriiiiiiiiii// ciiiiiii// ci<t< th=""><th>aaointauja1nrsceuaRbugntrps1j1eeeeess-eugntrps1j1eeeeeaiiiuinnnriiiersion (1)XxiiiiiReturns_ImpulseXxiiiive_ExistsXxiiiiinit_Output (2)XiiiiieelBitsXiiiiiiceiver_SensitivityXXXiiiceiver_SensitivityXXXiiiceiver_SensitivityXXXiiiiAllowedDataFormatforReservedParameters(1)Required for IBIS Version 5.1 and aboveiiiiiDataTypeiiiiiiDataTypeiiiiiiiiiiiiiiiii</th></t<><th>a a o i n t a u j a 1 n r s c e u a R b u g n t r p s 1 j 1 e e e e s s - e u g n t r p s 1 j 1 e e e s s - e e e e e e e a i <td< th=""><th>a a o i n t a u j a 1 n r s c e u a R b u g n t r p s 1 j 1 e e e e s s - e u g n t r m i j 1 e e e e a i i i i i i version (1) X X itt itt a i</th><th>a a o i n t a u j a 1 n r s c e u a R b u g n t r p s 1 j 1 u g n t r p s 1 j 1 u g n t r m i j 1 u g n t
 r m i j 1 u i <</th><th>a a o i n t a u j a 1 n r s c e u a R b u g n t r p s 1 j 1 e e e e e s s - e u g n t r m i j 1 e e e e s s - e e u i <</th><th>a a o i n t a u j a 1 n r s c e u a R b u g n t r p s 1 j 1 e e e e s s - e e u g n t r m i p s i u g n t r m i p i <td< th=""><th>a a o i n t a u j a 1 n r s c e u a R b u g n t r p s 1 j 1 e e e e s s - e e u g n t r m i j 1 e e e s s - e e e e e e e e i <td< th=""><th>a a o i n t a u j a 1 n r s c e u a R b u g n t r p s 1 j 1 e e e e s s - e e u g n t r m i p s i u g n t r m i p e e e i <td< th=""><th>a a o i n t a u j a 1 n r s c e u a R b u g n t r p s i j 1 e e e e s s - e e u g n t r m i j 1 e e e e s s - e e u u n n n r e i i i i i i i i i i i i i i i i <</th><th>a a o i n t a u j a 1 n r s c e u a R b u g n t r p s 1 j 1 e e e e s s - e e u g n t r m i j 1 e e e s s - e e i <td< th=""><th>a a o i n t a u j a 1 n r s c e u a R b u g n t r p s 1 j 1 e e e e s s - e e u g n t r m i j 1 e e e e s i <td< th=""><th>aaointauja1nrsceuaRbugntrps1j1eeeess-eugntrps1j1eeesss-eugntrmij1uiiiiiiiiiiiiiiiiiversion (1)XxiiiiigetexistsXiiiiiiinit_Output (2)Xiiiiiinit_AggressorsXiiiiiiterXXXiiiicelever_SensitivityXXXiiicelever_SensitivityXXXiiicelever_SensitivityXXXiiicelever_SensitivityXXXiiicelever_SensitivityXXXiiicelever_SensitivityXXiiiicelever_Sensitivityiiiiiicelever_Sensitivityi<td< th=""><th>a a o i n t a u j a 1 n r s c e u a R b u g n t r p s 1 j 1 e e e s s s - e u g n t r p s 1 j 1 e e e s s - e e a i <td< th=""><th>aaointauja1nrsceuaRbugntrps1j1eeeeess-eugntrps1j1eeeeess-eurmiDiiiiiVersion (1)XxriiiiiReturns_ImpulseXxxiiiiiave_ExistsXxiiiiiiReturns_ImpulseXxxiiiiiave_ExistsXxiiiiiiave_ExistsXxiiiiiiitterXXXiiiiice_BitsXXXXiiiiitterXXXiiiiiitterXXXiiiiiitterXXXiiiiiitterXXXiiiiitteri<!--</th--><th>aaointauja1nrsceuaRbugntrps1j1eeess-eeugntrps1j1eeess-eeugntrps1j1eess-eessiversion (1)Xriiiiiiigree ExistsXriiiiiiiiInit_Output (2)XrrriiiiiiitterXXXrrriiiiiiitterXXXrrrriii<td< th=""><th>a a o i n t a u j a 1 n r s c e u a R b u g n t r p s 1 j 1 e e e s s - e e a i j 1 e e e s s - e e i i j i i j i</th></td<></th></th></td<></th></td<></th></td<></th></td<></th></td<></th></td<></th></td<></th></td<></th></th></th></td<> | aaointauja1nrsceuaRbugntrps1j1eeess-eugntrps1j1eeess-eeurmiDreairuutteaiiryrnnnrraaversion (1)Xxxraaayrnttaaaayrnnnnraaversion
(1)XxxxxxxReturns_ImpulseXxxxxxre_BitsXXXxxxxcotXXXXxxxcotXXXXxxxcotXXXXXxxcotyxxxxxxcotyyyyyyycotyyyyyyy< | aaointauja11nrsceuaRbugntrps1j1eeess-eai1iinnnnriiiiversion (1)XriiiiiiiXetexistsXiiiiiiiiNutNutiiiiiiiiVersion (1)XXXiiiiiXeeExistsXiiiiiiiiNutitterXXXiiiiiCDXXXXiiiiiiitterXXXXiiiiiiitterXXXXiiiiiiiitterXXXXXiiiiiiiitterXXXXXXiiiiiiiitterXXXXiiiii <t< th=""><th>aaointauja1nrsceuaRbugntrps1j1eeeeess-eermiDrraiieeeeeaiiiiinnnnriiiiiiiiiii/*iiiiiiii/*iiiiiiii/*iiiiiiii/*iiiiiiii/*iiiiiiii/*iiiiiiii/*iiiiiiii/*iiiiiiii/*iiiiiiii/*iiiiiiiiiiiiiiiiiiiiiiiiii<td< th=""><th>aaointauja1nrsceuaRbugntrps1j1eeess-eai-ugntrps1j1eeeesseai-urmnnnraaaaaversion (1)XrnnnraaaaVersion (1)XraaaaaaaaVersion (1)XraaaaaaaaVersion (1)XraaaaaaaaVersion (1)XraaaaaaaaVersion (1)XrraaaaaaaaVersion (1)XrrraaaaaaaVersion (1)XrrrraaaaaaaVersion (2)XXXXrraaaaaaaa</th></td<></th></t<> <th>aaointauja1nrsceuaRbugntrps1j1eeeeess-eugntrps1j1eeeeeaiiiugnnnnraiuiiiiiiiiersion (1)XxxiaiiReturns_ImpulseXxiiiiiestistsXxiiiiiit_Output (2)Xiiiiie_BitsXiiiiiiit_adgressorsXiiiiiit_adgressorsXiiiiiit_adgressorsXXXiiiit_adgressorsXiiiiiit_adgressorsXXXiiiit_adgressorsXXXiiiit_adgressorsXXXiiiit_adgressorsiiiiii<</th> <th>a a o i n t a u j a 1 n r s c e u a R b u g n t r p s 1 j 1 e e e e s s - e e u g n t r m i j 1 e e e e s s - e e u u n n n r a a a u</th> <th>aaointauja1nrsceuaRbugntrps1j1eeess-eugntrps1j1eeess-eeaiiuinnnnriiiiiVersion (1)XriiiiiiiiiReturns_ImpulseXxriiiiiiiiReturns_ImpulseXxxriiiiiiiiReturns_ImpulseXxxxxxiii<</th> <th>aaointauja1nrsceuaRbugntrps1j1eeeess-eipsipipiipeeeess-eiiiinnnriiiiiiiiii// ciiiiiii// ci<t< th=""><th>aaointauja1nrsceuaRbugntrps1j1eeeeess-eugntrps1j1eeeeeaiiiuinnnriiiersion (1)XxiiiiiReturns_ImpulseXxiiiive_ExistsXxiiiiinit_Output (2)XiiiiieelBitsXiiiiiiceiver_SensitivityXXXiiiceiver_SensitivityXXXiiiceiver_SensitivityXXXiiiiAllowedDataFormatforReservedParameters(1)Required for IBIS Version 5.1 and aboveiiiiiDataTypeiiiiiiDataTypeiiiiiiiiiiiiiiiii</th></t<><th>a a o i n t a u j a 1 n r s c e u a R b u g n t r p s 1 j 1 e e e e s s - e u g n t r p s 1 j 1 e e e s s - e e e e e e e a i <td< th=""><th>a a o i n t a u j a 1 n r s c e u a R b u g n t r p s 1 j 1 e e e e s s - e u g n t r m i j 1 e e e e a i i i i i i version (1) X X itt itt a i</th><th>a a o i n t a u j a 1 n r s c e u a R b u g n t r p s 1 j 1 u g n t r p s 1 j 1 u g n t r m i j 1 u g n t r m i j 1 u i <</th><th>a a o i n t a u j a 1 n r s c e u a R b u g n t r p s 1 j 1 e e e e e s s - e u g n t r m i j 1 e e e e s s - e e u i <</th><th>a a o i n t a u j a 1 n r s c e u a R b u g n t r p s 1 j 1 e e e e s s - e e u g n t r m i p s i u g n t r m i p i <td< th=""><th>a a o i n t a u j a 1 n r s c e u a R b u g n t r p s 1 j 1 e e e e s s - e e u g n t r m i j 1 e e e s s - e e e e e e e e i i i i i i i i i i i i i i
 i <td< th=""><th>a a o i n t a u j a 1 n r s c e u a R b u g n t r p s 1 j 1 e e e e s s - e e u g n t r m i p s i u g n t r m i p e e e i <td< th=""><th>a a o i n t a u j a 1 n r s c e u a R b u g n t r p s i j 1 e e e e s s - e e u g n t r m i j 1 e e e e s s - e e u u n n n r e i i i i i i i i i i i i i i i i <</th><th>a a o i n t a u j a 1 n r s c e u a R b u g n t r p s 1 j 1 e e e e s s - e e u g n t r m i j 1 e e e s s - e e i <td< th=""><th>a a o i n t a u j a 1 n r s c e u a R b u g n t r p s 1 j 1 e e e e s s - e e u g n t r m i j 1 e e e e s i <td< th=""><th>aaointauja1nrsceuaRbugntrps1j1eeeess-eugntrps1j1eeesss-eugntrmij1uiiiiiiiiiiiiiiiiiversion (1)XxiiiiigetexistsXiiiiiiinit_Output (2)Xiiiiiinit_AggressorsXiiiiiiterXXXiiiicelever_SensitivityXXXiiicelever_SensitivityXXXiiicelever_SensitivityXXXiiicelever_SensitivityXXXiiicelever_SensitivityXXXiiicelever_SensitivityXXiiiicelever_Sensitivityiiiiiicelever_Sensitivityi<td< th=""><th>a a o i n t a u j a 1 n r s c e u a R b u g n t r p s 1 j 1 e e e s s s - e u g n t r p s 1 j 1 e e e s s - e e a i <td< th=""><th>aaointauja1nrsceuaRbugntrps1j1eeeeess-eugntrps1j1eeeeess-eurmiDiiiiiVersion (1)XxriiiiiReturns_ImpulseXxxiiiiiave_ExistsXxiiiiiiReturns_ImpulseXxxiiiiiave_ExistsXxiiiiiiave_ExistsXxiiiiiiitterXXXiiiiice_BitsXXXXiiiiitterXXXiiiiiitterXXXiiiiiitterXXXiiiiiitterXXXiiiiitteri<!--</th--><th>aaointauja1nrsceuaRbugntrps1j1eeess-eeugntrps1j1eeess-eeugntrps1j1eess-eessiversion (1)Xriiiiiiigree ExistsXriiiiiiiiInit_Output (2)XrrriiiiiiitterXXXrrriiiiiiitterXXXrrrriii<td< th=""><th>a a o i n t a u j a 1 n r s c e u a R b u g n t r p s 1 j 1 e e e s s - e e a i j 1 e e e s s - e e i i j i i j i</th></td<></th></th></td<></th></td<></th></td<></th></td<></th></td<></th></td<></th></td<></th></td<></th></th> | aaointauja1nrsceuaRbugntrps1j1eeeeess-eermiDrraiieeeeeaiiiiinnnnriiiiiiiiiii/*iiiiiiii/*iiiiiiii/*iiiiiiii/*iiiiiiii/*iiiiiiii/*iiiiiiii/*iiiiiiii/*iiiiiiii/*iiiiiiii/*iiiiiiiiiiiiiiiiiiiiiiiiii <td< th=""><th>aaointauja1nrsceuaRbugntrps1j1eeess-eai-ugntrps1j1eeeesseai-urmnnnraaaaaversion (1)XrnnnraaaaVersion (1)XraaaaaaaaVersion (1)XraaaaaaaaVersion (1)XraaaaaaaaVersion (1)XraaaaaaaaVersion (1)XrraaaaaaaaVersion (1)XrrraaaaaaaVersion (1)XrrrraaaaaaaVersion (2)XXXXrraaaaaaaa</th></td<> | aaointauja1nrsceuaRbugntrps1j1eeess-eai-ugntrps1j1eeeesseai-urmnnnraaaaaversion (1)XrnnnraaaaVersion (1)XraaaaaaaaVersion (1)XraaaaaaaaVersion (1)XraaaaaaaaVersion (1)XraaaaaaaaVersion (1)XrraaaaaaaaVersion (1)XrrraaaaaaaVersion (1)XrrrraaaaaaaVersion (2)XXXXrraaaaaaaa | aaointauja1nrsceuaRbugntrps1j1eeeeess-eugntrps1j1eeeeeaiiiugnnnnraiuiiiiiiiiersion (1)XxxiaiiReturns_ImpulseXxiiiiiestistsXxiiiiiit_Output (2)Xiiiiie_BitsXiiiiiiit_adgressorsXiiiiiit_adgressorsXiiiiiit_adgressorsXXXiiiit_adgressorsXiiiiiit_adgressorsXXXiiiit_adgressorsXXXiiiit_adgressorsXXXiiiit_adgressorsiiiiii<
 | a a o i n t a u j a 1 n r s c e u a R b u g n t r p s 1 j 1 e e e e s s - e e u g n t r m i j 1 e e e e s s - e e u u n n n r a a a u
 | aaointauja1nrsceuaRbugntrps1j1eeess-eugntrps1j1eeess-eeaiiuinnnnriiiiiVersion (1)XriiiiiiiiiReturns_ImpulseXxriiiiiiiiReturns_ImpulseXxxriiiiiiiiReturns_ImpulseXxxxxxiii< | aaointauja1nrsceuaRbugntrps1j1eeeess-eipsipipiipeeeess-eiiiinnnriiiiiiiiii// ciiiiiii// ci <t< th=""><th>aaointauja1nrsceuaRbugntrps1j1eeeeess-eugntrps1j1eeeeeaiiiuinnnriiiersion (1)XxiiiiiReturns_ImpulseXxiiiive_ExistsXxiiiiinit_Output (2)XiiiiieelBitsXiiiiiiceiver_SensitivityXXXiiiceiver_SensitivityXXXiiiceiver_SensitivityXXXiiiiAllowedDataFormatforReservedParameters(1)Required for IBIS Version 5.1 and aboveiiiiiDataTypeiiiiiiDataTypeiiiiiiiiiiiiiiiii</th></t<> <th>a a o i n t a u j a 1 n r s c e u a R b u g n t r p s 1 j 1 e e e e s s - e u g n t r p s 1 j 1 e e e s s - e e e e e e e a i <td< th=""><th>a a o i n t a u j a 1 n r s c e u a R b u g n t r p s 1 j 1 e e e e s s - e u g n t r m i j 1 e e e e a i i i i i i version (1) X X itt itt a i</th><th>a a o i n t a u j a 1 n r s c e u a R b u g n t r p s 1 j 1 u g n t r p s 1 j 1 u g n t r m i j 1 u g n t r m i j 1 u i <</th><th>a a o i n t a u j a 1 n r s c e u a R b u g n t r p s 1 j 1 e e e e e s s - e u g n t r m i j 1 e e e e s s - e e u i <</th><th>a a o i n t a u j a 1 n r s c e u a R b u g n t r p s 1 j 1 e e e e s s - e e u g
 n t r m i p s i u g n t r m i p i <td< th=""><th>a a o i n t a u j a 1 n r s c e u a R b u g n t r p s 1 j 1 e e e e s s - e e u g n t r m i j 1 e e e s s - e e e e e e e e i <td< th=""><th>a a o i n t a u j a 1 n r s c e u a R b u g n t r p s 1 j 1 e e e e s s - e e u g n t r m i p s i u g n t r m i p e e e i <td< th=""><th>a a o i n t a u j a 1 n r s c e u a R b u g n t r p s i j 1 e e e e s s - e e u g n t r m i j 1 e e e e s s - e e u u n n n r e i i i i i i i i i i i i i i i i <</th><th>a a o i n t a u j a 1 n r s c e u a R b u g n t r p s 1 j 1 e e e e s s - e e u g n t r m i j 1 e e e s s - e e i <td< th=""><th>a a o i n t a u j a 1 n r s c e u a R b u g n t r p s 1 j 1 e e e e s s - e e u g n t r m i j 1 e e e e s i <td< th=""><th>aaointauja1nrsceuaRbugntrps1j1eeeess-eugntrps1j1eeesss-eugntrmij1uiiiiiiiiiiiiiiiiiversion (1)XxiiiiigetexistsXiiiiiiinit_Output (2)Xiiiiiinit_AggressorsXiiiiiiterXXXiiiicelever_SensitivityXXXiiicelever_SensitivityXXXiiicelever_SensitivityXXXiiicelever_SensitivityXXXiiicelever_SensitivityXXXiiicelever_SensitivityXXiiiicelever_Sensitivityiiiiiicelever_Sensitivityi<td< th=""><th>a a o i n t a u j a 1 n r s c e u a R b u g n t r p s 1 j 1 e e e s s s - e u g n t r p s 1 j 1 e e e s s - e e a i <td< th=""><th>aaointauja1nrsceuaRbugntrps1j1eeeeess-eugntrps1j1eeeeess-eurmiDiiiiiVersion (1)XxriiiiiReturns_ImpulseXxxiiiiiave_ExistsXxiiiiiiReturns_ImpulseXxxiiiiiave_ExistsXxiiiiiiave_ExistsXxiiiiiiitterXXXiiiiice_BitsXXXXiiiiitterXXXiiiiiitterXXXiiiiiitterXXXiiiiiitterXXXiiiiitteri<!--</th--><th>aaointauja1nrsceuaRbugntrps1j1eeess-eeugntrps1j1eeess-eeugntrps1j1eess-eessiversion (1)Xriiiiiiigree ExistsXriiiiiiiiInit_Output (2)XrrriiiiiiitterXXXrrriiiiiiitterXXXrrrriii<td< th=""><th>a a o i n t a u j a 1 n r s c e u a R b u g n t r p s 1 j 1 e e e s s - e e a i j 1 e e e s s - e e i i j i i j i</th></td<></th></th></td<></th></td<></th></td<></th></td<></th></td<></th></td<></th></td<></th></td<></th> | aaointauja1nrsceuaRbugntrps1j1eeeeess-eugntrps1j1eeeeeaiiiuinnnriiiersion (1)XxiiiiiReturns_ImpulseXxiiiive_ExistsXxiiiiinit_Output (2)XiiiiieelBitsXiiiiiiceiver_SensitivityXXXiiiceiver_SensitivityXXXiiiceiver_SensitivityXXXiiiiAllowedDataFormatforReservedParameters(1)Required for IBIS Version 5.1 and aboveiiiiiDataTypeiiiiiiDataTypeiiiiiiiiiiiiiiiii | a a o i n t a u j a 1 n r s c e u a R b u g n t r p s 1 j 1 e e e e s s - e u g n t r p s 1 j 1 e e e s s - e e e e e e e a i <td< th=""><th>a a o i n t a u j a 1 n r s c e u a R b u g n t r p s 1 j 1 e e e e s s - e u g n t r m i j 1 e e e e a i i i i i i version (1) X X itt itt a
 i i</th><th>a a o i n t a u j a 1 n r s c e u a R b u g n t r p s 1 j 1 u g n t r p s 1 j 1 u g n t r m i j 1 u g n t r m i j 1 u i <</th><th>a a o i n t a u j a 1 n r s c e u a R b u g n t r p s 1 j 1 e e e e e s s - e u g n t r m i j 1 e e e e s s - e e u i <</th><th>a a o i n t a u j a 1 n r s c e u a R b u g n t r p s 1 j 1 e e e e s s - e e u g n t r m i p s i u g n t r m i p i <td< th=""><th>a a o i n t a u j a 1 n r s c e u a R b u g n t r p s 1 j 1 e e e e s s - e e u g n t r m i j 1 e e e s s - e e e e e e e e i <td< th=""><th>a a o i n t a u j a 1 n r s c e u a R b u g n t r p s 1 j 1 e e e e s s - e e u g n t r m i p s i u g n t r m i p e e e i <td< th=""><th>a a o i n t a u j a 1 n r s c e u a R b u g n t r p s i j 1 e e e e s s - e e u g n t r m i j 1 e e e e s s - e e u u n n n r e i i i i i i i i i i i i i i i i <</th><th>a a o i n t a u j a 1 n r s c e u a R b u g n t r p s 1 j 1 e e e e s s - e e u g n t r m i j 1 e e e s s - e e i <td< th=""><th>a a o i n t a u j a 1 n r s c e u a R b u g n t r p s 1 j 1 e e e e s s - e e u g n t r m i j 1 e e e e s i <td< th=""><th>aaointauja1nrsceuaRbugntrps1j1eeeess-eugntrps1j1eeesss-eugntrmij1uiiiiiiiiiiiiiiiiiversion (1)XxiiiiigetexistsXiiiiiiinit_Output (2)Xiiiiiinit_AggressorsXiiiiiiterXXXiiiicelever_SensitivityXXXiiicelever_SensitivityXXXiiicelever_SensitivityXXXiiicelever_SensitivityXXXiiicelever_SensitivityXXXiiicelever_SensitivityXXiiiicelever_Sensitivityiiiiiicelever_Sensitivityi<td< th=""><th>a a o i n t a u j a 1 n r s c e u a R b u g n t r p s 1 j 1 e e e s s s - e u g n t r p s 1 j 1 e e e s s - e e a i <td< th=""><th>aaointauja1nrsceuaRbugntrps1j1eeeeess-eugntrps1j1eeeeess-eurmiDiiiiiVersion (1)XxriiiiiReturns_ImpulseXxxiiiiiave_ExistsXxiiiiiiReturns_ImpulseXxxiiiiiave_ExistsXxiiiiiiave_ExistsXxiiiiiiitterXXXiiiiice_BitsXXXXiiiiitterXXXiiiiiitterXXXiiiiiitterXXXiiiiiitterXXXiiiiitteri<!--</th--><th>aaointauja1nrsceuaRbugntrps1j1eeess-eeugntrps1j1eeess-eeugntrps1j1eess-eessiversion (1)Xriiiiiiigree ExistsXriiiiiiiiInit_Output (2)XrrriiiiiiitterXXXrrriiiiiiitterXXXrrrriii<td< th=""><th>a a o i n t a u j a 1 n r s c e u a R b u g n t r p s 1 j 1 e e e s s - e e a i j 1 e e e
 s s - e e i i j i i j i</th></td<></th></th></td<></th></td<></th></td<></th></td<></th></td<></th></td<></th></td<></th></td<> | a a o i n t a u j a 1 n r s c e u a R b u g n t r p s 1 j 1 e e e e s s - e u g n t r m i j 1 e e e e a i i i i i i version (1) X X itt itt a i | a a o i n t a u j a 1 n r s c e u a R b u g n t r p s 1 j 1 u g n t r p s 1 j 1 u g n t r m i j 1 u g n t r m i j 1 u i < | a a o i n t a u j a 1 n r s c e u a R b u g n t r p s 1 j 1 e e e e e s s - e u g n t r m i j 1 e e e e s s - e e u i < | a a o i n t a u j a 1 n r s c e u a R b u g n t r p s 1 j 1 e e e e s s - e e u g n t r m i p s i u g n t r m i p i <td< th=""><th>a a o i n t a u j a 1 n r s c e u a R b u g n t r p s 1 j 1 e e e e s s - e e u g n t r m i j 1 e e e s s - e e e e e e e e i <td< th=""><th>a a o i n t a u j a 1 n r s c e u a R b u g n t r p s 1 j 1 e e e e s s - e e u g n t r m i p s i u g n t r m i p e e e i <td< th=""><th>a a o i n t a u j a 1 n r s c e u a R b u g n t r p s i j 1 e e e e s s - e e u g n t r m i j 1 e e e e s s - e e u u n n n r e i i i i i i i i i i i i i i i i <</th><th>a a o i n t a u j a 1 n r s c e u a R b u g n t r p s 1 j 1 e e e e s s - e e u g n t r m i j 1 e e e s s - e e i <td< th=""><th>a a o i n t a u j a 1 n r s c e u a R b u g n t r p s 1 j 1 e e e e s s - e e u g n t r m i j 1 e e e e s i <td< th=""><th>aaointauja1nrsceuaRbugntrps1j1eeeess-eugntrps1j1eeesss-eugntrmij1uiiiiiiiiiiiiiiiiiversion (1)XxiiiiigetexistsXiiiiiiinit_Output (2)Xiiiiiinit_AggressorsXiiiiiiterXXXiiiicelever_SensitivityXXXiiicelever_SensitivityXXXiiicelever_SensitivityXXXiiicelever_SensitivityXXXiiicelever_SensitivityXXXiiicelever_SensitivityXXiiiicelever_Sensitivityiiiiiicelever_Sensitivityi<td< th=""><th>a a o i n t a u j a 1 n r s c e u a R b u g n t r p s 1 j 1 e e e s s s - e u g n t r p s 1 j 1 e e
 e s s - e e a i <td< th=""><th>aaointauja1nrsceuaRbugntrps1j1eeeeess-eugntrps1j1eeeeess-eurmiDiiiiiVersion (1)XxriiiiiReturns_ImpulseXxxiiiiiave_ExistsXxiiiiiiReturns_ImpulseXxxiiiiiave_ExistsXxiiiiiiave_ExistsXxiiiiiiitterXXXiiiiice_BitsXXXXiiiiitterXXXiiiiiitterXXXiiiiiitterXXXiiiiiitterXXXiiiiitteri<!--</th--><th>aaointauja1nrsceuaRbugntrps1j1eeess-eeugntrps1j1eeess-eeugntrps1j1eess-eessiversion (1)Xriiiiiiigree ExistsXriiiiiiiiInit_Output (2)XrrriiiiiiitterXXXrrriiiiiiitterXXXrrrriii<td< th=""><th>a a o i n t a u j a 1 n r s c e u a R b u g n t r p s 1 j 1 e e e s s - e e a i j 1 e e e s s - e e i i j i i j i</th></td<></th></th></td<></th></td<></th></td<></th></td<></th></td<></th></td<></th></td<> | a a o i n t a u j a 1 n r s c e u a R b u g n t r p s 1 j 1 e e e e s s - e e u g n t r m i j 1 e e e s s - e e e e e e e e i <td< th=""><th>a a o i n t a u j a 1 n r s c e u a R b u g n t r p s 1 j 1 e e e e s s - e e u g n t r m i p s i u g n t r m i p e e e i <td< th=""><th>a a o i n t a u j a 1 n r s c e u a R b u g n t r p s i j 1 e e e e s s - e e u g n t r m i j 1 e e e e s s - e e u u n n n r e i i i i i i i i i i i i i i i i <</th><th>a a o i n t a u j a 1 n r s c e u a R b u g n t r p s 1 j 1 e e e e s s - e e u g n t r m i j 1 e e e s s - e e i <td< th=""><th>a a o i n t a u j a 1 n r s c e u a R b u g n t r p s 1 j 1 e e e e s s - e e u g n t r m i j 1 e e e e s i <td< th=""><th>aaointauja1nrsceuaRbugntrps1j1eeeess-eugntrps1j1eeesss-eugntrmij1uiiiiiiiiiiiiiiiiiversion (1)XxiiiiigetexistsXiiiiiiinit_Output (2)Xiiiiiinit_AggressorsXiiiiiiterXXXiiiicelever_SensitivityXXXiiicelever_SensitivityXXXiiicelever_SensitivityXXXiiicelever_SensitivityXXXiiicelever_SensitivityXXXiiicelever_SensitivityXXiiiicelever_Sensitivityiiiiiicelever_Sensitivityi<td< th=""><th>a a o i n t a u j a 1 n r s c e u a R b u g n t r p s 1 j 1 e e e s s s - e u g n t r p s 1 j 1 e e e s s - e e a i <td< th=""><th>aaointauja1nrsceuaRbugntrps1j1eeeeess-eugntrps1j1eeeeess-eurmiDiiiiiVersion (1)XxriiiiiReturns_ImpulseXxxiiiiiave_ExistsXxiiiiiiReturns_ImpulseXxxiiiiiave_ExistsXxiiiiiiave_ExistsXxiiiiiiitterXXXiiiiice_BitsXXXXiiiiitterXXXiiiiiitterXXXiiiiiitterXXXiiiiiitterXXXiiiiitteri<!--</th--><th>aaointauja1nrsceuaRbugntrps1j1eeess-eeugntrps1j1eeess-eeugntrps1j1eess-eessiversion (1)Xriiiiiiigree ExistsXriiiiiiiiInit_Output (2)XrrriiiiiiitterXXXrrriiiiiiitterXXXrrrriii<td< th=""><th>a a o i n t a u j a 1 n r s c e u a R b u g n t r p s 1 j 1 e e e s s - e e a i j 1 e e e s s - e e i i j i i j i</th></td<></th></th></td<></th></td<></th></td<></th></td<></th></td<></th></td<> | a a o i n t a u j a 1 n r s c e u a R b u g n t r p s 1 j 1 e e e e s s - e e u g n t r m i p s i u g n t r m i
 p e e e i <td< th=""><th>a a o i n t a u j a 1 n r s c e u a R b u g n t r p s i j 1 e e e e s s - e e u g n t r m i j 1 e e e e s s - e e u u n n n r e i i i i i i i i i i i i i i i i <</th><th>a a o i n t a u j a 1 n r s c e u a R b u g n t r p s 1 j 1 e e e e s s - e e u g n t r m i j 1 e e e s s - e e i <td< th=""><th>a a o i n t a u j a 1 n r s c e u a R b u g n t r p s 1 j 1 e e e e s s - e e u g n t r m i j 1 e e e e s i <td< th=""><th>aaointauja1nrsceuaRbugntrps1j1eeeess-eugntrps1j1eeesss-eugntrmij1uiiiiiiiiiiiiiiiiiversion (1)XxiiiiigetexistsXiiiiiiinit_Output (2)Xiiiiiinit_AggressorsXiiiiiiterXXXiiiicelever_SensitivityXXXiiicelever_SensitivityXXXiiicelever_SensitivityXXXiiicelever_SensitivityXXXiiicelever_SensitivityXXXiiicelever_SensitivityXXiiiicelever_Sensitivityiiiiiicelever_Sensitivityi<td< th=""><th>a a o i n t a u j a 1 n r s c e u a R b u g n t r p s 1 j 1 e e e s s s - e u g n t r p s 1 j 1 e e e s s - e e a i <td< th=""><th>aaointauja1nrsceuaRbugntrps1j1eeeeess-eugntrps1j1eeeeess-eurmiDiiiiiVersion (1)XxriiiiiReturns_ImpulseXxxiiiiiave_ExistsXxiiiiiiReturns_ImpulseXxxiiiiiave_ExistsXxiiiiiiave_ExistsXxiiiiiiitterXXXiiiiice_BitsXXXXiiiiitterXXXiiiiiitterXXXiiiiiitterXXXiiiiiitterXXXiiiiitteri<!--</th--><th>aaointauja1nrsceuaRbugntrps1j1eeess-eeugntrps1j1eeess-eeugntrps1j1eess-eessiversion (1)Xriiiiiiigree ExistsXriiiiiiiiInit_Output (2)XrrriiiiiiitterXXXrrriiiiiiitterXXXrrrriii<td< th=""><th>a a o i n t a u j a 1 n r s c e u a R b u g n t r p s 1 j 1 e e e s s - e e a i j 1 e e e s s - e e i i j i i j i</th></td<></th></th></td<></th></td<></th></td<></th></td<></th></td<> | a a o i n t a u j a 1 n r s c e u a R b u g n t r p s i j 1 e e e e s s - e e u g n t r m i j 1 e e e e s s - e e u u n n n r e i i i i i i i i i i i i i i i i < | a a o i n t a u j a 1 n r s c e u a R b u g n t r p s 1 j 1 e e e e s s - e e u g n t r m i j 1 e e e s s - e e i <td< th=""><th>a a o i n t a u j a 1 n r s c e u a R b u g n t r p s 1 j 1 e e e e s s - e e u g n t r m i j 1 e e e e s i <td< th=""><th>aaointauja1nrsceuaRbugntrps1j1eeeess-eugntrps1j1eeesss-eugntrmij1uiiiiiiiiiiiiiiiiiversion (1)XxiiiiigetexistsXiiiiiiinit_Output (2)Xiiiiiinit_AggressorsXiiiiiiterXXXiiiicelever_SensitivityXXXiiicelever_SensitivityXXXiiicelever_SensitivityXXXiiicelever_SensitivityXXXiiicelever_SensitivityXXXiiicelever_SensitivityXXiiiicelever_Sensitivityiiiiiicelever_Sensitivityi<td< th=""><th>a a o i n t a u j a 1 n r s c e u a R b u g n t r p s 1 j 1 e e e s s s - e u g n t r p s 1 j 1 e e e s s - e e a i i i i i i i i i i i i i i i i i i i
i <td< th=""><th>aaointauja1nrsceuaRbugntrps1j1eeeeess-eugntrps1j1eeeeess-eurmiDiiiiiVersion (1)XxriiiiiReturns_ImpulseXxxiiiiiave_ExistsXxiiiiiiReturns_ImpulseXxxiiiiiave_ExistsXxiiiiiiave_ExistsXxiiiiiiitterXXXiiiiice_BitsXXXXiiiiitterXXXiiiiiitterXXXiiiiiitterXXXiiiiiitterXXXiiiiitteri<!--</th--><th>aaointauja1nrsceuaRbugntrps1j1eeess-eeugntrps1j1eeess-eeugntrps1j1eess-eessiversion (1)Xriiiiiiigree ExistsXriiiiiiiiInit_Output (2)XrrriiiiiiitterXXXrrriiiiiiitterXXXrrrriii<td< th=""><th>a a o i n t a u j a 1 n r s c e u a R b u g n t r p s 1 j 1 e e e s s - e e a i j 1 e e e s s - e e i i j i i j i</th></td<></th></th></td<></th></td<></th></td<></th></td<> | a a o i n t a u j a 1 n r s c e u a R b u g n t r p s 1 j 1 e e e e s s - e e u g n t r m i j 1 e e e e s i <td< th=""><th>aaointauja1nrsceuaRbugntrps1j1eeeess-eugntrps1j1eeesss-eugntrmij1uiiiiiiiiiiiiiiiiiversion (1)XxiiiiigetexistsXiiiiiiinit_Output (2)Xiiiiiinit_AggressorsXiiiiiiterXXXiiiicelever_SensitivityXXXiiicelever_SensitivityXXXiiicelever_SensitivityXXXiiicelever_SensitivityXXXiiicelever_SensitivityXXXiiicelever_SensitivityXXiiiicelever_Sensitivityiiiiiicelever_Sensitivityi<td< th=""><th>a a o i n t a u j a 1 n r s c e u a R b u g n t r p s 1 j 1 e e e s s s - e u g n t r p s 1 j 1 e e e s s - e e a i <td< th=""><th>aaointauja1nrsceuaRbugntrps1j1eeeeess-eugntrps1j1eeeeess-eurmiDiiiiiVersion (1)XxriiiiiReturns_ImpulseXxxiiiiiave_ExistsXxiiiiiiReturns_ImpulseXxxiiiiiave_ExistsXxiiiiiiave_ExistsXxiiiiiiitterXXXiiiiice_BitsXXXXiiiiitterXXXiiiiiitterXXXiiiiiitterXXXiiiiiitterXXXiiiiitteri<!--</th--><th>aaointauja1nrsceuaRbugntrps1j1eeess-eeugntrps1j1eeess-eeugntrps1j1eess-eessiversion (1)Xriiiiiiigree ExistsXriiiiiiiiInit_Output (2)XrrriiiiiiitterXXXrrriiiiiiitterXXXrrrriii<td< th=""><th>a a o i n t a u j a 1 n r s c e u a R b u g n t r p s 1 j 1 e e e s s - e e a i j 1 e e e s s - e e i i j i i j i</th></td<></th></th></td<></th></td<></th></td<> | aaointauja1nrsceuaRbugntrps1j1eeeess-eugntrps1j1eeesss-eugntrmij1uiiiiiiiiiiiiiiiiiversion (1)XxiiiiigetexistsXiiiiiiinit_Output (2)Xiiiiiinit_AggressorsXiiiiiiterXXXiiiicelever_SensitivityXXXiiicelever_SensitivityXXXiiicelever_SensitivityXXXiiicelever_SensitivityXXXiiicelever_SensitivityXXXiiicelever_SensitivityXXiiiicelever_Sensitivityiiiiiicelever_Sensitivityi <td< th=""><th>a a o i n t a u j a 1 n r s c e u a R b u g n t r p s 1 j 1 e e e s s s - e u g n t r p s 1 j 1 e e e s s - e e a i <td< th=""><th>aaointauja1nrsceuaRbugntrps1j1eeeeess-eugntrps1j1eeeeess-eurmiDiiiiiVersion (1)XxriiiiiReturns_ImpulseXxxiiiiiave_ExistsXxiiiiiiReturns_ImpulseXxxiiiiiave_ExistsXxiiiiiiave_ExistsXxiiiiiiitterXXXiiiiice_BitsXXXXiiiiitterXXXiiiiiitterXXXiiiiiitterXXXiiiiiitterXXXiiiiitteri<!--</th--><th>aaointauja1nrsceuaRbugntrps1j1eeess-eeugntrps1j1eeess-eeugntrps1j1eess-eessiversion (1)Xriiiiiiigree ExistsXriiiiiiiiInit_Output (2)XrrriiiiiiitterXXXrrriiiiiiitterXXXrrrriii<td< th=""><th>a a o i n t a u j a 1 n r s c e u a R b u g n t r p s 1 j 1 e e e s s - e e a i j 1 e e e s s - e e i i j i i j i</th></td<></th></th></td<></th></td<> | a a o i n t a u j a 1 n r s c e u a R b u g n t r p s 1 j 1 e e e s s s - e u g n t r p s 1 j 1 e e e s s - e e a i <td< th=""><th>aaointauja1nrsceuaRbugntrps1j1eeeeess-eugntrps1j1eeeeess-eurmiDiiiiiVersion (1)XxriiiiiReturns_ImpulseXxxiiiiiave_ExistsXxiiiiiiReturns_ImpulseXxxiiiiiave_ExistsXxiiiiiiave_ExistsXxiiiiiiitterXXXiiiiice_BitsXXXXiiiiitterXXXiiiiiitterXXXiiiiiitterXXXiiiiiitterXXXiiiiitteri<!--</th--><th>aaointauja1nrsceuaRbugntrps1j1eeess-eeugntrps1j1eeess-eeugntrps1j1eess-eessiversion (1)Xriiiiiiigree ExistsXriiiiiiiiInit_Output (2)XrrriiiiiiitterXXXrrriiiiiiitterXXXrrrriii<td< th=""><th>a a o i n t a u j a 1 n r s c e u a R b u g
 n t r p s 1 j 1 e e e s s - e e a i j 1 e e e s s - e e i i j i i j i</th></td<></th></th></td<> | aaointauja1nrsceuaRbugntrps1j1eeeeess-eugntrps1j1eeeeess-eurmiDiiiiiVersion (1)XxriiiiiReturns_ImpulseXxxiiiiiave_ExistsXxiiiiiiReturns_ImpulseXxxiiiiiave_ExistsXxiiiiiiave_ExistsXxiiiiiiitterXXXiiiiice_BitsXXXXiiiiitterXXXiiiiiitterXXXiiiiiitterXXXiiiiiitterXXXiiiiitteri </th <th>aaointauja1nrsceuaRbugntrps1j1eeess-eeugntrps1j1eeess-eeugntrps1j1eess-eessiversion (1)Xriiiiiiigree ExistsXriiiiiiiiInit_Output (2)XrrriiiiiiitterXXXrrriiiiiiitterXXXrrrriii<td< th=""><th>a a o i n t a u j a 1 n r s c e u a R b u g n t r p s 1 j 1 e e e s s - e e a i j 1 e e e s s - e e i i j i i j i</th></td<></th> | aaointauja1nrsceuaRbugntrps1j1eeess-eeugntrps1j1eeess-eeugntrps1j1eess-eessiversion (1)Xriiiiiiigree ExistsXriiiiiiiiInit_Output (2)XrrriiiiiiitterXXXrrriiiiiiitterXXXrrrriii <td< th=""><th>a a o i n t a u j a 1 n r s c e u a R b u g n t r p s 1 j 1 e e e s s - e e a i j 1 e e e s s - e e i i j i i j i</th></td<> | a a o i n t a u j a 1 n r s c e u a R b u g n t r p s 1 j 1 e e e s s - e e a i j 1 e e e s s - e e i i j i i j i |
|--|---
--
--
--
--

--

--

--
--

--
--
--

--
--
--
---|--|---|---|---
---|--
--
--
--|---|--
--
--
--|--|---|---|---|--
--
--|--
--
--|---|---|---
--
--|---
--
--|---
--
---|---|--|--

---	--
---	---
AMI_Version (1) X Init_Returns_Impulse X GetWave_Exists X Jse_Init_Output (2) X Ignore_Bits X Max_Init_Aggressors X Max_Init_Aggressors X Tx_Jitter X Tx_DCD X X_Receiver_Sensitivity X X_Receiver_Sensitivity X X_Clock_PDF X X X Dole 3: Allowed Data Format for Reserved Parameters (1) Required for IBIS Version 5.1 and above as the first reserved parameter, and illegal for IBIS Version 5.0 (2) Illegal for Version 5.1 and above Format Float UI Integer String Boolean Value X X X	ersion (1) X Returns_Impulse X ve_Exists X hit_Output (2) X a_Bits X tter X X X X bob X X X ceiver_Sensitivity X X X cock_PDF X X X X cock_PDF X X X X cock_PDF X X X X cock_PDF X X X X cock_PDF X X X X cock_PDF X X X X cock_PDF X X X X cock_PDF X X X X cock_PDF X X X X cock_PDF X X X X cock_PDF X X X X cock_PDF X X X X cock_PDF X X X X cock_PDF X X X X X cock_PDF X X X X X cock_PDF X X X X X cock_PDF X X X X X cock_PDF X X X X X cock_PDF X X X X X cock_PDF X X X X X cock_PDF X X X X X cock_PDF X X X X X cock_PDF X X X X X cock_PDF X X X X X X cock_PDF X X X X X X cock_PDF X X X X X cock_PDF X X X X X cock_PDF X X X X X cock_PDF X X X X X cock_PDF X X X X X cock_PDF X X X X X cock_PDF X X X X X cock_PDF X X X X X cock_PDF X X X X X cock_PDF X X X X X cock_PDF X X X X X cock_PDF X X X X X cock_PDF X X X X X X cock_PDF X X X X X X cock_PDF X X X X X X cock_PDF X X X X X X X cock_PDF X X X X X X X cock_PDF X X X X X X X X cock_PDF X X X X X X X X cock_PDF X X X X X X X X X X cock_PDF X X X X X X X X X X X X X X X X X X X

 | L_Version (1) X
tt_Returns_Impulse X
Wave_Exists X
a_Init_Output (2) X
hore_Bits X
Jitter X X X
DCD X X X X
Receiver_Sensitivity X X X
Clock_PDF X X X X
e 3: Allowed Data Format for Reserved Parameters
(1) Required for IBIS Version 5.1 and above as the first
reserved parameter, and illegal for IBIS Version 5.0
(2) Illegal for Version 5.1 and above
The served parameter is the first
reserved parameter is the first is the first
reserved parameter is the first is the first
reserved parameter is the first is the first
reserved parameter is the first is the first
reserved parameter is the first is the first is the first
reserved parameter is the first is the fi

 | L_Version (1) X
it_Returns_Impulse X
Wave_Exists X
a_Init_Output (2) X
hore_Bits X
_Jitter X X X
_DCD X X X X
Receiver_Sensitivity X X X
_Clock_PDF X X X X
c_Inter X X X X
_Clock_PDF X X X X
c_Inter X X X X
Receiver_Sensitivity X X X
c_Inter X X X X
Colock_PDF X X X X
c_Inter X X X X
Colock_PDF X X X X X
c_Inter X X X X
Colock_PDF X X X X X
c_Inter X X X X X
Colock_PDF X X X X X
Colock_PDF X X X X X
c_Inter X X X X X
c_Inter X X X X X X
colock_PDF X X X X X X
colock_PDF X X X X X X
colock_PDF X X X X X X X
colock_PDF X X X X X X X
colock_PDF X X X X X X X X
colock_PDF X X X X X X X X X
colock_PDF X X X X X X X X X X
colock_PDF X X X X X X X X X X X
colock_PDF X X X X X X X X X X X
colock_PDF X X X X X X X X X X X
colock_PDF X X X X X X X X X X X X
colock_PDF X X X X X X X X X X X X X X X X X X X
 | L_Version (1) X
it_Returns_Impulse X
Wave_Exists X
a_Init_Output (2) X
hore_Bits X
_Jitter X X X X
_DCD X X X X
Receiver_Sensitivity X X X
_Clock_PDF X X X X
c_Inter X X X X
_DCD X X X X
Receiver_Sensitivity X X X
_Clock_PDF X X X X
c_lock_PDF X X X X
c_lock_PDF X X X X
c_lock_PDF X X X X X
c_lock_PDF X X X X X
c_lock_PDF X X X X X
c_lock_PDF X X X X X
c_lock_PDF X X X X X
c_lock_PDF X X X X X
c_lock_PDF X X X X X
c_lock_PDF X X X X X
c_lock_PDF X X X X X X
c_lock_PDF X X X X X X
c_lock_PDF X X X X X X X
c_lock_PDF X X X X X X X X
c_lock_PDF X X X X X X X X X
c_lock_PDF X X X X X X X X X X
c_lock_PDF X X X X X X X X X X X
c_lock_PDF X X X X X X X X X X X X
c_lock_PDF X X X X X X X X X X X X
c_lock_PDF X X X X X X X X X X X X X X X X X X X

 | I_Version (1) X it_Returns_Impulse X Wave_Exists X e_Init_Output (2) X nore_Bits X c_Init_Aggressors X Jitter X X X X DCD X X X X Receiver_Sensitivity X X X Clock_PDF X X X X Clock_PDF X X X X e 3: Allowed Data Format for Reserved Parameters (1) Required for IBIS Version 5.1 and above as the first reserved parameter, and illegal for IBIS Version 5.0 (2) Illegal for Version 5.1 and above

 | I_Version (1) X it_Returns_Impulse X tMave_Exists X a_Init_Output (2) X nore_Bits X x_Init_Aggressors X _Jitter X X X X _DCD X X X X Receiver_Sensitivity X X X _Clock_PDF X X X X

 | I_Version (1) X
it_Returns_Impulse X
tWave_Exists X
a_Init_Output (2) X
nore_Bits X
x_Init_Aggressors X
_Jitter X X X X
_CDC X X X X
_Receiver_Sensitivity X X X
_Clock_PDF X X X X
_Clock_PDF X X X X
= 3: Allowed Data Format for Reserved Parameters
(1) Required for IBIS Version 5.1 and above as the first
reserved parameter, and illegal for IBIS Version 5.0
(2) Illegal for Version 5.1 and above

 | L_Version (1) X
it_Returns_Impulse X
Wave_Exists X
a_Init_Output (2) X
hore_Bits X
_Jitter X X X
_DCD X X X X
Receiver_Sensitivity X X X
Clock_PDF X X X X
c_lock_PDF X X X X
a 3: Allowed Data Format for Reserved Parameters
(1) Required for IBIS Version 5.1 and above as the first
reserved parameter, and illegal for IBIS Version 5.0
(2) Illegal for Version 5.1 and above

 | I_Version (1) X it_Returns_Impulse X tWave_Exists X e_Init_Output (2) X nore_Bits X x_Init_Aggressors X Jitter X X X X DCD X X X X Receiver_Sensitivity X X X X Clock_PDF X X X X
 | Version (1) X
t_Returns_Impulse X
Wave_Exists X
Init_Output (2) X
ore_Bits X
Jitter X X X
PCD X X X X
Receiver_Sensitivity X X X
Clock_PDF X X X X
= 3: Allowed Data Format for Reserved Parameters
(1) Required for IBIS Version 5.1 and above as the first
reserved parameter, and illegal for IBIS Version 5.0
(2) Illegal for Version 5.1 and above
 | _Version (1) X
t_Returns_Impulse X
Wave_Exists X
_Init_Output (2) X
ore_Bits X
Jitter X X X X
DCD X X X X
Receiver_Sensitivity X X X
Clock_PDF X X X X
Clock_PDF X X X X
3: Allowed Data Format for Reserved Parameters
(1) Required for IBIS Version 5.1 and above as the first
reserved parameter, and illegal for IBIS Version 5.0
(2) Illegal for Version 5.1 and above
mat Float UI Integer String Boolean Ta
 | _Version (1) X
t_Returns_Impulse X
Wave_Exists X
_Init_Output (2) X
ore_Bits X
Jitter X X X X
DCD X X X X
Receiver_Sensitivity X X X
Clock_PDF X X X X
3: Allowed Data Format for Reserved Parameters
(1) Required for IBIS Version 5.1 and above as the first
reserved parameter, and illegal for IBIS Version 5.0
(2) Illegal for Version 5.1 and above
mat Float UI Integer String Boolean Ta
 | Version (1) X 2.Returns_Impulse X Vave_Exists X Init_Output (2) X pre_Bits X Init_Aggressors X Titter X X
X X OCD X X X X Seceiver_Sensitivity X X X Seceiver_Sensitivity X X X Seceiver_Sensitivity X X X Seceiver_Sensitivity X X X Seceiver_Sensitivity X X X Seceiver_Sensitivity X X X Seceiver_Sensitivity X X X Seceiver_Sensitivity X X X Seceiver_Sensitivity X X X Seceiver_Sensitivity X X X X Seceive | _Version (1) X t_Returns_Impulse X Wave_Exists X _Init_Output (2) X ore_Bits X _Init_Aggressors X Jitter X X DCD X X DCD X X Receiver_Sensitivity X X Clock_PDF X X 3: Allowed Data Format for Reserved Parameters (1) Required for IBIS Version 5.1 and above as the first reserved parameter, and illegal for IBIS Version 5.0 (2) Illegal for Version 5.1 and above | Version (1) X 2.Returns_Impulse X Vave_Exists X Init_Output (2) X pre_Bits X Init_Aggressors X Thitter X X OCD X X Secceiver_Sensitivity X X Stallowed Data Format for Reserved Parameters (1) Required for IBIS Version 5.1 and above as the first reserved parameter, and illegal for IBIS Version 5.0 (2) Illegal for Version 5.1 and above Imat Float UI Integer String Boolean Trape X X X Imat X X | Version (1) X Returns_Impulse X Nave_Exists X Init_Output (2) X re_Bits X Init_Aggressors X Init_Aggressors X OCD X X Secceiver_Sensitivity X X Plock_PDF X X X Stallowed Data Format for Reserved Parameters (1) Required for IBIS Version 5.1 and above as the first reserved parameter, and illegal for IBIS Version 5.0 (2) Illegal for Version 5.1 and above Imat Float UI Integer String Boolean Transmeter Imat Float UI Integer String Boolean Transmeter Imat Float UI Integer String Boolean

 | _Version (1) X
t_Returns_Impulse X
Wave_Exists X
_Init_Output (2) X
ore_Bits X
_Init_Aggressors X
Jitter X X X X
DCD X X X X
Receiver_Sensitivity X X X
Clock_PDF X X X X
 | Version (1) X 2_Returns_Impulse X Wave_Exists X Init_Output (2) X ore_Bits X Init_Aggressors X Jitter X X OCD X X Seceiver_Sensitivity X X Served parameter and illegal for IBIS Version 5.0 (2) Illegal for Version 5.1 and above Imat Float UI Integer String Boolean Tage Imat Float UI Integer String Boolean Tage Imat X X X | _Version (1) X Returns_Impulse X Init_Output (2) X Init_Aggressors X OCD X X X OCD X X X OCD X X X OCD X X X OCD X X X Clock_PDF X X X

 | _Version (1) X
t_Returns_Impulse X
Wave_Exists X
_Init_Output (2) X
ore_Bits X
_Init_Aggressors X
Jitter X X X X
DCD X X X X
Receiver_Sensitivity X X X
Clock_PDF X X X X
3: Allowed Data Format for Reserved Parameters
(1) Required for IBIS Version 5.1 and above as the first
reserved parameter, and illegal for IBIS Version 5.0
(2) Illegal for Version 5.1 and above | _Version (1) X t_Returns_Impulse X _Init_Output (2) X ore_Bits X _Init_Aggressors X Jitter X X DCD X X DCD X X Receiver_Sensitivity X X Clock_PDF X X
 | _Version (1) X t_Returns_Impulse X uve_Exists X _Init_Output (2) X ore_Bits X _Init_Aggressors X Jitter X X X X DCD X X X X Receiver_Sensitivity X X X Clock_PDF X X X X 3: Allowed Data Format for Reserved Parameters (1) Required for IBIS Version 5.1 and above as the first reserved parameter, and illegal for IBIS Version 5.0 (2) Illegal for Version 5.1 and above mat Float UI Integer String Boolean Troppe mat Float UI Integer String Boolean Troppe ue X X X X X ge X X X X X ner X X X X X X X X X X X X rement X X X X X | Version (1) X 2.Returns_Impulse X Vave_Exists X Init_Output (2) X pre_Bits X Init_Aggressors X Thitter X X OCD X X Seceiver_Sensitivity Seceiver_Sensitivity Seceiver_Sensitivity Seceiver_Sensitivity Data Type Interestrian Intege | Version (1) X
t_Returns_Impulse X
Wave_Exists X
Init_Output (2) X
tore_Bits X
Init_Aggressors X
Jitter X X X X
PCD X X X X
Receiver_Sensitivity X X X
Clock_PDF X X X X
3: Allowed Data Format for Reserved Parameters
(1) Required for IBIS Version 5.1 and above as the first
reserved parameter, and illegal for IBIS Version 5.0
(2) Illegal for Version 5.1 and above | _Version (1) X
t_Returns_Impulse X
Wave_Exists X
_Init_Output (2) X
ore_Bits X
_Init_Aggressors X
Jitter X X X X
DCD X X X X
Receiver_Sensitivity X X X
Clock_PDF X X X X
3: Allowed Data Format for Reserved Parameters
(1) Required for IBIS Version 5.1 and above as the first
reserved parameter, and illegal for IBIS Version 5.0
(2) Illegal for Version 5.1 and above
 | Version (1) X
Returns_Impulse X
ave_Exists X
Init_Output (2) X
re_Bits X
Init_Aggressors X
CD X X X
ecciver_Sensitivity X X X
lock_PDF X X X X
1.1 Required for IBIS Version 5.1 and above as the first
reserved parameter, and illegal for IBIS Version 5.0
(2) Illegal for Version 5.1 and above
Float UI Integer String Boolean T
e X X X X
er X X X X X
ement X X X X X
ement X X X X X
ement X X X X X
Parameter X X X X X
Note a state of the served parameters
Note a state of the served parameters
No | Version (1) X
_Returns_Impulse X
ave_Exists X
Init_Output (2) X
re_Bits X
Init_Aggressors X
itter X X X X
CD X X X X
ecciver_Sensitivity X X X
lock_PDF X X X X

 | Version (1) X Returns_Impulse X Returns_Impulse X ave_Exists X int_Output (2) X re_Bits X cnit_Aggressors X ttter X X colstant X X colstant X X cock_PDF X X S: Allowed Data Format for Reserved Parameters (1) Required for IBIS Version 5.1 and above as the first reserved parameter, and illegal for IBIS Version 5.0 (2) Illegal for Version 5.1 and above Data Type at Float UI Integer String Boolean T e X X at X X e X X it Float UI Integer String Boolean T e X X it X X < | Version (1) X Returns_Impulse X Vave_Exists X Init_Output (2) X pre_Bits X Init_Aggressors X Jitter X X Joco X X Seceiver_Sensitivity X X Clock_PDF X X 3: Allowed Data Format for Reserved Parameters (1) Required for IBIS Version 5.1 and above as the first reserved parameter, and illegal for IBIS Version 5.0 (2) Illegal for Version 5.1 and above Data Type mat Float UI Integer String Boolean T intege X X intege | ersion (1) X
Returns_Impulse X
ve_Exists X
nit_Output (2) X
e_Bits X
nit_Aggressors X
tter X X X X
D X X X X
ceiver_Sensitivity X X X
ock_PDF X X X X
: Allowed Data Format for Reserved Parameters
(1) Required for IBIS Version 5.1 and above as the first
reserved parameter, and illegal for IBIS Version 5.0
(2) Illegal for Version 5.1 and above | Version (1) X L_Returns_Impulse X Mave_Exists X Init_Output (2) X ore_Bits X Jitter X OCD X OCD X State X OCD X State X OCD X State X OCD X State X State X State X State X State X State X X X X X X X X X X X X X X X X X X X X X X X X X X X X X X X X X <td< th=""><th>Version (1) X
_Returns_Impulse X
ave_Exists X
Init_Output (2) X
re_Bits X
Init_Aggressors X
CD X X X
ecciver_Sensitivity X X X
lock_PDF X X X X
10 Required for IBIS Version 5.1 and above as the first
reserved parameter, and illegal for IBIS Version 5.0
(2) Illegal for Version 5.1 and above</th><th>/ersion (1) X Returns_Impulse X ave_Exists X ave_Exists X Init_Output (2) X re_Bits X Init_Aggressors X Itter X X X CD X X X eceiver_Sensitivity X X X lock_PDF X X X X s: Allowed Data Format for Reserved Parameters (1) Required for IBIS Version 5.1 and above as the first reserved parameter, and illegal for IBIS Version 5.0 (2) Illegal for Version 5.1 and above Image: the string is a stri</th><th>ersion (1) X
Returns_Impulse X
ve_Exists X
nit_Output (2) X
e_Bits
X
nit_Aggressors X
tter X X X X
D X X X X
ceiver_Sensitivity X X X
ock_PDF X X X X
: Allowed Data Format for Reserved Parameters
(1) Required for IBIS Version 5.1 and above as the first
reserved parameter, and illegal for IBIS Version 5.0
(2) Illegal for Version 5.1 and above
t I Float UI Integer String Boolean T
</th><th>Version (1) X Returns_Impulse X Vave_Exists X Init_Output (2) X Init_Aggressors X Init_Aggressors X OCD X X OCD X X OCD X X OCD X X Secceiver_Sensitivity X X Clock_PDF X X 3: Allowed Data Format for Reserved Parameters (1) Required for IBIS Version 5.1 and above as the first reserved parameter, and illegal for IBIS Version 5.0 (2) Illegal for Version 5.1 and above Image is the first is</th><th>Version (1) X
Returns_Impulse X
ave_Exists X
Init_Output (2) X
re_Bits X
Init_Aggressors X
itter X X X X
CD X X X X
ecciver_Sensitivity X X X
lock_PDF X X X X
10ck_PDF X X X X
3: Allowed Data Format for Reserved Parameters
(1) Required for IBIS Version 5.1 and above as the first
reserved parameter, and illegal for IBIS Version 5.0
(2) Illegal for Version 5.1 and above</th><th>Version (1) X 2.Returns_Impulse X Vave_Exists X Init_Output (2) X pre_Bits X Init_Aggressors X Thitter X X OCD X X Seceiver_Sensitivity Seceiver_Sensitivity Seceiver_Sensitivity Seceiver_Sensitivity Data Type Integer</th><th>_Version (1) X
t_Returns_Impulse X
Wave_Exists X
_Init_Output (2) X
ore_Bits X
_Init_Aggressors X
Jitter X X X X
DCD X X X X
Receiver_Sensitivity X X X
Clock_PDF X X X X
</th><th>Version (1) X _Returns_Impulse X Iave_Exists X Init_Output (2) X init_Aggressors X Init_Aggressors X Init_Aggressors X OCD X X OCD X X OCD X X Init_Aggressors X OCD X X OCD X X OCD X X OCD X X Inter_Sensitivity X X Pock_PDF X X Stallowed Data Format for Reserved Parameters (1) Required for IBIS Version 5.1 and above as the first reserved parameter, and illegal for IBIS Version 5.0 (2) Illegal for Version 5.1 and above Image: String Boolean Transmitted to the test of the test of the test of the test of the test of the test of the test of the test of the test of</th><th>_Version (1) X
t_Returns_Impulse X
Wave_Exists X
_Init_Output (2) X
ore_Bits X
_Init_Aggressors X
Jitter X X X X
DCD X X X X
Receiver_Sensitivity X X X
Clock_PDF X X X X
3: Allowed Data Format for Reserved Parameters
(1) Required for IBIS Version 5.1 and above as the first
reserved parameter, and illegal for IBIS Version 5.0
(2) Illegal for Version 5.1 and above</th><th>Version (1) X Returns_Impulse X Nave_Exists X Init_Output (2) X Init_Aggressors X Init_Aggressors</th><th>_Version (1) X
t_Returns_Impulse X
Wave_Exists X
_Init_Output (2) X
ore_Bits X
_Init_Aggressors X
Jitter X X X X
DCD X X X X
Receiver_Sensitivity X X X
Clock_PDF X X X X
</th><th>Version (1) X 2_Returns_Impulse X Wave_Exists X Init_Output (2) X ore_Bits X Init_Aggressors X Jitter X X OCD X X Seceiver_Sensitivity X X Served parameter, and illegal for IBIS Version 5.0 (2) (1) Required for Version 5.1 and above Imat Float UI Integer String Boolean Termeter Imat Float UI Integer String Boolean Termeter Imat X X</th><th>Version (1) X 2.Returns_Impulse X Vave_Exists X Init_Output (2) X pre_Bits X Init_Aggressors X Titter X X X X OCD X X X X Seceiver_Sensitivity X X X Seceiver_Sensitivity X X X Seceiver_Sensitivity X X X Seceiver_Sensitivity X X X Seceiver_Sensitivity X X X Seceiver_Sensitivity X X X Seceiver_Sensitivity X X X Image Image Image Image Image Image Image Image <tdimage< td=""> Image</tdimage<></th><th>Version (1) X _Returns_Impulse X Init_Output (2) X Init_Aggressors X Init_Aggressors X Titter X X VCD X X CD X X Cock_PDF X X Integrined for IBIS Version 5.1 and above as the first reserved parameter, and illegal for IBIS Version 5.0 (2) (2) Illegal for Version 5.1 and above Integer String Boolean T Image: the strippe Image: the strippe Image: the strippe Image: the strippe Image: the strippe Image: the strippe Image: the strippe Image: the strippe Image: the strippe Image: the strippe Image: the strippe Image: the strippe Image: the strippe Image: t</th><th>Version (1) X
Returns_Impulse X
ave_Exists X
Init_Output (2) X
re_Bits X
Init_Aggressors X
itter X X X X
CD X X X
ceciver_Sensitivity X X X
lock_PDF X X X X
10ck_PDF X X X X
3: Allowed Data Format for Reserved Parameters
(1) Required for IBIS Version 5.1 and above as the first
reserved parameter, and illegal for IBIS Version 5.0
(2) Illegal for Version 5.1 and above</th><th>Version (1) X Returns_Impulse X ave_Exists X ave_Exists X Init_Output (2) X re_Bits X Init_Aggressors X itter X X Init_Aggressors X itter X X CD X X CD X X CD X X Cock_PDF X X S: Allowed Data Format for Reserved Parameters (1) Required for IBIS Version 5.1 and above as the first reserved parameter, and illegal for IBIS Version 5.0 (2) Illegal for Version 5.1 and above </th><th>Version (1) X _Returns_Impulse X Init_Output (2) X Init_Aggressors X Titter X X CD X X Clock_PDF X X Integrined for IBIS Version 5.1 and above as the first reserved parameter, and illegal for IBIS Version 5.0 (2) (2) Illegal for Version 5.1 and above Integer String Boolean T Image: String Boolean T Image: String Boolean T Image: String X X Image: String X X Image: String X X Image: String X X Image</th><th>Version (1) X
_Returns_Impulse X
ave_Exists X
Init_Output (2) X
re_Bits X
Init_Aggressors X
itter X X X X
CD X X X X
ecciver_Sensitivity X X X
lock_PDF X X X X
10 Required for IBIS Version 5.1 and above as the first
reserved parameter, and illegal for IBIS Version 5.0
(2) Illegal for Version 5.1 and above</th></td<> | Version (1) X
_Returns_Impulse X
ave_Exists X
Init_Output (2) X
re_Bits X
Init_Aggressors X
CD X X X
ecciver_Sensitivity X X X
lock_PDF X X X X
10 Required for IBIS Version 5.1 and above as the first
reserved parameter, and illegal for IBIS Version 5.0
(2) Illegal for Version 5.1 and above
 | /ersion (1) X Returns_Impulse X ave_Exists X ave_Exists X Init_Output (2) X re_Bits X Init_Aggressors X Itter X X X CD X X X eceiver_Sensitivity X X X lock_PDF X X X X s: Allowed Data Format for Reserved Parameters (1) Required for IBIS Version 5.1 and above as the first reserved parameter, and illegal for IBIS Version 5.0 (2) Illegal for Version 5.1 and above Image: the string is a stri
 | ersion (1) X
Returns_Impulse X
ve_Exists X
nit_Output (2) X
e_Bits X
nit_Aggressors X
tter X X X X
D X X X X
ceiver_Sensitivity X X X
ock_PDF X X X X
: Allowed Data Format for Reserved Parameters
(1) Required for IBIS Version 5.1 and above as the first
reserved parameter, and illegal for IBIS Version 5.0
(2) Illegal for Version 5.1 and above
t I Float UI Integer String Boolean T
 | Version (1) X Returns_Impulse X Vave_Exists X Init_Output (2) X Init_Aggressors X Init_Aggressors X OCD X X OCD X X OCD X X OCD X X Secceiver_Sensitivity X X Clock_PDF X X 3: Allowed Data Format for Reserved Parameters (1) Required for IBIS Version 5.1 and above as the first reserved parameter, and illegal for IBIS Version 5.0 (2) Illegal for Version 5.1 and above Image is the first is
 | Version (1) X
Returns_Impulse X
ave_Exists X
Init_Output (2) X
re_Bits X
Init_Aggressors X
itter X X X X
CD X X X X
ecciver_Sensitivity X X X
lock_PDF X X X X
10ck_PDF X X X X
3: Allowed Data Format for Reserved Parameters
(1) Required for IBIS Version 5.1 and above as the first
reserved parameter, and illegal for IBIS Version 5.0
(2) Illegal for Version 5.1 and above | Version (1) X 2.Returns_Impulse X Vave_Exists X Init_Output (2) X pre_Bits X Init_Aggressors X Thitter X X OCD X X Seceiver_Sensitivity Seceiver_Sensitivity Seceiver_Sensitivity Seceiver_Sensitivity Data Type Integer | _Version (1) X
t_Returns_Impulse X
Wave_Exists X
_Init_Output (2) X
ore_Bits X
_Init_Aggressors X
Jitter X X X X
DCD X X X X
Receiver_Sensitivity X X X
Clock_PDF X X X X
 | Version (1) X _Returns_Impulse X Iave_Exists X Init_Output (2) X init_Aggressors X Init_Aggressors X Init_Aggressors X OCD X X OCD X X OCD X X Init_Aggressors X OCD X X OCD X X OCD X X OCD X X Inter_Sensitivity X X Pock_PDF X X Stallowed Data Format for Reserved Parameters (1) Required for IBIS Version 5.1 and above as the first reserved parameter, and illegal for IBIS Version 5.0 (2) Illegal for Version 5.1 and above Image: String Boolean Transmitted to the test of the test of the test of the test of the test of the test of the test of the test of the test of
 | _Version (1) X
t_Returns_Impulse X
Wave_Exists X
_Init_Output (2) X
ore_Bits X
_Init_Aggressors X
Jitter X X X X
DCD X X X X
Receiver_Sensitivity X X X
Clock_PDF X X X X
3: Allowed Data Format for Reserved Parameters
(1) Required for IBIS Version 5.1 and above as the first
reserved parameter, and illegal for IBIS Version 5.0
(2) Illegal for Version 5.1 and above
 | Version (1) X Returns_Impulse X Nave_Exists X Init_Output (2) X Init_Aggressors | _Version (1) X
t_Returns_Impulse X
Wave_Exists X
_Init_Output (2) X
ore_Bits X
_Init_Aggressors X
Jitter X X X X
DCD X X X X
Receiver_Sensitivity X X X
Clock_PDF X X X X

 | Version (1) X 2_Returns_Impulse X Wave_Exists X Init_Output (2) X ore_Bits X Init_Aggressors X Jitter X X OCD X X Seceiver_Sensitivity X X Served parameter, and illegal for IBIS Version 5.0 (2) (1) Required for Version 5.1 and above Imat Float UI Integer String Boolean Termeter Imat Float UI Integer String Boolean Termeter Imat X X | Version (1) X 2.Returns_Impulse X Vave_Exists X Init_Output (2) X pre_Bits X Init_Aggressors X Titter X X X X OCD X X X X Seceiver_Sensitivity X X X Seceiver_Sensitivity X X X Seceiver_Sensitivity X X X Seceiver_Sensitivity X X X Seceiver_Sensitivity X X X Seceiver_Sensitivity X X X Seceiver_Sensitivity X X X Image Image Image Image Image Image Image Image <tdimage< td=""> Image</tdimage<> | Version (1) X _Returns_Impulse X Init_Output (2) X Init_Aggressors X Init_Aggressors X Titter X X VCD X X CD X X Cock_PDF X X Integrined for IBIS Version 5.1 and above as the first reserved parameter, and illegal for IBIS Version 5.0 (2) (2) Illegal for Version 5.1 and above Integer String Boolean T Image: the strippe Image: the strippe Image: the strippe Image: the strippe Image: the strippe Image: the strippe Image: the strippe Image: the strippe Image: the strippe Image: the strippe Image: the strippe Image: the strippe Image: the strippe Image: t
 | Version (1) X
Returns_Impulse X
ave_Exists X
Init_Output (2) X
re_Bits X
Init_Aggressors X
itter X X X X
CD X X X
ceciver_Sensitivity X X X
lock_PDF X X X X
10ck_PDF X X X X
3: Allowed Data Format for Reserved Parameters
(1) Required for IBIS Version 5.1 and above as the first
reserved parameter, and illegal for IBIS Version 5.0
(2) Illegal for Version 5.1 and above | Version (1) X Returns_Impulse X ave_Exists X ave_Exists X Init_Output (2) X re_Bits X Init_Aggressors X itter X X Init_Aggressors X itter X X CD X X CD X X CD X X Cock_PDF X X S: Allowed Data Format for Reserved Parameters (1) Required for IBIS Version 5.1 and above as the first reserved parameter, and illegal for IBIS Version 5.0 (2) Illegal for Version 5.1 and above | Version (1) X _Returns_Impulse X Init_Output (2) X Init_Aggressors X Titter X X CD X X Clock_PDF X X Integrined for IBIS Version 5.1 and above as the first reserved parameter, and illegal for IBIS Version 5.0 (2) (2) Illegal for Version 5.1 and above Integer String Boolean T Image: String Boolean T Image: String Boolean T Image: String X X Image: String X X Image: String X X Image: String X X Image | Version (1) X
_Returns_Impulse X
ave_Exists X
Init_Output (2) X
re_Bits X
Init_Aggressors X
itter X X X X
CD X X X X
ecciver_Sensitivity X X X
lock_PDF X X X X
10 Required for IBIS Version 5.1 and above as the first
reserved parameter, and illegal for IBIS Version 5.0
(2) Illegal for Version 5.1 and above |
| reserved parameter, and illegal for IBIS Version 5.0
(2) Illegal for Version 5.1 and above
 | <pre>(1) Required for IBIS Version 5.1 and above as the first
reserved parameter, and illegal for IBIS Version 5.0
(2) Illegal for Version 5.1 and above</pre> | <pre>(1) Required for IBIS Version 5.1 and above as the first
reserved parameter, and illegal for IBIS Version 5.0
(2) Illegal for Version 5.1 and above</pre> Transform I Float UI Integer String Boolean Tage Iue X X X X X X X X X
Inge X X X X X X X X X X X X X X X X X X

 | <pre>(1) Required for IBIS Version 5.1 and above as the first
reserved parameter, and illegal for IBIS Version 5.0
(2) Illegal for Version 5.1 and above</pre>

 | <pre>(1) Required for IBIS Version 5.1 and above as the first
reserved parameter, and illegal for IBIS Version 5.0
(2) Illegal for Version 5.1 and above</pre>
 | <pre>(1) Required for IBIS Version 5.1 and above as the first
reserved parameter, and illegal for IBIS Version 5.0
(2) Illegal for Version 5.1 and above</pre>

 | <pre>(1) Required for IBIS Version 5.1 and above as the first
reserved parameter, and illegal for IBIS Version 5.0
(2) Illegal for Version 5.1 and above</pre>

 | <pre>(1) Required for IBIS Version 5.1 and above as the first
reserved parameter, and illegal for IBIS Version 5.0
(2) Illegal for Version 5.1 and above</pre>

 | <pre>(1) Required for IBIS Version 5.1 and above as the first
reserved parameter, and illegal for IBIS Version 5.0
(2) Illegal for Version 5.1 and above</pre>
 | <pre>(1) Required for IBIS Version 5.1 and above as the first
reserved parameter, and illegal for IBIS Version 5.0
(2) Illegal for Version 5.1 and above</pre>

 | <pre>(1) Required for IBIS Version 5.1 and above as the first
reserved parameter, and illegal for IBIS Version 5.0
(2) Illegal for Version 5.1 and above</pre>
 | <pre>(1) Required for IBIS Version 5.1 and above as the first
reserved parameter, and illegal for IBIS Version 5.0
(2) Illegal for Version 5.1 and above
mat Float UI Integer String Boolean Ta</pre> | <pre>(1) Required for IBIS Version 5.1 and above as the first
reserved parameter, and illegal for IBIS Version 5.0
(2) Illegal for Version 5.1 and above
mat Float UI Integer String Boolean Ta
ue X X X X X X X
ge X X X X X X X
ner X X X X X X X
t X X X X X X X
rement X X X X X X
ps X X X X X X
</pre> | <pre>(1) Required for IBIS Version 5.1 and above as the first
reserved parameter, and illegal for IBIS Version 5.0
(2) Illegal for Version 5.1 and above
mat Float UI Integer String Boolean Ta
</pre>
 | <pre>(1) Required for IBIS Version 5.1 and above as the first
reserved parameter, and illegal for IBIS Version 5.0
(2) Illegal for Version 5.1 and above</pre> | <pre>(1) Required for IBIS Version 5.1 and above as the first
reserved parameter, and illegal for IBIS Version 5.0
(2) Illegal for Version 5.1 and above
mat Float UI Integer String Boolean Ta
ue X X X X X X X
ge X X X X X X X
ner X X X X X X X X
t X X X X X X X X X</pre> | <pre>(1) Required for IBIS Version 5.1 and above as the first
reserved parameter, and illegal for IBIS Version 5.0
(2) Illegal for Version 5.1 and above</pre> | <pre>(1) Required for IBIS Version 5.1 and above as the first
reserved parameter, and illegal for IBIS Version 5.0
(2) Illegal for Version 5.1 and above</pre>

 | <pre>(1) Required for IBIS Version 5.1 and above as the first
reserved parameter, and illegal for IBIS Version 5.0
(2) Illegal for Version 5.1 and above
mat Float UI Integer String Boolean Ta
ue X X X X X X X
ge X X X X X 2
ner X X X X X X 2
t X X X X X X 2
</pre> | <pre>(1) Required for IBIS Version 5.1 and above as the first
reserved parameter, and illegal for IBIS Version 5.0
(2) Illegal for Version 5.1 and above
mat Float UI Integer String Boolean Ta
ge X X X X X X X
her X X X X X X X</pre> | <pre>(1) Required for IBIS Version 5.1 and above as the first
reserved parameter, and illegal for IBIS Version 5.0
(2) Illegal for Version 5.1 and above
mat Float UI Integer String Boolean Ta
ge X X X X X X X
her X X X X X X X
t X X X X X X X X X</pre>

 | <pre>(1) Required for IBIS Version 5.1 and above as the first
reserved parameter, and illegal for IBIS Version 5.0
(2) Illegal for Version 5.1 and above
mat
Float UI Integer String Boolean Ta
ue X X X X X X
ge X X X X X
ner X X X X X X
t X X X X X X X</pre> | <pre>(1) Required for IBIS Version 5.1 and above as the first
reserved parameter, and illegal for IBIS Version 5.0
(2) Illegal for Version 5.1 and above
mat Float UI Integer String Boolean Ta
ue X X X X X X
ge X X X X X X
ner X X X X X X
t X X X X X X X
rement X X X X X X X</pre> | <pre>(1) Required for IBIS Version 5.1 and above as the first
reserved parameter, and illegal for IBIS Version 5.0
(2) Illegal for Version 5.1 and above
mat Float UI Integer String Boolean Ta
ue X X X X X X
ge X X X X X X
ner X X X X X X
t X X X X X X X
rement X X X X X X</pre> | <pre>(1) Required for IBIS Version 5.1 and above as the first
reserved parameter, and illegal for IBIS Version 5.0
(2) Illegal for Version 5.1 and above</pre> | <pre>(1) Required for IBIS Version 5.1 and above as the first
reserved parameter, and illegal for IBIS Version 5.0
(2) Illegal for Version 5.1 and above
mat Float UI Integer String Boolean T
ue X X X X X X
mer X X X X</pre> | <pre>(1) Required for IBIS Version 5.1 and above as the first
reserved parameter, and illegal for IBIS Version 5.0
(2) Illegal for Version 5.1 and above
mat Float UI Integer String Boolean Ta
ue X X X X X X X
ge X X X X X X
ner X X X X X X X
t X X X X X X X</pre>

 | <pre>(1) Required for IBIS Version 5.1 and above as the first
reserved parameter, and illegal for IBIS Version 5.0
(2) Illegal for Version 5.1 and above
at Float UI Integer String Boolean T
e X X X X X
e X X X X
er X X X X
er X X X X X
ement X X X X X
ement X X X X</pre> | <pre>(1) Required for IBIS Version 5.1 and above as the first
reserved parameter, and illegal for IBIS Version 5.0
(2) Illegal for Version 5.1 and above</pre>
 | <pre>(1) Required for IBIS Version 5.1 and above as the first
reserved parameter, and illegal for IBIS Version 5.0
(2) Illegal for Version 5.1 and above</pre> | <pre>(1) Required for IBIS Version 5.1 and above as the first
reserved parameter, and illegal for IBIS Version 5.0
(2) Illegal for Version 5.1 and above</pre>
 | <pre>(1) Required for IBIS Version 5.1 and above as the first
reserved parameter, and illegal for IBIS Version 5.0
(2) Illegal for Version 5.1 and above</pre> | <pre>(1) Required for IBIS Version 5.1 and above as the first
reserved parameter, and illegal for IBIS Version 5.0
(2) Illegal for Version 5.1 and above
mat Float UI Integer String Boolean Ta
ue X X X X X X
ge X X X X X X
her X X X X X X
t X X X X X X X
rement X X X X X X</pre>
 | <pre>(1) Required for IBIS Version 5.1 and above as the first
reserved parameter, and illegal for IBIS Version 5.0
(2) Illegal for Version 5.1 and above
at Float UI Integer String Boolean T
e X X X X X
e X X X X
er X X X X
er X X X X X
ement X X X X X
ement X X X X</pre> | <pre>(1) Required for IBIS Version 5.1 and above as the first
reserved parameter, and illegal for IBIS Version 5.0
(2) Illegal for Version 5.1 and above
at Float UI Integer String Boolean 7
e X X X X X
e X X X X
er X X X X
er X X X X X
ement X X X X X
ement X X X X</pre>
 | <pre>(1) Required for IBIS Version 5.1 and above as the first
reserved parameter, and illegal for IBIS Version 5.0
(2) Illegal for Version 5.1 and above</pre>
 | <pre>(1) Required for IBIS Version 5.1 and above as the first
reserved parameter, and illegal for IBIS Version 5.0
(2) Illegal for Version 5.1 and above</pre>
 | <pre>(1) Required for IBIS Version 5.1 and above as the first
reserved parameter, and illegal for IBIS Version 5.0
(2) Illegal for Version 5.1 and above
at Float UI Integer String Boolean T
e X X X X X
e X X X
er X X X X</pre> | <pre>(1) Required for IBIS Version 5.1 and above as the first
reserved parameter, and illegal for IBIS Version 5.0
(2) Illegal for Version 5.1 and above</pre> | <pre>(1) Required for IBIS Version 5.1 and above as the first
reserved parameter, and illegal for IBIS Version 5.0
(2) Illegal for Version 5.1 and above
mat Float UI Integer String Boolean Ta
ue X X X X X X
ge X X X X X
ner X X X X X X
t X X X X X X X</pre> | <pre>(1) Required for IBIS Version 5.1 and above as the first
reserved parameter, and illegal for IBIS Version 5.0
(2) Illegal for Version 5.1 and above</pre>
 | <pre>(1) Required for IBIS Version 5.1 and above as the first
reserved parameter, and illegal for IBIS Version 5.0
(2) Illegal for Version 5.1 and above
mat Float UI Integer String Boolean Ta
ue X X X X X X X
ge X X X X X X 2
ner X X X X X X 2
t X X X X X X 2
</pre>
 | <pre>(1) Required for IBIS Version 5.1 and above as the first
reserved parameter, and illegal for IBIS Version 5.0
(2) Illegal for Version 5.1 and above</pre> | <pre>(1) Required for IBIS Version 5.1 and above as the first
reserved parameter, and illegal for IBIS Version 5.0
(2) Illegal for Version 5.1 and above
mat Float UI Integer String Boolean Ta
ue X X X X X X X
ge X X X X X X
ner X X X X X X X
t X X X X X X X X
</pre> | <pre>(1) Required for IBIS Version 5.1 and above as the first
reserved parameter, and illegal for IBIS Version 5.0
(2) Illegal for Version 5.1 and above
mat Float UI Integer String Boolean Ta</pre>
 | <pre>(1) Required for IBIS Version 5.1 and above as the first
reserved parameter, and illegal for IBIS Version 5.0
(2) Illegal for Version 5.1 and above
nat Float UI Integer String Boolean Take</pre> | <pre>(1) Required for IBIS Version 5.1 and above as the first
reserved parameter, and illegal for IBIS Version 5.0
(2) Illegal for Version 5.1 and above</pre> | <pre>(1)
Required for IBIS Version 5.1 and above as the first
reserved parameter, and illegal for IBIS Version 5.0
(2) Illegal for Version 5.1 and above</pre> | <pre>(1) Required for IBIS Version 5.1 and above as the first
reserved parameter, and illegal for IBIS Version 5.0
(2) Illegal for Version 5.1 and above
at Float UI Integer String Boolean T</pre> | <pre>(1) Required for IBIS Version 5.1 and above as the first
reserved parameter, and illegal for IBIS Version 5.0
(2) Illegal for Version 5.1 and above</pre> | <pre>(1) Required for IBIS Version 5.1 and above as the first
reserved parameter, and illegal for IBIS Version 5.0
(2) Illegal for Version 5.1 and above
at Float UI Integer String Boolean T
e X X X X X X
e X X X X
er X X X X X
</pre> |
| reserved parameter, and illegal for IBIS Version 5.0
(2) Illegal for Version 5.1 and above
 | reserved parameter, and illegal for IBIS Version 5.0
(2) Illegal for Version 5.1 and above
Data Type
t Float UI Integer String Boolean Tap
X X X X X X X X
X X X X X X X X | reserved parameter, and illegal for IBIS Version 5.0
(2) Illegal for Version 5.1 and above
Data Type
rmat Float UI Integer String Boolean Tag
lue X X X X X X X
nge X X X X X X
rner X X X X X X X
st X X X X X X X
crement X X X X X X
eps X X X X X X X
X X X X X X X X X X X X

 | reserved parameter, and illegal for IBIS Version 5.0
(2) Illegal for Version 5.1 and above
Data Type
Temat Float UI Integer String Boolean Tag
Lue X X X X X X X
nge X X X X X X X
rener X X X X X X X
st X X X X X X X
erement X X X X X X X
assian X X X X X X
Lue X X X X X X X X X X X
Lue X X X X X X X X X X
Lue X X X X X X X X X X
Lue X X X X X X X X X X X
Lue X X X X X X X X X X X X
Lue X X X X X X X X X X X X X X X X X X

 | reserved parameter, and illegal for IBIS Version 5.0
(2) Illegal for Version 5.1 and above
Data Type
rmat Float UI Integer String Boolean Ta
lue X X X X X X X
nge X X X X X X X
rner X X X X X X X
st X X X X X X X
erement X X X X X X X
lussian X X X X X X X
lussian X X X X X X X X X X X X X X X X X X
 | reserved parameter, and illegal for IBIS Version 5.0
(2) Illegal for Version 5.1 and above
Data Type
Temat Float UI Integer String Boolean Ta
lue X X X X X X X
nge X X X X X X X
cner X X X X X X X
st X X X X X X X
eps X X X X X X
lassian X X X

 | reserved parameter, and illegal for IBIS Version 5.0
(2) Illegal for Version 5.1 and above
Data Type
rmat Float UI Integer String Boolean Ta
lue X X X X X X X
nge X X X X X X X
rner X X X X X X X
st X X X X X X X
crement X X X X X X X
lussian X X X X X X X
lussian X X X X X X X X X X X X X X X X X X

 | reserved parameter, and illegal for IBIS Version 5.0
(2) Illegal for Version 5.1 and above
Data Type
rmat Float UI Integer String Boolean Ta
lue X X X X X X X
nge X X X X X X X
rner X X X X X X X
st X X X X X X X
crement X X X X X X
assian X X X X X
Lussian X X X X X X X X X X X X X X X X X X

 | reserved parameter, and illegal for IBIS Version 5.0
(2) Illegal for Version 5.1 and above
Data Type
rmat Float UI Integer String Boolean Ta
lue X X X X X X X
nge X X X X X X X
rner X X X X X X X
st X X X X X X X
crement X X X X X X
ussian X X X
 | reserved parameter, and illegal for IBIS Version 5.0
(2) Illegal for Version 5.1 and above
Data Type
Tmat Float UI Integer String Boolean Ta
Lue X X X X X X X
nge X X X X X X X
cner X X X X X X X
st X X X X X X X
erement X X X X X X X
lassian X X X X X X X
Lassian X X X

 | reserved parameter, and illegal for IBIS Version 5.0
(2) Illegal for Version 5.1 and above
Data Type
rmat Float UI Integer String Boolean Ta
lue X X X X X X X
nge X X X X X X 2
nge X X X X X 2
rner X X X X X 2
st X X X X X 2
crement X X X 2
ussian X X 2
 | reserved parameter, and illegal for IBIS Version 5.0
(2) Illegal for Version 5.1 and above
Data Type
Tmat Float UI Integer String Boolean Ta
ue X X X X X X X
tge X X X X X X X
therement X X X X X X X
erement X X X X X X X
tsian X X X X X X X X X
lessian X X X X X X X X X X X X X X X X X X | reserved parameter, and illegal for IBIS Version 5.0
(2) Illegal for Version 5.1 and above
Data Type
mat Float UI Integer String Boolean Ta
ue X X X X X X X
ge X X X X X X X
ner X X X X X X X
ner X X X X X X X
ps X X X X X X X
Ps X X X X X X X
Mage X X X X X X X X X
X X X X X X X X X X | reserved parameter, and illegal for IBIS Version 5.0
(2) Illegal for Version 5.1 and above
Data Type
mat Float UI Integer String Boolean Ta
ue X X X X X X X
ge X X X X X X X
ner X X X X X X X
t X X X X X X X X
rement X X X X X X X X
 | reserved parameter, and illegal for IBIS Version 5.0
(2) Illegal for Version 5.1 and above
Data Type
nat Float UI Integer String Boolean Ta
le X X X X X X X
ge X X X X X X X
her X X X X X X X X
X X X X X X X X X X
L X X X X X X X X X X X | reserved parameter, and illegal for IBIS Version 5.0
(2) Illegal for Version 5.1 and above
Data Type
mat Float UI Integer String Boolean Ta
ue X X X X X X X
ge X X X X X 2
ner X X X X X X 2
t X X X X X X X 2
t X X X X X X X 2
t X X X X X X X 2
t X X X X X X X 2
t X X X X X X X 2
t X X X X X X X 2
t X X X X X X X X 2
t X X X X X X X X 2
t X X X X X X X X 2
t X X X X X X X X 2
t X X X X X X X X 2
t X X X X X X X X 2
t X X X X X X X X 2
t X X X X X X X X 2
t X X X X X X X X 2
t X X X X X X X X 2
t X X X X X X X X 2
t X X X X X X X X 2
t X X X X X X X X 2
t X X X X X X X X X 2
t X X X X X X X X 2
t X X X X X X X X 2
t X X X X X X X X 2
t X X X X X X X X X 2
t X X X X X X X X X 2
t X X X X X X X X X 2
t X X X X X X X X X 2
t X X X X X X X X X 2
t X X X X X X X X X 2
t X X X X X X X X X X 2
t X X X X X X X X X X X 2
t X X X X X X X X X X X X 2
t X X X X X X X X X X X X X 2
t X X X X X X X X X X X X X X X X X X | reserved parameter, and illegal for IBIS Version 5.0
(2) Illegal for Version 5.1 and above
Data Type
nat Float UI Integer String Boolean Ta
le X X X X X X X
ge X X X X X X 2
her X X X X X X 2
 X X X X X X 2
 X X X X X 2
 X X X X X 2
 X X X X X 2
 X X X X X 2
 X X X X X 2
 X X X X X 2
 X X X X X 2
 X X X X X 2
 X X X X X 2
 X X X X X 2
 X X X X X 2
 X X X X X 2
 X X X X X 2
 X X X X X 2
 X X X X X 2
 X X X X X 2
 X X X X X 2
 X X X X X 2
 X X X X X 2
 X X X X X 2
 X X X X X 2
 X X X X X 2
 X X X X X 2
 X X X X X 2
 X X X X X 2
 X X X X X 2
 X X X X X 2
 X X X X X 2
 X X X X X 2
 X X X X X 2
 X X X X X 2
 X X X X X 2
 X X X X X 2
 X X X X X 2
 X X X X X 2
 X X X X X 2
 X X X X X 2
 X X X X X 2
 X X X X X 2
 X X X X X 2
 X X X X X 2
 X X X X X 2
 X X X X X 2
 X X X X X 2
 X X X X X 2
 X X X X X 2
 X X X X X 2
 X X X X X 2
 X X X X X 2
 X X X X X 2
 X X X X X 2
 X X X X X 2
 X X X X X X 2
 X X X X X X 2
 X X X X X X 2
 X X X X X X 2
 X X X X X X X 2
 X X X X X X X 2
 X X X X X X X 2
 X X X X X X X 2
 X X X X X X X 2
 X X X X X X X 2
 X X X X X X X 2
 X X X X X X X X 2
 X X X X X X X X 2
 X X X X X X X X 2
 X X X X X X X X X 2
 X X X X X X X X X 2
 X X X X X X X X X X X 2
 X X X X X X X X X X X X X X X X X X X | reserved parameter, and illegal for IBIS Version 5.0
(2) Illegal for Version 5.1 and above
Data Type
nat Float UI Integer String Boolean Ta
ne X X X X X X 2
ge X X X X 2
ner X X X X X 2
 X X X X X 2
 X X X X X 2
 X X X X 2
 X X X X 2
 X X X X 2
 X X X X 2
 X X X X 2
 X X X X 2
 X X X X 2
 X X X X 2
 X X X X 2
 X X X X 2
 X X X X 2
 X X X X 2
 X X X X 2
 X X X X 2
 X X X X 2
 X X X X 2
 X X X X 2
 X X X X 2
 X X X X 2
 X X X X 2
 X X X X 2
 X X X X 2
 X X X X 2
 X X X X 2
 X X X X 2
 X X X X 2
 X X X X 2
 X X X X 2
 X X X X 2
 X X X X 2
 X X X X 2
 X X X X 2
 X X X X 2
 X X X X 2
 X X X X 2
 X X X X 2
 X X X X 2
 X X X X 2
 X X X X 2
 X X X X 2
 X X X X 2
 X X X X 2
 X X X X 2
 X X X X 2
 X X X X 2
 X X X X 2
 X X X X 2
 X X X X 2
 X X X X 2
 X X X X X 2
 X X X X X 2
 X X X X X 2
 X X X X X 2
 X X X X X 2
 X X X X X 2
 X X X X X 2
 X X X X X 2
 X X X X X 2
 X X X X X 2
 X X X X X 2
 X X X X X 2
 X X X X X 2
 X X X X X X 2
 X X X X X X 2
 X X X X X X 2
 X X X X X X 2
 X X X X X X X 2
 X X X X X X X 2
 X X X X X X X 2
 X X X X X X X 2
 X X X X X X X X 2
 X X X X X X X X 2
 X X X X X X X X 2
 X X X X X X X X X X 2
 X X X X X X X X X 2
 X X X X X X X X X X X X X X X X X X X

 | reserved parameter, and illegal for IBIS Version 5.0
(2) Illegal for Version 5.1 and above
Data Type
mat Float UI Integer String Boolean Ta
ue X X X X X X X
ge X X X X X 2
ner X X X X X X 2
t X X X X X X 2
t X X X X X X 2 | reserved parameter, and illegal for IBIS Version 5.0
(2) Illegal for Version 5.1 and above
Data Type
mat Float UI Integer String Boolean Ta
le X X X X X X X
ge X X X X X X 2
her X X X X X X 2
X X X X X X 2
Le X X X X X 2
her X X X X X X 2
X X X X X X X X 2
X X X X X X X X 2
X X X X X X X X X 2
X X X X X X X X 2
X X X X X X X X X X 2
X X X X X X X X X X X X X X X X X X X | reserved parameter, and illegal for IBIS Version 5.0
(2) Illegal for Version 5.1 and above
Data Type
mat Float UI Integer String Boolean Ta
le X X X X X X X
ge X X X X X X 2
her X X X X X X 2
t X X X X X X X 2
t X X X X X X X 2
t X X X X X X X 2
t X X X X X X X 2
t X X X X X X X 2
t X X X X X X X X 2
t X X X X X X X X X 2
t X X X X X X X X X 2
t X X X X X X X X X 2
t X X X X X X X X X X 2
t X X X X X X X X X X 2
t X X X X X X X X X X 2
t X X X X X X X X X X X 2
t X X X X X X X X X X X X X X X X X X

 | reserved parameter, and illegal for IBIS Version 5.0
(2) Illegal for Version 5.1 and above
Data Type
mat Float UI Integer String Boolean Ta
ue X X X X X X X
ge X X X X X X
ner X X X X X X X
t X X X X X X X X | reserved parameter, and illegal for IBIS Version 5.0
(2) Illegal for Version 5.1 and above
 | reserved parameter, and illegal for IBIS Version 5.0
(2) Illegal for Version 5.1 and above
Data Type
mat Float UI Integer String Boolean Ta
ue X X X X X X X
ge X X X X X X
ner X X X X X X
t X X X X X X X
rement X X X X X X X | reserved parameter, and illegal for IBIS Version 5.0
(2) Illegal for Version 5.1 and above
Data Type
nat Float UI Integer String Boolean T
le X X X X X X
ge X X X X
her X X X X X X
X X X X X X | reserved parameter, and illegal for IBIS Version 5.0
(2) Illegal for Version 5.1 and above
Data Type
Tmat Float UI Integer String Boolean T
ue X X X X X X
nge X X X X
ener X X X X X
st X X X X X X | reserved parameter, and illegal for IBIS Version 5.0
(2) Illegal for Version 5.1 and above
Data Type
mat Float UI Integer String Boolean Ta
ue X X X X X X X
ge X X X X X X
ner X X X X X X X
t X X X X X X X
 | reserved parameter, and illegal for IBIS Version 5.0
(2) Illegal for Version 5.1 and above
Data Type
at Float UI Integer String Boolean T
e X X X X X X
e X X X X
er X X X X X
er X X X X X
ement X X X X X
ement X X X X
ement X X X X
 | reserved parameter, and illegal for IBIS Version 5.0
(2) Illegal for Version 5.1 and above
Data Type
at Float UI Integer String Boolean T
e X X X X X
e X X X X
er X X X X
er X X X X X
ement X X X X X
ement X X X X
ement X X X X
 | reserved parameter, and illegal for IBIS Version 5.0
(2) Illegal for Version 5.1 and above
Data Type
at Float UI Integer String Boolean T
e X X X X X X
er X X X X X
er X X X X X
er X X X X X
er X X X X X X
er X X X X X X
er X X X X X X
er X X X X X X
er X X X X X X
ement X X X X X | reserved parameter, and illegal for IBIS Version 5.0
(2) Illegal for Version 5.1 and above
Data Type
mat Float UI Integer String Boolean T
le X X X X X X
ge X X X X
her X X X X X
her X X X X X
cement X X X X X
rement X X X X X | reserved parameter, and illegal for IBIS Version 5.0
(2) Illegal for Version 5.1 and above
Data Type
t Float UI Integer String Boolean T
k X X X X X X
k X X X X X
k X X X X X
k X X X X X X
k X X X X X X
k X X X X X X
k X X X X X X
k X X X X X X
k X X X X X X
k X X X X X X
k X X X X X X
k X X X X X X
k X X X X X X X
k X X X X X X X
k X X X X X X X
k X X X X X X X X
k X X X X X X X X X
k X X X X X X X X X X
k X X X X X X X X X X X X X X X X X X | reserved parameter, and illegal for IBIS Version 5.0
(2) Illegal for Version 5.1 and above
Data Type
mat Float UI Integer String Boolean Ta
ue X X X X X X X
ge X X X X X X
ner X X X X X X X
t X X X X X X X
rement X X X X X X X

 | reserved parameter, and illegal for IBIS Version 5.0
(2) Illegal for Version 5.1 and above
Data Type
at Float UI Integer String Boolean T
e X X X X X X
e X X X X
er X X X X X
er X X X X X
ement X X X X X
ement X X X X
ement X X X X | reserved parameter, and illegal for IBIS Version 5.0
(2) Illegal for Version 5.1 and above
Data Type
at Float UI Integer String Boolean T
e X X X X X X
e X X X X X
er X X X X X
er X X X X X
ement X X X X X
X X X X X
Ement X X X X X
Ement X X X X
 | reserved parameter, and illegal for IBIS Version 5.0
(2) Illegal for Version 5.1 and above
Data Type
t Float UI Integer String Boolean T
X X X X X X
X X X X X
x X X X X
ment X X X X X
X X X X X
X X X X X
X X X X | reserved parameter, and illegal for IBIS Version 5.0
(2) Illegal for Version 5.1 and above
Data Type
nat Float UI Integer String Boolean T
ne X X X X X
ge X X X X
her X X X X X
X X X X X
X X X X X
Mer X X X X X X
X X X X X X

 | reserved parameter, and illegal for IBIS Version 5.0
(2) Illegal for Version 5.1 and above
Data Type
at Float UI Integer String Boolean T
e X X X X X
e X X X X
er X X X X
 X X X X X X
 X X X X X X
 X X X X X X
 X X X X X X
 X X X X X X
 X X X X X X
 X X X X X X
 X X X X X X
 X X X X X X
 X X X X X X X
 X X X X X X X
 X X X X X X X | reserved parameter, and illegal for IBIS Version 5.0
(2) Illegal for Version 5.1 and above
 | reserved parameter, and illegal for IBIS Version 5.0
(2) Illegal for Version 5.1 and above | reserved parameter, and illegal for IBIS Version 5.0
(2) Illegal for Version 5.1 and above
Data Type
nat Float UI Integer String Boolean Ta
le X X X X X X X
pe X X X X X X X
ler X X X X X X X X
ler X X X X X X X X X
 | reserved parameter, and illegal for IBIS Version 5.0
(2) Illegal for Version 5.1 and above
Data Type
mat Float UI Integer String Boolean Ta
ue X X X X X X X
ge X X X X X 2
ner X X X X X X 2
t X X X X X X 2
L X X X X X 2
T | reserved parameter, and illegal for IBIS Version 5.0
(2) Illegal for Version 5.1 and above
Data Type
nat Float UI Integer String Boolean Ta
ne X X X X X X X
ge X X X X X X 2
ner X X X X X X 2
X X X X X X 2
Ner X X X X X X 2
X X X X X X 2
Ner X X X X X X 2
X X X X X X X X 2
X X X X X X X 2
X X X X X X X 2
X X X X X X X X X 2
X X X X X X X X X X X X X 2
X X X X X X X X X X X X X X X X X X X
 | reserved parameter, and illegal for IBIS Version 5.0
(2) Illegal for Version 5.1 and above
Data Type
mat Float UI Integer String Boolean Ta
ue X X X X X X X
ge X X X X X X
ner X X X X X X X
t X X X X X X X X | reserved parameter, and illegal for IBIS Version 5.0
(2) Illegal for Version 5.1 and above
Data Type
mat Float UI Integer String Boolean Ta
le X X X X X X 2
ge X X X X 2
her X X X X X 2
X X X X X X X 2
X X X X X X X X 2
X X X X X X X X 2
X X X X X X X X X X 2
X X X X X X X X X X X X X X X X X X X | reserved parameter, and illegal for IBIS Version 5.0
(2) Illegal for Version 5.1 and above
Data Type
nat Float UI Integer String Boolean Ta
le X X X X X X
ge X X X X X
her X X X X X X
X X X X X X
X X X X X X X
 | reserved parameter, and illegal for IBIS Version 5.0
(2) Illegal for Version 5.1 and above
Data Type
nat Float UI Integer String Boolean T
le X X X X X X
pe X X X X
ler X X X X X | reserved parameter, and illegal for IBIS Version 5.0
(2) Illegal for Version 5.1 and above
Data Type
at Float UI Integer String Boolean T
e X X X X X
e X X X X
er X X X X X | reserved parameter, and illegal for IBIS Version 5.0
(2) Illegal for Version 5.1 and above
Data Type
at Float UI Integer String Boolean T
e X X X X X X
er X X X X X
Fr X X X X X X |
reserved parameter, and illegal for IBIS Version 5.0
(2) Illegal for Version 5.1 and above
Data Type
nat Float UI Integer String Boolean T
le X X X X X X
Je X X X X
ler X X X X X | reserved parameter, and illegal for IBIS Version 5.0
(2) Illegal for Version 5.1 and above
Data Type
at Float UI Integer String Boolean T
e X X X X X X
e X X X X
er X X X X X |
| Format Float UI Integer String Boolean
 | t Float UI Integer String Boolean Tag
 X X X X X X X
 X X X X X X X
 X X X X | rmat Float UI Integer String Boolean Ta
lue X X X X X X X
nge X X X X X X
rner X X X X X X
st X X X X X X X
crement X X X X X X
eps X X X X X X

 | rmat Float UI Integer String Boolean Tag
lue X X X X X X X X
nge X X X X X X X
rner X X X X X X X
st X X X X X X X X
crement X X X X X X X
ps X X X X X X X
assian X X

 | rmat Float UI Integer String Boolean Ta
lue X X X X X X X
nge X X X X X X X
rner X X X X X X X
st X X X X X X X X
crement X X X X X X X
sisian X X X X X X X
ussian X X
 | rmat Float UI Integer String Boolean Ta
lue X X X X X X X
nge X X X X X X X
rner X X X X X X X
st X X X X X X X X
crement X X X X X X X
sisian X X X X X X X
ussian X X

 | rmat Float UI Integer String Boolean Ta
lue X X X X X X X
nge X X X X X X X
rner X X X X X X X
st X X X X X X X
crement X X X X X X X
eps X X X X X X
ussian X X

 | rmat Float UI Integer String Boolean Ta
lue X X X X X X X
nge X X X X X X
rner X X X X X X X
st X X X X X X X
crement X X X X X X X
eps X X X X X X
ussian X X

 | rmat Float UI Integer String Boolean Ta
lue X X X X X X X
nge X X X X X X
rner X X X X X X X
st X X X X X X X
crement X X X X X X X
eps X X X X X X
ussian X X
 | rmat Float UI Integer String Boolean Ta
lue X X X X X X X
nge X X X X X X
rner X X X X X X X
st X X X X X X X
crement X X X X X X X
pps X X X X X X
ussian X X

 | rmat Float UI Integer String Boolean Ta
lue X X X X X X X
nge X X X X X X X
rner X X X X X X X
st X X X X X X X
crement X X X X X X X
eps X X X X X 2
ussian X X
 | mat Float UI Integer String Boolean Ta
ue X X X X X X X X
age X X X X X X X
mer X X X X X X X
st X X X X X X X X
erement X X X X X X X
aps X X X X X X X
assian X X | mat Float UI Integer String Boolean Ta ue X X X X X X X ge X X X X X X X X ner X X X X X X X X t X X X X X X X X ps X | mat Float UI Integer String Boolean TaueXXXXXgeXXXXXnerXXXXXtXXXXXrementXXXXX
 | nat Float UI Integer String Boolean Ta
le X X X X X X X
ge X X X X X X X
her X X X X X X X
X X X X X X X X X X
X X X X | mat Float UI Integer String Boolean Tage ue X | nat Float UI Integer String Boolean Ta
ne X X X X X X X
ge X X X X X X X
her X X X X X X X X
 X X X X X X X X X X | Inat Imat

 | mat Float UI Integer String Boolean Tage ue X | nat Float UI Integer String Boolean Ta
le X X X X X X X
ge X X X X X X X
her X X X X X X X
X X X X X X X X X X
X X X X | nat Float UI Integer String Boolean Ta
ue X X X X X X X
ge X X X X X X X
ner X X X X X X X
t X X X X X X X X

 | mat Float UI Integer String Boolean Tage ue X X X X X ge X X X X X ner X X X X X t X X X X X | mat Float UI Integer String Boolean Tage ue
 X | mat Float UI Integer String Boolean Tage ue X | Integer String Boolean Toolean Integer X X X X | Imat Imat | mat Float UI Integer String Boolean Tage ue X
 | at
Float UI Integer String Boolean T
e X X X X X X
e X X X X
er X X X X
 X X X X X
 X X X X X
ement X X X | at Float UI Integer String Boolean T
e X X X X X X
e X X X X
er X X X X
 X X X X X
ement X X X X
 X X X X X
 X X X X
 | et Float UI Integer String Boolean T
e X X X X X X
e X X X X X
er X X X X
x X X X
x X X X X X
x X X X X X X
x X X X X X X X
x X X X X X X X X X X X X X X X X X X X | nat Float UI Integer String Boolean T
ae X X X X X X
ge X X X X
her X X X X
x X X X
her X X X X X
x X X X X X
x X X X X X X
x X X X X X X X X X X X X X X X X X X X | t Float UI Integer String Boolean T
 | mat Float UI Integer String Boolean Ta
ue X X X X X X X
ge X X X X X X
ner X X X X X X
t X X X X X X X
rement X X X X
 | at Float UI Integer String Boolean T
e X X X X X X
e X X X X
er X X X X
 X X X X X
ement X X X X
 X X X X X
 X X X X | at Float UI Integer String Boolean T
e X X X X X X
e X X X X X
er X X X X
X X X X
er X X X X X
 X X X X X X
 | t Float UI Integer String Boolean T
 X X X X X X
 X X X X X
 X X X X
 X X X
 X X X X | nat Float UI Integer String Boolean T
ne X X X X X X
ge X X X X
her X X X X X
 X X X X X X
X X X X X

 | at Float UI Integer String Boolean T
e X X X X X X
e X X X X
er X X X X
 X X X X X
 X X X X X
 X X X X | Inat Imat Imat | mat Float UI Integer String Boolean Tage ue X X X X X ge X X X X X X ner X X X X X X t X X X X X X | Inat Imat
 | mat Float UI Integer String Boolean Tage ue X | Inat Imat
 | mat Float UI Integer String Boolean Tage ue X | nat Float UI Integer String Boolean Ta
le X X X X X X X
ge X X X X X X X
her X X X X X X X
X X X X X X X X X X
X X X X | Integer String Boolean Table Imat Imat Imat Imat Imat Imat Imat Imat Imat Imat Imat <th>hat Float UI Integer String Boolean T
He X X X X X X
Je X X X X X
Je X X X X
Her X X X X X
Ler X X X X X</th> <th>at Float UI Integer String Boolean T
e X X X X X X
e X X X X
er X X X X
er X X X X</th> <th>at Float UI Integer String Boolean T
e X X X X X X
e X X X X
er X X X X
er X X X X X
er X X X X X X</th> <th>hat Float UI Integer String Boolean T
he X X X X X X
ge X X X X
her X X X X
X X X X</th> <th>at Float UI Integer String Boolean T
e X X X X X X
e X X X X
er X X X X
er X X X X</th>
 | hat Float UI Integer String Boolean T
He X X X X X X
Je X X X X X
Je X X X X
Her X X X X X
Ler X X X X X | at Float UI Integer String Boolean T
e X X X X X X
e X X X X
er X X X X
er X X X X | at Float UI Integer String Boolean T
e X X X X X X
e X X X X
er X X X X
er X X X X X
er X X X X X X | hat Float UI Integer String Boolean T
he X X X X X X
ge X X X X
her X X X X
X X X X | at Float UI Integer String Boolean T
e X X X X X X
e X X X X
er X X X X
er X X X X
 |
| | X X X X | nge X X X X X
rner X X X X X X X
st X X X X X X X X
crement X X X X X X X
eps X X X X X X

 | nge X X X X X X
rner X X X X X X X X
st X X X X X X X X X
crement X X X X X X X X
eps X X X X X X X X
assian X X

 | nge X X X X X cner X X X X X X st X X X X X X crement X X X X X X eps X X X X X ussian X X X X
 | nge X X X X X cner X X X X X X st X X X X X X crement X X X X X X eps X X X X X ussian X X X X

 | nge X X X X X rner X X X X X X st X X X X X X crement X X X X X X eps X X X X X ussian X X X X

 | nge X X X X X rner X X X X X X st X X X X X X crement X X X X X X eps X X X X X ussian X X X X

 | nge X X X X X X rner X X X X X X X st X X X X X X X crement X X X X X X eps X X X X X ussian X X X X
 | nge X X X X X X
cner X X X X X X X X
st X X X X X X X X X
crement X X X X X X X X
eps X X X X X X X X
ussian X X

 | nge X X X X X rner X X X X X X st X X X X X X crement X X X X X eps X X X X X ussian X X X X
 | Inge X X X X Inner X X X X X Inter X X X X X Inter X X X X X Inter X X X X X Intersection X X X X | ge X X X X ner X X X X X t X X X X X rement X X X X X ps X X X X X | geXXXXnerXXXXXtXXXXXrementXXXXX | ge X X X X p
ner X X X X X X X 2
C X X X X X X 2
 | ge X | ge X X X X p
ner X X X X X X X 2
C X X X X X X 2 | ge X X X X 2
her X X X X X X 2
X X X X X X 2

 | ge X X X X ner X X X X X t X X X X X | ge X X X X p
ner X X X X X X X 2
c X X X X X X 2 | ge X
X
 | ge X
 X X | ge X X X X ner X X X X X t X X X X X rement X X X X X | ge X X X X ner X X X X X t X X X X X rement X X X X X | ge X X X
her X X X X X
X X X X X X | ige X X X
iner X X X X X
st X X X X X | ge X X X X ner X X X X X t X X X X X

 | e X X X er X X X X X X X X X ement X X X | e X X X er X X X X X X X X X ement X X X X
 | x x x x x x x x x x x x x x x x x x x x x ement x x x x x x x | geXXXherXXXXXXXXXXXXXXrementXXX
 | e X X X
r X X X X X
ment X X X X X
X X X X X X
x X X X X | ge X
 | e X X X er X X X X X X X X X ement X X X | x x x er X X X X X X X X X ement X X X X
 | x x x x x x x x x x x x x x x x x x
 | ge X X X
her X X X X X
X X X X X X
 | e X X X
er X X X X X
X X X X X X | ge X X X
her X X X X X
X X X X X X | ge X | re X X X X A A A A A A A A A A A A A A A
 | ge X X X X ner X X X X X t X X X X X
 | ye X X X X 12
her X X X X X X X 12
X X X X X X 12 | ge X | ge X
 | ge X X X
her X X X X X X
X X X X X X X | je X X X
Jer X X X X X | e X X X
er X X X X X
 | e X X X
er X X X X X | je X X X
Jer X X X X X | e X X X
er X X X X X |
| | | X X <td>X X<td>X X<td>X X<td>rner X X X X X X X X X X X X X X X X X X X</td><td>X X<td>X X<td>X X<td>x x<td>x x</td><td>ner X X X X X X X X X X X X X X
 X X</td><td>ner X</td><td>her X X X X X X X X X X X X X X X X X X X</td><td>ner X X X X X X X
t X X X X X X X</td><td>her X X X X X X X X X X X X X X X X X X X</td><td>her X X X X X X X X X X X X X X X X X X X</td><td>ner X X X X X X X
t X X X X X X X</td><td>her X X X X X X X X X X X X X X X X X X X</td><td>her X X X X X X X X X X X X X X X X X X X</td><td>ner X X X X X X X X X X X X X X X X X X X</td><td>ner X</td><td>ner X</td><td>her X X X X X X X X X X X X X X X X X X X</td><td>ner X X X X X X
st X X X X X</td><td>ner X X X X X X X
t X X X X X X X</td><td>er X</td><td>er X X X X X X X X X X ement X X X</td><td>X X</td><td>herXXXXXXXXXXXXx ementXXXXX</td><td>X X</td><td>ner X X X X X X
t X X X X X X
rement X X X X</td><td>x x</td><td>X X
 X X</td><td>r X X X X X
X X X X
ment X X X</td><td>ier X X X X X
X X X X X</td><td>er X X X X X X
X X X X X</td><td>her X X X X X X X X X X X X X X X X X X X</td><td>ner X X X X X X
t X X X X X X</td><td>ier X X X X X X X X X X X X X X X X X X X</td><td>ner X X X X X X X X X X X X X X X X X X X</td><td>ier X X X X X X X X X X X X X X X X X X X</td><td>ner X X X X X X X
t X X X X X X X</td><td>her X X X X X X X X X X X X X X X X X X X</td><td>her X X X X X X X X X X X X X X X X X X X</td><td>ier X X X X X</td><td>er X X X X X</td><td>er X X X X X</td><td>ier X X X X X</td><td>er X X X X X</td></td></td></td></td></td></td></td>
 | X X <td>X X<td>X X<td>rner X X X X X X X X X X X X X X X X X X X</td><td>X X<td>X X<td>X X<td>x x<td>x x</td><td>ner X</td><td>ner X X X X X X X
 X X</td><td>her X X X X X X X X X X X X X X X X X X X</td><td>ner X X X X X X X
t X X X X X X X</td><td>her X X X X X X X X X X X X X X X X X X X</td><td>her X X X X X X X X X X X X X X X X X X X</td><td>ner X X X X X X X
t X X X X X X X</td><td>her X X X X X X X X X X X X X X X X X X X</td><td>her X X X X X X X X X X X X X X X X X X X</td><td>ner X X X X X X X X X X X X X X X X X X X</td><td>ner X</td><td>ner X</td><td>her X X X X X X X X X X X X X X X X X X X</td><td>ner X X X X X X
st X X X X X</td><td>ner X X X X X X X
t X X X X X X X</td><td>er X</td><td>er X X X X X X X X X X ement X X X</td><td>X X</td><td>herXXXXXXXXXXXXx ementXXXXX</td><td>X X</td><td>ner X X X X X X
t X X X X X X
rement X X X X</td><td>x x</td><td>X X</td><td>r X X X X X
X X X X
ment X X X</td><td>ier X X X X X
X X X X X</td><td>er X X X X X X
X X X X X</td><td>her X X X X X X X X X X X X X X X X X X X</td><td>ner X X X X X X
t X X X X X X</td><td>ier X X X X X X X X X X X X X X X X X X X</td><td>ner X X X X X X X X X X X X X X X X X X X</td><td>ier X X X X X X X X X X X X X X X X X X X</td><td>ner X X X X X X X
t X X X X X X X</td><td>her X X X X X X X X X X X X X X X X X X X</td><td>her X X X X X X X X X X X X X X X X X X X</td><td>ier X X X X X</td><td>er X X X X X</td><td>er X X X X X</td><td>ier X X X X X</td><td>er X X X X X</td></td></td></td></td></td></td>
 | X X <td>X X<td>rner X X X X X X X X X X X X X X X X X X X</td><td>X X<td>X X<td>X X<td>x x<td>x x</td><td>ner X</td><td>ner X</td><td>her X X X X X X X X X X X X X X X X X X X</td><td>ner X X X X X X X
t X X X X X X X</td><td>her X X X X X X X X X X X X X X X X X X X</td><td>her X X X X X X X X X X X X X X X X X X X</td><td>ner X X X X X X X
t X X X X X X X</td><td>her X X X X X X X X X X X X X X X X X X X</td><td>her X X X X X X X X X X X X X X X X X X X</td><td>ner X X X X X X X X X X X X X X X X X X X</td><td>ner X
 X X</td><td>ner X</td><td>her X X X X X X X X X X X X X X X X X X X</td><td>ner X X X X X X
st X X X X X</td><td>ner X X X X X X X
t X X X X X X X</td><td>er X</td><td>er X X X X X X X X X X ement X X X</td><td>X X</td><td>herXXXXXXXXXXXXx ementXXXXX</td><td>X X</td><td>ner X X X X X X
t X X X X X X
rement X X X X</td><td>x x</td><td>X X</td><td>r X X X X X
X X X X
ment X X X</td><td>ier X X X X X
X X X X X</td><td>er X X X X X X
X X X X X</td><td>her X X X X X X X X X X X X X X X X X X X</td><td>ner X X X X X X
t X X X X X X</td><td>ier X X X X X X X X X X X X X X X X X X X</td><td>ner X X X X X X X X X X X X X X X X X X X</td><td>ier X X X X X X X X X X X X X X X X X X X</td><td>ner X X X X X X X
t X X X X X X X</td><td>her X X X X X X X X X X X X X X X X X X X</td><td>her X X X X X X X X X X X X X X X X X X X</td><td>ier X X X X X</td><td>er X X X X X</td><td>er X X X X X</td><td>ier X X X X X</td><td>er X X X X X</td></td></td></td></td></td> | X X <td>rner X X X X X X X X X X X X X X X X X X X</td> <td>X X
 X X<td>X X<td>X X<td>x x<td>x x</td><td>ner X</td><td>ner X</td><td>her X X X X X X X X X X X X X X X X X X X</td><td>ner X X X X X X X
t X X X X X X X</td><td>her X X X X X X X X X X X X X X X X X X X</td><td>her X X X X X X X X X X X X X X X X X X X</td><td>ner X X X X X X X
t X X X X X X X</td><td>her X X X X X X X X X X X X X X X X X X X</td><td>her X X X X X X X X X X X X X X X X X X X</td><td>ner X X X X X X X X X X X X X X X X X X X</td><td>ner X</td><td>ner X</td><td>her X X X X X X X X X X X X X X X X X X X</td><td>ner X X X X X X
st X X X X X</td><td>ner X X X X X X X
t X X X X X X X</td><td>er X</td><td>er X X X X X X X X X X ement X X
 X</td><td>X X</td><td>herXXXXXXXXXXXXx ementXXXXX</td><td>X X</td><td>ner X X X X X X
t X X X X X X
rement X X X X</td><td>x x</td><td>X X</td><td>r X X X X X
X X X X
ment X X X</td><td>ier X X X X X
X X X X X</td><td>er X X X X X X
X X X X X</td><td>her X X X X X X X X X X X X X X X X X X X</td><td>ner X X X X X X
t X X X X X X</td><td>ier X X X X X X X X X X X X X X X X X X X</td><td>ner X X X X X X X X X X X X X X X X X X X</td><td>ier X X X X X X X X X X X X X X X X X X X</td><td>ner X X X X X X X
t X X X X X X X</td><td>her X X X X X X X X X X X X X X X X X X X</td><td>her X X X X X X X X X X X X X X X X X X X</td><td>ier X X X X X</td><td>er X X X X X</td><td>er X X X X X</td><td>ier X X X X X</td><td>er X X X X X</td></td></td></td></td> | rner X X X X X X X X X X X X X X X X X X X

 | X X <td>X X<td>X X<td>x x<td>x x</td><td>ner X
 X X</td><td>ner X</td><td>her X X X X X X X X X X X X X X X X X X X</td><td>ner X X X X X X X
t X X X X X X X</td><td>her X X X X X X X X X X X X X X X X X X X</td><td>her X X X X X X X X X X X X X X X X X X X</td><td>ner X X X X X X X
t X X X X X X X</td><td>her X X X X X X X X X X X X X X X X X X X</td><td>her X X X X X X X X X X X X X X X X X X X</td><td>ner X X X X X X X X X X X X X X X X X X X</td><td>ner X</td><td>ner X</td><td>her X X X X X X X X X X X X X X X X X X X</td><td>ner X X X X X X
st X X X X X</td><td>ner X X X X X X X
t X X X X X X X</td><td>er X</td><td>er X X X X X X X X X X ement X X X</td><td>X X</td><td>herXXXXXXXXXXXXx ementXXXXX</td><td>X X</td><td>ner X X X X X X
t X X X X X X
rement X X X X</td><td>x x</td><td>X X</td><td>r X X X X X
X X X X
ment X X X</td><td>ier X X X X X
X X X X X</td><td>er X X X X X X
X X X X X</td><td>her X X X X X X X X X X X X X X X X X X X</td><td>ner X X X X X X
t X X X X X X</td><td>ier X X X X X X X X X X X X X X X X X X X</td><td>ner X X X X X X X X X X X X X X X X X X X</td><td>ier X X X X X X X X X X X X X X X X X X
X</td><td>ner X X X X X X X
t X X X X X X X</td><td>her X X X X X X X X X X X X X X X X X X X</td><td>her X X X X X X X X X X X X X X X X X X X</td><td>ier X X X X X</td><td>er X X X X X</td><td>er X X X X X</td><td>ier X X X X X</td><td>er X X X X X</td></td></td></td> | X X <td>X X<td>x x<td>x x</td><td>ner X</td><td>ner X</td><td>her X X X X X X X X X X X X X X X X X X X</td><td>ner X X X X X X X
t X X X X X X X</td><td>her X X X X X X X X X X X X X X X X X X X</td><td>her X X X X X X X X X X X X X X X X X X X</td><td>ner X X X X X X X
t X X X X X X X</td><td>her X X X X X X X X X X X X X X X X X X X</td><td>her X X X X X X X X X X X X X X X X X X X</td><td>ner X X X X X X X X X X X X X X X X X X X</td><td>ner X</td><td>ner X</td><td>her X X X X X X X X X X X X X X X X X X X</td><td>ner X X X X X X
st X X X X X</td><td>ner X X X X X X X
t X X X X X X X</td><td>er X
 X X</td><td>er X X X X X X X X X X ement X X X</td><td>X X</td><td>herXXXXXXXXXXXXx ementXXXXX</td><td>X X</td><td>ner X X X X X X
t X X X X X X
rement X X X X</td><td>x x</td><td>X X</td><td>r X X X X X
X X X X
ment X X X</td><td>ier X X X X X
X X X X X</td><td>er X X X X X X
X X X X X</td><td>her X X X X X X X X X X X X X X X X X X X</td><td>ner X X X X X X
t X X X X X X</td><td>ier X X X X X X X X X X X X X X X X X X X</td><td>ner X X X X X X X X X X X X X X X X X X X</td><td>ier X X X X X X X X X X X X X X X X X X X</td><td>ner X X X X X X X
t X X X X X X X</td><td>her X X X X X X X X X X X X X X X X X X X</td><td>her X X X X X X X X X X X X X X X X X X X</td><td>ier X X X X X</td><td>er X X X X X</td><td>er X X X X X</td><td>ier X X X X X</td><td>er X X X X X</td></td></td> | X X <td>x x<td>x x</td><td>ner X
 X X</td><td>ner X</td><td>her X X X X X X X X X X X X X X X X X X X</td><td>ner X X X X X X X
t X X X X X X X</td><td>her X X X X X X X X X X X X X X X X X X X</td><td>her X X X X X X X X X X X X X X X X X X X</td><td>ner X X X X X X X
t X X X X X X X</td><td>her X X X X X X X X X X X X X X X X X X X</td><td>her X X X X X X X X X X X X X X X X X X X</td><td>ner X X X X X X X X X X X X X X X X X X X</td><td>ner X</td><td>ner X</td><td>her X X X X X X X X X X X X X X X X X X X</td><td>ner X X X X X X
st X X X X X</td><td>ner X X X X X X X
t X X X X X X X</td><td>er X</td><td>er X X X X X X X X X X ement X X X</td><td>X X</td><td>herXXXXXXXXXXXXx ementXXXXX</td><td>X X</td><td>ner X X X X X X
t X X X X X X
rement X X X X</td><td>x x</td><td>X X
 X X X X X X X X X X X X X</td><td>r X X X X X
X X X X
ment X X X</td><td>ier X X X X X
X X X X X</td><td>er X X X X X X
X X X X X</td><td>her X X X X X X X X X X X X X X X X X X X</td><td>ner X X X X X X
t X X X X X X</td><td>ier X X X X X X X X X X X X X X X X X X X</td><td>ner X X X X X X X X X X X X X X X X X X X</td><td>ier X X X X X X X X X X X X X X X X X X X</td><td>ner X X X X X X X
t X X X X X X X</td><td>her X X X X X X X X X X X X X X X X X X X</td><td>her X X X X X X X X X X X X X X X X X X X</td><td>ier X X X X X</td><td>er X X X X X</td><td>er X X X X X</td><td>ier X X X X X</td><td>er X X X X X</td></td> | x x <td>x x</td> <td>ner X</td> <td>ner X</td> <td>her X X X X X X X X X X X X X X X X X X X</td> <td>ner X X X X X X X
t X X X X X X X</td> <td>her X X X X X X X X X X X X X X X X X X X</td> <td>her X X X X X X X X X X X X X X X X X X X</td> <td>ner X X X X X X X
t X X X X X X X</td> <td>her X X X X X X X X X X X X X X X X X X X</td> <td>her X X X X X X X X X X X X X X X X X X X</td> <td>ner X X X X X X X X X X X X X X X X X X X</td> <td>ner X</td> <td>ner X</td> <td>her X X X X X X X X X X X X X X X X X X X</td> <td>ner X X X X X X
st X X X X X</td> <td>ner X X X X X X X
t X X X X X X X</td> <td>er X</td> <td>er X X X X X X X X X X ement X X X</td> <td>X X
 X X</td> <td>herXXXXXXXXXXXXx ementXXXXX</td> <td>X X</td> <td>ner X X X X X X
t X X X X X X
rement X X X X</td> <td>x x</td> <td>X X</td> <td>r X X X X X
X X X X
ment X X X</td> <td>ier X X X X X
X X X X X</td> <td>er X X X X X X
X X X X X</td> <td>her X X X X X X X X X X X X X X X X X X X</td> <td>ner X X X X X X
t X X X X X X</td> <td>ier X X X X X X X X X X X X X X X X X X X</td> <td>ner X X X X X X X X X X X X X X X X X X X</td> <td>ier X X X X X X X X X X X X X X X X X X X</td> <td>ner X X X X X X X
t X X X X X X X</td> <td>her X X X X X X X X X X X X X X X X X X X</td> <td>her X X X X X X X X X X X X X X X X X X X</td> <td>ier X X X X X</td> <td>er X X X X X</td> <td>er X X X X X</td> <td>ier X X X X X</td> <td>er X X X X X</td> | x | ner X | ner X
 X X X X X X | her X X X X X X X X X X X X X X X X X X X | ner X X X X X X X
t X X X X X X X | her X X X X X X X X X X X X X X X X X X X | her X X X X X X X X X X X X X X X X X X X

 | ner X X X X X X X
t X X X X X X X | her X X X X X X X X X X X X X X X X X X X | her X X X X X X X X X X X X X X X X X X X

 | ner X X X X X X X X X X X X X X X X X X X
 | ner X | ner X | her X X X X X X X X X X X X X X X X X X X | ner X X X X X X
st X X X X X | ner X X X X X X X
t X X X X X X X

 | er X | er X X X X X X X X X X ement X X X
 | X X | herXXXXXXXXXXXXx ementXXXXX
 | X X | ner X X X X X X
t X X X X X X
rement X X X X
 | x x | X
 | r X X X X X
X X X X
ment X X X
 | ier X X X X X
X X X X X
 | er X X X X X X
X X X X X | her X X X X X X X X X X X X X X X X X X X | ner X X X X X X
t X X X X X X | ier X X X X X X X X X X X X X X X X X X X
 | ner X X X X X X X X X X X X X X X X X X X
 | ier X X X X X X X X X X X X X X X X X X X | ner X X X X X X X
t X X X X X X X | her X X X X X X X X X X X X X X X X X X X
 | her X X X X X X X X X X X X X X X X X X X | ier X X X X X | er X X X X X
 | er X X X X X | ier X X X X X | er X X X X X |
| | | st X

 | x

 | St X
 | St X

 | st X

 | st X

 | st X X X X X X X crement X X X X X X eps X X X X X ussian X X X X
 | x

 | st X X X X X X X crement X X X X X X eps X X X X X ussian X X X X
 | x | t X X X X X X X rement X X X X X X ps X X X X X | t X X X X X X X X rement X X X X X X
 | | t X X X X X X | |

 | t X X X X X X | | t X X X X X X

 | t X X X X X X
 | t X X X X X X X rement X X X X X X | t X X X X X X X rement X X X X X X | | x x x x x x | t X X X X X X

 | ement X X X X X X
X X X X | ement X X X X X
X X X
 | ement X X X X X X X X | cement X X X X X X X X X
 | ment X X X X X
X X X | t X X X X X X X rement X X X X X
 | ement X X X X X X X X | ement X X X X X X X
 | ment X X X X X
X X X
 | X X X X X
 | X X X X X | | t X X X X X X |
 | t X X X X X X
 | | t X X X X X X | |
 | | |
 | | | |
| Corner X X X X X | | x

 | erement X X X X X
eps X X X X X
assian X X

 | ZrementXXXXEpsXXXXIssianXX
 | CrementXXXXEpsXXXXIssianXX

 | Zrement X </td <td>Crement X<!--</td--><td>crement X<!--</td--><td>ZrementXXXXepsXXXXussianXX</td><td>crement X
 X X<!--</td--><td>erement X X X X X
eps X X X X X
Issian X X</td><td>rement X X X X
ps X X X X</td><td>rement X X X X</td><td></td><td></td><td></td><td></td><td></td><td></td><td></td><td></td><td>rement X X X X</td><td>rement X X X X</td><td></td><td></td><td></td><td>ement X X X</td><td>ement X X X</td><td>ement X X X</td><td>cement X X X</td><td>ment X X X</td><td>rement X X X X</td><td>ement X X X</td><td>ement X X X</td><td>ment X X X</td><td></td><td></td><td></td><td></td><td></td><td></td><td></td><td></td><td></td><td></td><td>X X X X X</td><td></td><td></td><td></td><td></td></td></td></td>

 | Crement X </td <td>crement X<!--</td--><td>ZrementXXXXepsXXXXussianXX</td><td>crement X<!--</td--><td>erement X X X X X
eps X X X X X
Issian X X</td><td>rement X X X X
ps X X X X</td><td>rement X X X X</td><td></td><td></td><td></td><td></td><td></td><td></td><td></td><td></td><td>rement X X X X</td><td>rement X X X X</td><td></td><td></td><td></td><td>ement X X X</td><td>ement X X X</td><td>ement X X X</td><td>cement X X X</td><td>ment X X X</td><td>rement X X X X</td><td>ement X X X</td><td>ement X X X</td><td>ment X X X</td><td></td><td></td><td></td><td></td><td></td><td></td><td></td><td></td><td></td><td></td><td>X X X X X</td><td></td><td></td><td></td><td></td></td></td>

 | crement X </td <td>ZrementXXXXepsXXXXussianXX</td> <td>crement X<!--</td--><td>erement X X X X X
eps X X X X X
Issian X X</td><td>rement X X X X
ps X X X X</td><td>rement X X X X</td><td></td><td></td><td></td><td></td><td></td><td></td><td></td><td></td><td>rement X X X X</td><td>rement X X X X</td><td></td><td></td><td></td><td>ement X X X</td><td>ement X X X</td><td>ement X X X</td><td>cement X X X</td><td>ment X X X</td><td>rement X X X X</td><td>ement X X X</td><td>ement X X X</td><td>ment X X X</td><td></td><td></td><td></td><td></td><td></td><td></td><td></td><td></td><td></td><td></td><td>X X X X X</td><td></td><td></td><td></td><td></td></td>
 | ZrementXXXXepsXXXXussianXX

 | crement X </td <td>erement X X X X X
eps X X X X X
Issian X X</td> <td>rement X X X X
ps X X X X</td> <td>rement X X X X</td> <td></td> <td></td> <td></td> <td></td> <td></td> <td></td> <td></td> <td></td> <td>rement X X X X</td> <td>rement X X X X</td> <td></td> <td></td> <td></td> <td>ement X X X</td> <td>ement X X X</td> <td>ement X X X</td> <td>cement X X X</td> <td>ment X X X</td> <td>rement X X X X</td> <td>ement X X X</td> <td>ement X X X</td> <td>ment X X X</td> <td></td> <td>X X X X X</td> <td></td> <td></td> <td></td> <td></td>
 | erement X X X X X
eps X X X X X
Issian X X | rement X X X X
ps X X X X | rement X X X X |
 | | |

 | | |

 |
 | rement X X X X | rement X X X X | | |

 | ement X X X | ement X X X
 | ement X X X | cement X X X
 | ment X X X | rement X X X X
 | ement X X X | ement X X X
 | ment X X X
 |
 | | | |
 |
 | | | |
 | | X X X X X |
 | | | |
| List X X X X X | | eps X X X X

 | eps X X X X X
ussian X X

 | eps X X X X X
Issian X X
 | eps X X X X X
Issian X X

 | eps X X X X X
ussian X X

 | eps X X X X X
ussian X X

 | eps X X X X X
ussian X X
 | eps X X X X X
Issian X X

 | eps X X X X 2
ussian X X
 | eps X X X X X X | ps X X X X |
 | cement X X X X | rement X X X X | rement X X X Y | rement X X X Y

 | rement X Y Y | rement v v v | rement X X X

 | rement X X X X
 | | | cement X X X | erement X X X | rement X X X

 | |
 | |
 | |
 | |
 |
 | rement X X X
 | ement X X X | rement X X X | rement X X X | rement X X X
 | rement X X X X
 | rement X X X | rement X X X X | company V V V
 | | |
 | | | |
| Increment X X X | X X X X X X | -

 | x X

 | X X
 | X X

 | ussian X X

 | ussian X X

 | ussian X X
 | X X

 | ussian X X
 | issian X X | |
 | | | |

 | | |

 | -
 | | | | |

 | |
 | |
 | |
 | |
 |
 |
 | | | |
 |
 | 4 | | |
 | rement. IXYY | voment i tr |
 | | | |
| Steps X X X | | ıssian X X

 |

 |
 |

 |

 |

 |
 |

 |
 | | |
 | | | |

 | | |

 |
 | | | | |

 | | S X X X
 | . I A A A |
 | |
 | s I X X Y | j I Y V V
 |
 |
 | | | |
 |
 | | |
 | | ement X X X | ement X X X
 | | rement X X X | ement X X X |
| | ment X X X X |

 |

 |
 |

 |

 |

 |
 |

 |
 | | | — 1
 | | os XXX | os X X X Z |

 | | |

 | ps X X X
 | | Ka I V V V | os X X X | eps X X X | ps X X X

 | | 1
 | |
 | | · · · · · · · · · · · · · · · · · · ·
 | |
 |
 | os X X X
 | s X X X | os X X X | ps X X X | os X X X
 | ps X X X X
 | os X X X Z | | |
 | | |
 | ement X X X | | |
| | ment X X X X X
X X X X |

 |

 |
 |

 |

 |

 | al-Dirac I X X
 |

 |
 | | | ±
 | | | | x x x x

 | ps X X X X | ps X X X Z | ps X X X Z

 |
 | | | | - | •

 | |
 | |
 | |
 | |
 |
 |
 | | | |
 | - · · · · · · · · · · · · · · · · · · ·
 | | ps X X X X | ps X X X X
 | x x x | x x x | s X X X
 | ement X X X
5 X X X | x x x | s X X X |
| Dual-Dirac X X | x | al-Dirac X X

 |

 |
 |

 |

 |

 |
 |

 |
 | | | ssian X X
 | ssian X X | ssian X X | ssian X X | os XXX X
sian XX

 | ps X X X 2
ssian X X | os XXXX
ssian XX | os X X X X
ssian X X

 | ssian X X
 | ssian X X | ssian X X | ssian X X | issian X X | ssian X X

 | sian X X | sian X X
 | sian X X | ssian X X
 | ian X X | ssian X X
 | sian X X | sian X X
 | ian X X
 | ssian X X
 | sian X X | ssian X X | ssian X X | sian X X
 | ssian X X
 | sian X X | ps X X X X X S
ssian X X | os X X X X
ssian X X
 | os X X X Sisian X X | os X X X
sian X X | s X X X
sian X X
 | ement X X X
s X X
sian X X | os X X X
sian X X | s X X X
sian X X |
| Dual-Dirac X X
DjRj X X | Ment X | rj X X

 | kj x x

 | Rj X X
 | rj X X

 | Rj X X

 | rj X X

 | Rj X X
 | Rj X X

 | Rj X X
 | zj x x | l-Dirac X X
j X X | ssian X X
1-Dirac X X
j X X
 | ssian X X
L-Dirac X X
j X X | ssian X X
l-Dirac X X
j X X | ssian X X
L-Dirac X X
j X X | os X X X 2
ssian X X
-Dirac X X
j X X

 | ps X X X X S
ssian X X
1-Dirac X X
j X X | os X X X 2
ssian X X
L-Dirac X X
j X X | ps X X X 2
ssian X X
l-Dirac X X
j X X

 | ssian X X
l-Dirac X X
j X X
 | ssian X X
l-Dirac X X
j X X | ssian X X
l-Dirac X X
j X X | ssian X X
L-Dirac X X
j X X | issian X X
I-Dirac X X
Ij X X | ssian X X
1-Dirac X X
j X X

 | sian X X
-Dirac X X
X X | sian X X
-Dirac X X
X X
 | Sian X X
Dirac X X
X X | ssian X X
L-Dirac X X
j X X
 | ian X X
Dirac X X
X X | ssian X X
I-Dirac X X
j X X
 | sian X X
-Dirac X X
X X | sian X X
-Dirac X X
 X X
 | ian X X
Dirac X X
X X
 | ssian X X
Dirac X X
j X X
 | sian X X
-Dirac X X
X X | ssian X X
L-Dirac X X
j X X | ssian X X
l-Dirac X X
j X X | -Dirac X X
X X
 | ssian X X
1-Dirac X X
j X X
 | ssian X X
-Dirac X X
X X | ps X X X X >>
ssian X X
1-Dirac X X
j X X | os X X X 2
ssian X X
L-Dirac X X
j X X
 | os X X X X
ssian X X
L-Dirac X X
j X X | os X X X
sian X X
-Dirac X X
X X | s X X X
sian X
X
-Dirac X X
X X | ement X X X
s X X
sian X X
-Dirac X X
X X | os X X X
sian X X
-Dirac X X
X X | s X X X
sian X X
-Dirac X X
X X |
| Steps X X X | |

 |

 | al-Dirac V V
 |

 | al-Dirac I X X

 |

 | al-Dirac I X X
 |

 |
 | | ssian I X X |
 | | | |

 | | |

 |
 | | | | |

 | | S X X I
 | . Ι Α Α Α |
 | |
 | 5 I X X Y | , IVV V
 | · · · · ·
 |
 | | | |
 |
 | | | |
 | rement IXY Y | noment i i i i i i i i i i i i i i i i i i i |
 | | | |
| | ment X X X X X
X X X X X |

 |

 |
 |

 |

 |

 |
 |

 |
 | | | ±
 | | | | x x x x

 | ps X X X X | ps X X X Z | ps X X X Z

 |
 | | | | - | •

 | |
 | |
 | |
 | |
 |
 |
 | | | |
 | - · · · · · · · · · · · · · · · · · · ·
 | | ps X X X X | ps X X X X
 | x x x | x x x | s X X X
 | ement X X X
5 X X X | x x x | s X X X |
| | ment X X X X X
X X X X |

 |

 |
 |

 |

 |

 | al-Dirac I X X
 |

 |
 | | | ±
 | | | | x x x x

 | ps X X X X | ps X X X Z | ps X X X Z

 |
 | | | | - | •

 | |
 | |
 | |
 | |
 |
 |
 | | | |
 | - · · · · · · · · · · · · · · · · · · ·
 | | ps X X X X | ps X X X X
 | x x x | x x x | s X X X
 | ement X X X
5 X X X | x x x | s X X X |
| | ment X X X X X
X X X X |

 |

 |
 |

 |

 |

 | al-Dirac I X X
 |

 |
 | | | ±
 | | | | x x x x

 | ps X X X X | ps X X X Z | ps X X X Z

 |
 | | | | - | •

 | |
 | |
 | |
 | |
 |
 |
 | | | |
 | - · · · · · · · · · · · · · · · · · · ·
 | | ps X X X X | ps X X X X
 | x x x | x x x | s X X X
 | ement X X X
5 X X X | x x x | s X X X |
| | x |

 |

 |
 |

 |

 |

 |
 |

 |
 | | | ssian X X
 | ssian X X | ssian X X | ssian X X | os XXX X
sian XX

 | ps X X X 2
ssian X X | os XXXX
ssian XX | os X X X X
ssian X X

 | ssian X X
 | ssian X X | ssian X X | ssian X X | issian X X | ssian X X

 | sian X X | sian X X
 | sian X X | ssian X X
 | ian X X | ssian X X
 | sian X X | sian X X
 | ian X X
 | ssian X X
 | sian X X | ssian X X | ssian X X | sian X X
 | ssian X X
 | sian X X | ps X X X X X S
ssian X X | os X X X X
ssian X X
 | os X X X Sisian X X | os X X X
sian X X | s X X X
sian X X
 | ement X X X
s X X
sian X X | os X X X
sian X X | s X X X
sian X X |
| ual-Dirac X X | x |

 |

 |
 |

 |

 |

 |
 |

 |
 | | l-Dirac X X | ssian X X
1-Dirac X X
 | ssian X X
L-Dirac X X | ssian X X
1-Dirac X X | ssian X X
L-Dirac X X | os X X X 2
ssian X X
-Dirac X X

 | ps X X X 2
ssian X X
1-Dirac X X | os X X X 2
ssian X X
1-Dirac X X | ps X X X 2
ssian X X
1-Dirac X X

 | ssian X X
1-Dirac X X
 | ssian X X
1-Dirac X X | ssian X X
1-Dirac X X | ssian X X
L-Dirac X X | issian X X
1-Dirac X X | ssian X X
1-Dirac X X

 | sian X X
-Dirac X X | sian X X
-Dirac X X
 | Jian X X
Dirac X X | ssian X X
L-Dirac X X
 | ian X X
Dirac X X | ssian X X
I-Dirac X X
 | sian X X
-Dirac X X | sian X X
-Dirac X X
 | ian X X
Dirac X X
 | sian X X
Dirac X X
 | sian X X
-Dirac X X | ssian X X
L-Dirac X X | ssian X X
1-Dirac X X | sian X X
-Dirac X X
 | ssian X X
1-Dirac X X
 | sian X X
-Dirac X X | ps X X X X S
ssian X X
1-Dirac X X | os X X X 2
ssian X X
1-Dirac X X
 | os X X X S
ssian X X
I-Dirac X X | os X X X
sian X X
-Dirac X X | s X X X
sian X
X
-Dirac X X | ement X X X
S X X X
sian X X
-Dirac X X | os X X X
sian X X
-Dirac X X | s X X X
sian X X
-Dirac X X |
| Mual-Dirac X X | Ment X | rj X X

 | kj x x

 | Rj X X
 | rj X X

 | Rj X X

 | rj X X

 | Rj X X
 | Rj X X

 | Rj X X
 | zj x x | l-Dirac X X
j X X | ssian X X
1-Dirac X X
j X X
 | ssian X X
L-Dirac X X
j X X | ssian X X
l-Dirac X X
j X X | ssian X X
L-Dirac X X
j X X | os X X X 2
ssian X X
-Dirac X X
j X X

 | ps X X X X S
ssian X X
1-Dirac X X
j X X | os X X X 2
ssian X X
L-Dirac X X
j X X | ps X X X 2
ssian X X
l-Dirac X X
j X X

 | ssian X X
l-Dirac X X
j X X
 | ssian X X
l-Dirac X X
j X X | ssian X X
l-Dirac X X
j X X | ssian X X
L-Dirac X X
j X X | issian X X
I-Dirac X X
Ij X X | ssian X X
1-Dirac X X
j X X

 | sian X X
-Dirac X X
X X | sian X X
-Dirac X X
X X
 | Sian X X
Dirac X X
X X | ssian X X
L-Dirac X X
j X X
 | ian X X
Dirac X X
X X | ssian X X
I-Dirac X X
j X X
 | sian X X
-Dirac X X
X X | sian X X
-Dirac X X
 X X
 | ian X X
Dirac X X
X X
 | sian X X
Dirac X X
j X X
 | sian X X
-Dirac X X
X X | ssian X X
L-Dirac X X
j X X | ssian X X
l-Dirac X X
j X X | -Dirac X X
X X
 | ssian X X
1-Dirac X X
j X X
 | ssian X X
-Dirac X X
X X | ps X X X X >>
ssian X X
1-Dirac X X
j X X | os X X X 2
ssian X X
L-Dirac X X
j X X
 | os X X X X
ssian X X
L-Dirac X X
j X X | os X X X
sian X X
-Dirac X X
X X | s X X X
sian X
X
-Dirac X X
X X | ement X X X
s X X
sian X X
-Dirac X X
X X | os X X X
sian X X
-Dirac X X
X X | s X X X
sian X X
-Dirac X X
X X |
| | | x

 | erement X X X X X
eps X X X X X
assian X X

 | ZrementXXXXEpsXXXXIssianXX
 | CrementXXXXEpsXXXXIssianXX

 | Zrement X </td <td>Crement X<!--</td--><td>crement X<!--</td--><td>ZrementXXXXepsXXXXussianXX</td><td>crement X
 X X<!--</td--><td>erement X X X X X
eps X X X X X
Issian X X</td><td>rement X X X X
ps X X X X</td><td>rement X X X X</td><td></td><td></td><td></td><td></td><td></td><td></td><td></td><td></td><td>rement X X X X</td><td>rement X X X X</td><td></td><td></td><td></td><td>ement X X X</td><td>ement X X X</td><td>ement X X X</td><td>cement X X X</td><td>ment X X X</td><td>rement X X X X</td><td>ement X X X</td><td>ement X X X</td><td>ment X X X</td><td></td><td></td><td></td><td></td><td></td><td></td><td></td><td></td><td></td><td></td><td></td><td></td><td></td><td></td><td></td></td></td></td>

 | Crement X </td <td>crement X<!--</td--><td>ZrementXXXXepsXXXXussianXX</td><td>crement X<!--</td--><td>erement X X X X X
eps X X X X X
Issian X X</td><td>rement X X X X
ps X X X X</td><td>rement X X X X</td><td></td><td></td><td></td><td></td><td></td><td></td><td></td><td></td><td>rement X X X X</td><td>rement X X X X</td><td></td><td></td><td></td><td>ement X X X</td><td>ement X X X</td><td>ement X X X</td><td>cement X X X</td><td>ment X X X</td><td>rement X X X X</td><td>ement X X X</td><td>ement X X X</td><td>ment X X X</td><td></td><td></td><td></td><td></td><td></td><td></td><td></td><td></td><td></td><td></td><td></td><td></td><td></td><td></td><td></td></td></td>

 | crement X </td <td>ZrementXXXXepsXXXXussianXX</td> <td>crement X<!--</td--><td>erement X X X X X
eps X X X X X
Issian X X</td><td>rement X X X X
ps X X X X</td><td>rement X X X X</td><td></td><td></td><td></td><td></td><td></td><td></td><td></td><td></td><td>rement X X X X</td><td>rement X X X X</td><td></td><td></td><td></td><td>ement X X X</td><td>ement X X X</td><td>ement X X X</td><td>cement X X X</td><td>ment X X X</td><td>rement X X X X</td><td>ement X X X</td><td>ement X X X</td><td>ment X X X</td><td></td><td></td><td></td><td></td><td></td><td></td><td></td><td></td><td></td><td></td><td></td><td></td><td></td><td></td><td></td></td>
 | ZrementXXXXepsXXXXussianXX

 | crement X </td <td>erement X X X X X
eps X X X X X
Issian X X</td> <td>rement X X X X
ps X X X X</td> <td>rement X X X X</td> <td></td> <td></td> <td></td> <td></td> <td></td> <td></td> <td></td> <td></td> <td>rement X X X X</td> <td>rement X X X X</td> <td></td> <td></td> <td></td> <td>ement X X X</td> <td>ement X X X</td> <td>ement X X X</td> <td>cement X X X</td> <td>ment X X X</td> <td>rement X X X X</td> <td>ement X X X</td> <td>ement X X X</td> <td>ment X X X</td> <td></td>
 | erement X X X X X
eps X X X X X
Issian X X | rement X X X X
ps X X X X | rement X X X X |
 | | |

 | | |

 |
 | rement X X X X | rement X X X X | | |

 | ement X X X | ement X X X
 | ement X X X | cement X X X
 | ment X X X | rement X X X X
 | ement X X X | ement X X X
 | ment X X X
 |
 | | | |
 |
 | | | |
 | | |
 | | | |
| orner X X X X X | | st X

 | x

 | St X
 | St X

 | st X

 | st X X X X X X X crement X X X X X eps X X X X ussian X X X

 | st X X X X X X X crement X X X X X eps X X X X ussian X X X
 | x

 | st X X X X X X crement X X X X X eps X X X X ussian X X X
 | x | t X | t X X X X X X X X X rement X X X X X X
 | | t X X X X X X | |

 | t X X X X X X | |

 | t X X X X X X
 | t X X X X X X X rement X X X X X X | t X X X X X X X rement X X X X X X | | X X X X X X | t X X X X X X

 | ement X X X X X X X | ement X X X X X
X X X
 | ement X X X X X X X | cement X X X X X X X X X X X X X X X X X X X
 | ment X X X X X
X X X | t X X X X X X X X rement X X X X X
 | ement X X X X X X X X | ement X X X X X X
 | ment X X X X X
X X X
 | X X X X X
 | X X X X X | | t X X X X X X |
 | t X X X X X X
 | | t X X X X X X | |
 | | |
 | | | |
| | | st X

 | x

 | St X
 | St X

 | st X

 | st X

 | st X X X X X X X crement X X X X X X eps X X X X X ussian X X X X
 | x

 | st X X X X X X X crement X X X X X X eps X X X X X ussian X X X X
 | x | t X <td>t X X X X X X X X rement X X X X X X</td> <td></td> <td>t X X X X X X</td> <td></td> <td></td> <td>t X X X X X X</td> <td></td> <td>t X X X X X X</td> <td>t X X X X X X</td> <td>t X X X X X X X rement X X X X X X</td> <td>t X X X X X X X rement X X X X X X</td> <td></td> <td>x x x x x x</td> <td>t X X X X X X</td> <td>ement X X X X X X
X X X X</td> <td>ement X X X X X
X X X</td> <td>ement X X X X X X X X</td> <td>cement X X X X X X X X X X X X X X X X X X X</td> <td>ment X X X X X
X X X</td> <td>t X X X X X X X rement X X X X X</td> <td>ement X X X X X X X X</td> <td>ement X X X X X X X</td> <td>ment X X X X X
X X X</td> <td>X X X X X</td> <td>X X X X X</td> <td></td> <td>t X X X X X X</td> <td></td> <td>t X X X X X X</td> <td></td> <td>t X X X X X X</td> <td></td> <td></td> <td></td> <td></td> <td></td> <td></td> <td></td> | t X X X X X X X X rement X X X X X X
 | | t X X X X X X | |

 | t X X X X X X | | t X X X X X X

 | t X X X X X X
 | t X X X X X X X rement X X X X X X | t X X X X X X X rement X X X X X X | | x x x x x x | t X X X X X X

 | ement X X X X X X
X X X X | ement X X X X X
X X X
 | ement X X X X X X X X | cement X X X X X X X X X X X X X X X X X X X
 | ment X X X X X
X X X | t X X X X X X X rement X X X X X
 | ement X X X X X X X X | ement X X X X X X X
 | ment X X X X X
X X X
 | X X X X X
 | X X X X X | | t X X X X X X |
 | t X X X X X X
 | | t X X X X X X | |
 | | |
 | | | |
| | | st X

 | x

 | St X
 | St X

 | st X

 | st X

 | st X X X X X X X crement X X X X X X eps X X X X X ussian X X X X
 | x

 | st X X X X X X X crement X X X X X X eps X X X X X ussian X X X X
 | x | t X <td>t X X X X X X X X rement X X X X X X</td> <td></td> <td>t X X X X X X</td> <td></td> <td></td> <td>t X X X X X X</td> <td></td> <td>t X X X X X X</td> <td>t X X X X X X</td> <td>t X X X X X X X rement X X X X X X</td> <td>t X X X X X X X rement X X X X X X</td> <td></td> <td>x x x x x x</td> <td>t X X X X X X</td> <td>ement X X X X X X
X X X X</td> <td>ement X X X X X
X X X</td> <td>ement X X X X X X X X</td> <td>cement X X X X X X X X X X X X X X X X X X X</td> <td>ment X X X X X
X X X</td> <td>t X X X X X X X rement X X X X X</td> <td>ement X X X X X X X X</td> <td>ement X X X X X X X</td> <td>ment X X X X X
X X X</td> <td>X X X X X</td> <td>X X X X X</td> <td></td> <td>t X X X X X X</td> <td></td> <td>t X X X X X X</td> <td></td> <td>t X X X X X X</td> <td></td> <td></td> <td></td> <td></td> <td></td> <td></td> <td></td> | t X X X X X X X X rement X X X X X X
 | | t X X X X X X | |

 | t X X X X X X | | t X X X X X X

 | t X X X X X X
 | t X X X X X X X rement X X X X X X | t X X X X X X X rement X X X X X X | | x x x x x x | t X X X X X X

 | ement X X X X X X
X X X X | ement X X X X X
X X X
 | ement X X X X X X X X | cement X X X X X X X X X X X X X X X X X X X
 | ment X X X X X
X X X | t X X X X X X X rement X X X X X
 | ement X X X X X X X X | ement X X X X X X X
 | ment X X X X X
X X X
 | X X X X X
 | X X X X X | | t X X X X X X |
 | t X X X X X X
 | | t X X X X X X | |
 | | |
 | | | |
| | | st X

 | x

 | St X
 | St X

 | st X

 | st X

 | st X X X X X X X crement X X X X X X eps X X X X X ussian X X X X
 | x

 | st X X X X X X X crement X X X X X X eps X X X X X ussian X X X X
 | x | t X <td>t X X X X X X X X rement X X X X X X</td> <td></td> <td>t X X X X X X</td> <td></td> <td></td> <td>t X X X X X X</td> <td></td> <td>t X X X X X X</td> <td>t X X X X X X</td> <td>t X X X X X X X rement X X X X X X</td> <td>t X X X X X X X rement X X X X X X</td> <td></td> <td>x x x x x x</td> <td>t X X X X X X</td> <td>ement X X X X X X
X X X X</td> <td>ement X X X X X
X X X</td> <td>ement X X X X X X X X</td> <td>cement X X X X X X X X X X X X X X X X X X X</td> <td>ment X X X X X
X X X</td> <td>t X X X X X X X rement X X X X X</td> <td>ement X X X X X X X X</td> <td>ement X X X X X X X</td> <td>ment X X X X X
X X X</td> <td>X X X X X</td> <td>X X X X X</td> <td></td> <td>t X X X X X X</td> <td></td> <td>t X X X X X X</td> <td></td> <td>t X X X X X X</td> <td></td> <td></td> <td></td> <td></td> <td></td> <td></td> <td></td> | t X X X X X X X X rement X X X X X X
 | | t X X X X X X | |

 | t X X X X X X | | t X X X X X X

 | t X X X X X X
 | t X X X X X X X rement X X X X X X | t X X X X X X X rement X X X X X X | | x x x x x x | t X X X X X X

 | ement X X X X X X
X X X X | ement X X X X X
X X X
 | ement X X X X X X X X | cement X X X X X X X X X X X X X X X X X X X
 | ment X X X X X
X X X | t X X X X X X X rement X X X X X
 | ement X X X X X X X X | ement X X X X X X X
 | ment X X X X X
X X X
 | X X X X X
 | X X X X X | | t X X X X X X |
 | t X X X X X X
 | | t X X X X X X | |
 | | |
 | | | |
| | ~ V V V V V V | st X

 | x

 | St X
 | St X

 | st X

 | st X

 | st X X X X X X X crement X X X X X X eps X X X X X ussian X X X X
 | x

 | st X X X X X X X crement X X X X X X eps X X X X X ussian X X X X
 | x | t X <td>t X X X X X X X X rement X X X X X X</td> <td></td> <td>t X X X X X X</td> <td></td> <td></td> <td>t X X X X X X</td> <td></td> <td>t X X X X X X</td> <td>t X X X X X X</td> <td>t X X X X X X X rement X X X X X X</td> <td>t X X X X X X X rement X X X X X X</td> <td></td> <td>x x x x x x</td> <td>t X X X X X X</td> <td>ement X X X X X X
X X X X</td> <td>ement X X X X X
X X X</td> <td>ement X X X X X X X X</td> <td>cement X X X X X X X X X X X X X X X X X X X</td> <td>ment X X X X X
X X X</td> <td>t X X X X X X X rement X X X X X</td> <td>ement X X X X X X X X</td> <td>ement X X X X X X X</td> <td>ment X X X X X
X X X</td> <td>X X X X X</td> <td>X X X X X</td> <td></td> <td>t X X X X X X</td> <td></td> <td>t X X X X X X</td> <td></td> <td>t X X X X X X</td> <td></td> <td></td> <td></td> <td></td> <td></td> <td></td> <td></td> | t X X X X X X X X rement X X X X X X
 | | t X X X X X X | |

 | t X X X X X X | | t X X X X X X

 | t X X X X X X
 | t X X X X X X X rement X X X X X X | t X X X X X X X rement X X X X X X | | x x x x x x | t X X X X X X

 | ement X X X X X X
X X X X | ement X X X X X
X X X
 | ement X X X X X X X X | cement X X X X X X X X X X X X X X X X X X X
 | ment X X X X X
X X X | t X X X X X X X rement X X X X X
 | ement X X X X X X X X | ement X X X X X X X
 | ment X X X X X
X X X
 | X X X X X
 | X X X X X | | t X X X X X X |
 | t X X X X X X
 | | t X X X X X X | |
 | | |
 | | | |
| | | X X <td>rner X X X X X X X X X X X X X X X X X X X</td> <td>X X<td>X X<td>rner X X X X X X X X X X X X X X X X X X X</td><td>X X<td>X X<td>X X<td>x x<td>x x</td><td>ner X
 X X X X X X X X X X X X X X X X</td><td>ner X</td><td>her X X X X X X X X X X X X X X X X X X X</td><td>ner X X X X X X X
t X X X X X X X</td><td>her X X X X X X X X X X X X X X X X X X X</td><td>her X X X X X X X X X X X X X X X X X X X</td><td>ner X X X X X X X
t X X X X X X X</td><td>her XXXXXXXXXXXXXXXXXXXXXXXXXXXXXXXXXXXX</td><td>her X X X X X X X X X X X X X X X X X X X</td><td>ner X X X X X X X X X X X X X X X X X X X</td><td>ner X</td><td>ner X</td><td>her X X X X X X X X X X X X X X X X X X X</td><td>ner X X X X X X
st X X X X X</td><td>ner X X X X X X X
t X X X X X X X</td><td>er X</td><td>er X</td><td>X X</td><td>herXXXXXXXXXXXXx ementXXXXX</td><td>X X</td><td>ner X X X X X X
t X X X X X X
rement X X X X</td><td>x x</td><td>X X
 X X</td><td>r X X X X X X
X X X X X
ment X X X</td><td>ier X X X X X
X X X X X</td><td>er X X X X X X
X X X X X</td><td>her X X X X X X X X X X X X X X X X X X X</td><td>ner X X X X X X
t X X X X X X</td><td>ier X X X X X X X X X X X X X X X X X X X</td><td>ner X X X X X X X
t X X X X X X X X</td><td>ier X X X X X X X X X X X X X X X X X X X</td><td>ner X X X X X X X
t X X X X X X X</td><td>ner XXXXXXXXXXXXXXXXXXXXXXXXXXXXXXXXXXXX</td><td>her X X X X X X X X X X X X X X X X X X X</td><td>ier X X X X X</td><td>er X X X X X</td><td>er X X X X X</td><td>ier X X X X X</td><td>er X X X X X</td></td></td></td></td></td></td>
 | rner X X X X X X X X X X X X X X X X X X X

 | X X <td>X X<td>rner X X X X X X X X X X X X X X X X X X X</td><td>X X<td>X X<td>X X<td>x x<td>x x</td><td>ner X</td><td>ner X</td><td>her X X X X X X X X X X X X X X X X X X X</td><td>ner X X X X X X X
t X X X X X X X</td><td>her X X X X X X X X X X X X X X X X X X X</td><td>her X X X X X X X X X X X X X X X X X X X</td><td>ner X X X X X X X
t X X X X X X X</td><td>her XXXXXXXXXXXXXXXXXXXXXXXXXXXXXXXXXXXX</td><td>her X X X X X X X X X X X X X X X X X X X</td><td>ner X X X X X X X X X X X X X X X X X X X</td><td>ner X
 X X</td><td>ner X</td><td>her X X X X X X X X X X X X X X X X X X X</td><td>ner X X X X X X
st X X X X X</td><td>ner X X X X X X X
t X X X X X X X</td><td>er X</td><td>er X</td><td>X X</td><td>herXXXXXXXXXXXXx ementXXXXX</td><td>X X</td><td>ner X X X X X X
t X X X X X X
rement X X X X</td><td>x x</td><td>X X</td><td>r X X X X X X
X X X X X
ment X X X</td><td>ier X X X X X
X X X X X</td><td>er X X X X X X
X X X X X</td><td>her X X X X X X X X X X X X X X X X X X X</td><td>ner X X X X X X
t X X X X X X</td><td>ier X X X X X X X X X X X X X X X X X X X</td><td>ner X X X X X X X
t X X X X X X X X</td><td>ier X X X X X X X X X X X X X X X X X X X</td><td>ner X X X X X X X
t X X X X X X X</td><td>ner XXXXXXXXXXXXXXXXXXXXXXXXXXXXXXXXXXXX</td><td>her X X X X X X X X X X X X X X X X X X X</td><td>ier X X X X X</td><td>er X X X X X</td><td>er X X X X X</td><td>ier X X X X X</td><td>er X X X X X</td></td></td></td></td></td> | X X <td>rner X X X X X X X X X X X X X X X X X X X</td> <td>X X
 X X<td>X X<td>X X<td>x x<td>x x</td><td>ner X</td><td>ner X</td><td>her X X X X X X X X X X X X X X X X X X X</td><td>ner X X X X X X X
t X X X X X X X</td><td>her X X X X X X X X X X X X X X X X X X X</td><td>her X X X X X X X X X X X X X X X X X X X</td><td>ner X X X X X X X
t X X X X X X X</td><td>her XXXXXXXXXXXXXXXXXXXXXXXXXXXXXXXXXXXX</td><td>her X X X X X X X X X X X X X X X X X X X</td><td>ner X X X X X X X X X X X X X X X X X X X</td><td>ner X</td><td>ner X</td><td>her X X X X X X X X X X X X X X X X X X X</td><td>ner X X X X X X
st X X X X X</td><td>ner X X X X X X X
t X X X X X X X</td><td>er X</td><td>er X X X X X X X X
X X</td><td>X X</td><td>herXXXXXXXXXXXXx ementXXXXX</td><td>X X</td><td>ner X X X X X X
t X X X X X X
rement X X X X</td><td>x x</td><td>X X</td><td>r X X X X X X
X X X X X
ment X X X</td><td>ier X X X X X
X X X X X</td><td>er X X X X X X
X X X X X</td><td>her X X X X X X X X X X X X X X X X X X X</td><td>ner X X X X X X
t X X X X X X</td><td>ier X X X X X X X X X X X X X X X X X X X</td><td>ner X X X X X X X
t X X X X X X X X</td><td>ier X X X X X X X X X X X X X X X X X X X</td><td>ner X X X X X X X
t X X X X X X X</td><td>ner XXXXXXXXXXXXXXXXXXXXXXXXXXXXXXXXXXXX</td><td>her X X X X X X X X X X X X X X X X X X X</td><td>ier X X X X X</td><td>er X X X X X</td><td>er X X X X X</td><td>ier X X X X X</td><td>er X X X X X</td></td></td></td></td> | rner X X X X X X X X X X X X X X X X X X X

 | X X <td>X X<td>X X<td>x x<td>x x</td><td>ner X
 X X</td><td>ner X</td><td>her X X X X X X X X X X X X X X X X X X X</td><td>ner X X X X X X X
t X X X X X X X</td><td>her X X X X X X X X X X X X X X X X X X X</td><td>her X X X X X X X X X X X X X X X X X X X</td><td>ner X X X X X X X
t X X X X X X X</td><td>her XXXXXXXXXXXXXXXXXXXXXXXXXXXXXXXXXXXX</td><td>her X X X X X X X X X X X X X X X X X X X</td><td>ner X X X X X X X X X X X X X X X X X X X</td><td>ner X</td><td>ner X</td><td>her X X X X X X X X X X X X X X X X X X X</td><td>ner X X X X X X
st X X X X X</td><td>ner X X X X X X X
t X X X X X X X</td><td>er X</td><td>er X</td><td>X X</td><td>herXXXXXXXXXXXXx ementXXXXX</td><td>X X</td><td>ner X X X X X X
t X X X X X X
rement X X X X</td><td>x x</td><td>X X
 X X</td><td>r X X X X X X
X X X X X
ment X X X</td><td>ier X X X X X
X X X X X</td><td>er X X X X X X
X X X X X</td><td>her X X X X X X X X X X X X X X X X X X X</td><td>ner X X X X X X
t X X X X X X</td><td>ier X X X X X X X X X X X X X X X X X X X</td><td>ner X X X X X X X
t X X X X X X X X</td><td>ier X X X X X X X X X X X X X X X X X X X</td><td>ner X X X X X X X
t X X X X X X X</td><td>ner XXXXXXXXXXXXXXXXXXXXXXXXXXXXXXXXXXXX</td><td>her X X X X X X X X X X X X X X X X X X X</td><td>ier X X X X X</td><td>er X X X X X</td><td>er X X X X X</td><td>ier X X X X X</td><td>er X X X X X</td></td></td></td> | X X <td>X X<td>x x<td>x x</td><td>ner X</td><td>ner X</td><td>her X X X X X X X X X X X X X X X X X X X</td><td>ner X X X X X X X
t X X X X X X X</td><td>her X X X X X X X X X X X X X X X X X X X</td><td>her X X X X X X X X X X X X X X X X X X X</td><td>ner X X X X X X X
t X X X X X X X</td><td>her XXXXXXXXXXXXXXXXXXXXXXXXXXXXXXXXXXXX</td><td>her X X X X X X X X X X X X X X X X X X X</td><td>ner X X X X X X X X X X X X X X X X X X X</td><td>ner X</td><td>ner X</td><td>her X X X X X X X X X X X X X X X X X X X</td><td>ner X X X X X X
st X X X X X</td><td>ner X X X X X X X
t X X X X X X X</td><td>er X
 X X</td><td>er X</td><td>X X</td><td>herXXXXXXXXXXXXx ementXXXXX</td><td>X X</td><td>ner X X X X X X
t X X X X X X
rement X X X X</td><td>x x</td><td>X X</td><td>r X X X X X X
X X X X X
ment X X X</td><td>ier X X X X X
X X X X X</td><td>er X X X X X X
X X X X X</td><td>her X X X X X X X X X X X X X X X X X X X</td><td>ner X X X X X X
t X X X X X X</td><td>ier X X X X X X X X X X X X X X X X X X X</td><td>ner X X X X X X X
t X X X X X X X X</td><td>ier X X X X X X X X X X X X X X X X X X X</td><td>ner X X X X X X X
t X X X X X X X</td><td>ner XXXXXXXXXXXXXXXXXXXXXXXXXXXXXXXXXXXX</td><td>her X X X X X X X X X X X X X X X X X X X</td><td>ier X X X X X</td><td>er X X X X X</td><td>er X X X X X</td><td>ier X X X X X</td><td>er X X X X X</td></td></td> | X X <td>x x<td>x x</td><td>ner X
X X</td><td>ner X</td><td>her X X X X X X X X X X X X X X X X X X X</td><td>ner X X X X X X X
t X X X X X X X</td><td>her X X X X X X X X X X X X X X X X X X X</td><td>her X X X X X X X X X X X X X X X X X X X</td><td>ner X X X X X X X
t X X X X X X X</td><td>her XXXXXXXXXXXXXXXXXXXXXXXXXXXXXXXXXXXX</td><td>her X X X X X X X X X X X X X X X X X X X</td><td>ner X X X X X X X X X X X X X X X X X X X</td><td>ner X</td><td>ner X</td><td>her X X X X X X X X X X X X X X X X X X X</td><td>ner X X X X X X
st X X X X X</td><td>ner X X X X X X X
t X X X X X X X</td><td>er X</td><td>er X</td><td>X X</td><td>herXXXXXXXXXXXXx ementXXXXX</td><td>X X</td><td>ner X X X X X X
t X X X X X X
rement X X X X</td><td>x x
 x x</td><td>X X</td><td>r X X X X X X
X X X X X
ment X X X</td><td>ier X X X X X
X X X X X</td><td>er X X X X X X
X X X X X</td><td>her X X X X X X X X X X X X X X X X X X X</td><td>ner X X X X X X
t X X X X X X</td><td>ier X X X X X X X X X X X X X X X X X X X</td><td>ner X X X X X X X
t X X X X X X X X</td><td>ier X X X X X X X X X X X X X X X X X X X</td><td>ner X X X X X X X
t X X X X X X X</td><td>ner XXXXXXXXXXXXXXXXXXXXXXXXXXXXXXXXXXXX</td><td>her X X X X X X X X X X X X X X X X X X X</td><td>ier X X X X X</td><td>er X X X X X</td><td>er X X X X X</td><td>ier X X X X X</td><td>er X X X X X</td></td> | x x <td>x x</td> <td>ner X</td> <td>ner X</td> <td>her X X X X X X X X X X X X X X X X X X X</td> <td>ner X X X X X X X
t X X X X X X X</td> <td>her X X X X X X X X X X X X X X X X X X X</td> <td>her X X X X X X X X X X X X X X X X X X X</td> <td>ner X X X X X X X
t X X X X X X X</td> <td>her XXXXXXXXXXXXXXXXXXXXXXXXXXXXXXXXXXXX</td> <td>her X X X X X X X X X X X X X X X X X X X</td> <td>ner X X X X X X X X X X X X X X X X X X X</td> <td>ner X</td> <td>ner X</td> <td>her X X X X X X X X X X X X X X X X X X X</td> <td>ner X X X X X X
st X X X X X</td> <td>ner X X X X X X X
t X X X X X X X</td> <td>er X</td> <td>er X
 X X</td> <td>X X</td> <td>herXXXXXXXXXXXXx ementXXXXX</td> <td>X X</td> <td>ner X X X X X X
t X X X X X X
rement X X X X</td> <td>x x</td> <td>X X</td> <td>r X X X X X X
X X X X X
ment X X X</td> <td>ier X X X X X
X X X X X</td> <td>er X X X X X X
X X X X X</td> <td>her X X X X X X X X X X X X X X X X X X X</td> <td>ner X X X X X X
t X X X X X X</td> <td>ier X X X X X X X X X X X X X X X X X X X</td> <td>ner X X X X X X X
t X X X X X X X X</td> <td>ier X X X X X X X X X X X X X X X X X X X</td> <td>ner X X X X X X X
t X X X X X X X</td> <td>ner XXXXXXXXXXXXXXXXXXXXXXXXXXXXXXXXXXXX</td> <td>her X X X X X X X X X X X X X X X X X X X</td> <td>ier X X X X X</td> <td>er X X X X X</td> <td>er X X X X X</td> <td>ier X X X X X</td> <td>er X X X X X</td> | x | ner X | ner X
 X X X X X | her X X X X X X X X X X X X X X X X X X X | ner X X X X X X X
t X X X X X X X | her X X X X X X X X X X X X X X X X X X X | her X X X X X X X X X X X X X X X X X X X

 | ner X X X X X X X
t X X X X X X X | her XXXXXXXXXXXXXXXXXXXXXXXXXXXXXXXXXXXX | her X X X X X X X X X X X X X X X X X X X

 | ner X X X X X X X X X X X X X X X X X X X
 | ner X | ner X | her X X X X X X X X X X X X X X X X X X X | ner X X X X X X
st X X X X X | ner X X X X X X X
t X X X X X X X

 | er X | er X
 | X X | herXXXXXXXXXXXXx ementXXXXX
 | X X | ner X X X X X X
t X X X X X X
rement X X X X
 | x x | X
 | r X X X X X X
X X X X X
ment X X X
 | ier X X X X X
X X X X X
 | er X X X X X X
X X X X X | her X X X X X X X X X X X X X X X X X X X | ner X X X X X X
t X X X X X X | ier X X X X X X X X X X X X X X X X X X X
 | ner X X X X X X X
t X X X X X X X X
 | ier X X X X X X X X X X X X X X X X X X X | ner X X X X X X X
t X X X X X X X | ner XXXXXXXXXXXXXXXXXXXXXXXXXXXXXXXXXXXX
 | her X X X X X X X X X X X X X X X X X X X | ier X X X X X | er X X X X X
 | er X X X X X | ier X X X X X | er X X X X X |
| | | X X <td>X X<td>X X<td>X X<td>rner X X X X X X X X X X X X X X X X X X X</td><td>X X<td>X X<td>X X<td>x x<td>x x</td><td>ner X X X X X X X X X X X X X X
 X X</td><td>ner X</td><td>her X X X X X X X X X X X X X X X X X X X</td><td>ner X X X X X X X
t X X X X X X X</td><td>her X X X X X X X X X X X X X X X X X X X</td><td>her X X X X X X X X X X X X X X X X X X X</td><td>ner X X X X X X X
t X X X X X X X</td><td>her XXXXXXXXXXXXXXXXXXXXXXXXXXXXXXXXXXXX</td><td>her X X X X X X X X X X X X X X X X X X X</td><td>ner X X X X X X X X X X X X X X X X X X X</td><td>ner X</td><td>ner X</td><td>her X X X X X X X X X X X X X X X X X X X</td><td>ner X X X X X X
st X X X X X</td><td>ner X X X X X X X
t X X X X X X X</td><td>er X</td><td>er X</td><td>X X</td><td>herXXXXXXXXXXXXx ementXXXXX</td><td>X X</td><td>ner X X X X X X
t X X X X X X
rement X X X X</td><td>x x
x x x x x x x x x x x x</td><td>X X</td><td>r X X X X X X
X X X X X
ment X X X</td><td>ier X X X X X
X X X X X</td><td>er X X X X X X
X X X X X</td><td>her X X X X X X X X X X X X X X X X X X X</td><td>ner X X X X X X
t X X X X X X</td><td>ier X X X X X X X X X X X X X X X X X X X</td><td>ner X X X X X X X
t X X X X X X X X</td><td>ier X X X X X X X X X X X X X X X X X X X</td><td>ner X X X X X X X
t X X X X X X X</td><td>ner XXXXXXXXXXXXXXXXXXXXXXXXXXXXXXXXXXXX</td><td>her X X X X X X X X X X X X X X X X X X X</td><td>ier X X X X X</td><td>er X X X X X</td><td>er X X X X X</td><td>ier X X X X X</td><td>er X X X X X</td></td></td></td></td></td></td></td>
 | X X <td>X X<td>X X<td>rner X X X X X X X X X X X X X X X X X X X</td><td>X X<td>X X<td>X X<td>x x<td>x x</td><td>ner X</td><td>ner X X X X X X X
 X X</td><td>her X X X X X X X X X X X X X X X X X X X</td><td>ner X X X X X X X
t X X X X X X X</td><td>her X X X X X X X X X X X X X X X X X X X</td><td>her X X X X X X X X X X X X X X X X X X X</td><td>ner X X X X X X X
t X X X X X X X</td><td>her XXXXXXXXXXXXXXXXXXXXXXXXXXXXXXXXXXXX</td><td>her X X X X X X X X X X X X X X X X X X X</td><td>ner X X X X X X X X X X X X X X X X X X X</td><td>ner X</td><td>ner X</td><td>her X X X X X X X X X X X X X X X X X X X</td><td>ner X X X X X X
st X X X X X</td><td>ner X X X X X X X
t X X X X X X X</td><td>er X</td><td>er X</td><td>X X</td><td>herXXXXXXXXXXXXx ementXXXXX</td><td>X X</td><td>ner X X X X X X
t X X X X X X
rement X X X X</td><td>x x</td><td>X X
 X X X X X X X X X X X X X X X X X X</td><td>r X X X X X X
X X X X X
ment X X X</td><td>ier X X X X X
X X X X X</td><td>er X X X X X X
X X X X X</td><td>her X X X X X X X X X X X X X X X X X X X</td><td>ner X X X X X X
t X X X X X X</td><td>ier X X X X X X X X X X X X X X X X X X X</td><td>ner X X X X X X X
t X X X X X X X X</td><td>ier X X X X X X X X X X X X X X X X X X X</td><td>ner X X X X X X X
t X X X X X X X</td><td>ner XXXXXXXXXXXXXXXXXXXXXXXXXXXXXXXXXXXX</td><td>her X X X X X X X X X X X X X X X X X X X</td><td>ier X X X X X</td><td>er X X X X X</td><td>er X X X X X</td><td>ier X X X X X</td><td>er X X X X X</td></td></td></td></td></td></td> | X X <td>X X<td>rner X X X X X X X X X X X X X X X X X X X</td><td>X X<td>X X<td>X X<td>x x<td>x x</td><td>ner X</td><td>ner X</td><td>her X X X X X X X X X X X X X X X X X X X</td><td>ner X X X X X X X
t X X X X X X X</td><td>her X X X X X X X X X X X X X X X X X X X</td><td>her X X X X X X X X X X X X X X X X X X X</td><td>ner X X X X X X X
t X X X X X X X</td><td>her XXXXXXXXXXXXXXXXXXXXXXXXXXXXXXXXXXXX</td><td>her X X X X X X X X X X X X X X X X X X X</td><td>ner X X X X X X X X X X X X X X X X X X X</td><td>ner X
 X X</td><td>ner X</td><td>her X X X X X X X X X X X X X X X X X X X</td><td>ner X X X X X X
st X X X X X</td><td>ner X X X X X X X
t X X X X X X X</td><td>er X</td><td>er X</td><td>X X</td><td>herXXXXXXXXXXXXx ementXXXXX</td><td>X X</td><td>ner X X X X X X
t X X X X X X
rement X X X X</td><td>x x</td><td>X X</td><td>r X X X X X X
X X X X X
ment X X X</td><td>ier X X X X X
X X X X X</td><td>er X X X X X X
X X X X X</td><td>her X X X X X X X X X X X X X X X X X X X</td><td>ner X X X X X X
t X X X X X X</td><td>ier X X X X X X X X X X X X X X X X X X X</td><td>ner X X X X X X X
t X X X X X X X X</td><td>ier X X X X X X X X X X X X X X X X X X X</td><td>ner X X X X X X X
t X X X X X X X</td><td>ner XXXXXXXXXXXXXXXXXXXXXXXXXXXXXXXXXXXX</td><td>her X X X X X X X X X X X X X X X X X X X</td><td>ier X X X X X</td><td>er X X X X X</td><td>er X X X X X</td><td>ier X X X X X</td><td>er X X X X X</td></td></td></td></td></td> | X X <td>rner X X X X X X X X X X X X X X X X X X X</td> <td>X X
 X X<td>X X<td>X X<td>x x<td>x x</td><td>ner X</td><td>ner X</td><td>her X X X X X X X X X X X X X X X X X X X</td><td>ner X X X X X X X
t X X X X X X X</td><td>her X X X X X X X X X X X X X X X X X X X</td><td>her X X X X X X X X X X X X X X X X X X X</td><td>ner X X X X X X X
t X X X X X X X</td><td>her XXXXXXXXXXXXXXXXXXXXXXXXXXXXXXXXXXXX</td><td>her X X X X X X X X X X X X X X X X X X X</td><td>ner X X X X X X X X X X X X X X X X X X X</td><td>ner X</td><td>ner X</td><td>her X X X X X X X X X X X X X X X X X X X</td><td>ner X X X X X X
st X X X X X</td><td>ner X X X X X X X
t X X X X X X X</td><td>er X</td><td>er X X X X X X X X
X X</td><td>X X</td><td>herXXXXXXXXXXXXx ementXXXXX</td><td>X X</td><td>ner X X X X X X
t X X X X X X
rement X X X X</td><td>x x</td><td>X X</td><td>r X X X X X X
X X X X X
ment X X X</td><td>ier X X X X X
X X X X X</td><td>er X X X X X X
X X X X X</td><td>her X X X X X X X X X X X X X X X X X X X</td><td>ner X X X X X X
t X X X X X X</td><td>ier X X X X X X X X X X X X X X X X X X X</td><td>ner X X X X X X X
t X X X X X X X X</td><td>ier X X X X X X X X X X X X X X X X X X X</td><td>ner X X X X X X X
t X X X X X X X</td><td>ner XXXXXXXXXXXXXXXXXXXXXXXXXXXXXXXXXXXX</td><td>her X X X X X X X X X X X X X X X X X X X</td><td>ier X X X X X</td><td>er X X X X X</td><td>er X X X X X</td><td>ier X X X X X</td><td>er X X X X X</td></td></td></td></td> | rner X X X X X X X X X X X X X X X X X X X

 | X X <td>X X<td>X X<td>x x<td>x x</td><td>ner X
 X X</td><td>ner X</td><td>her X X X X X X X X X X X X X X X X X X X</td><td>ner X X X X X X X
t X X X X X X X</td><td>her X X X X X X X X X X X X X X X X X X X</td><td>her X X X X X X X X X X X X X X X X X X X</td><td>ner X X X X X X X
t X X X X X X X</td><td>her XXXXXXXXXXXXXXXXXXXXXXXXXXXXXXXXXXXX</td><td>her X X X X X X X X X X X X X X X X X X X</td><td>ner X X X X X X X X X X X X X X X X X X X</td><td>ner X</td><td>ner X</td><td>her X X X X X X X X X X X X X X X X X X X</td><td>ner X X X X X X
st X X X X X</td><td>ner X X X X X X X
t X X X X X X X</td><td>er X</td><td>er X</td><td>X X</td><td>herXXXXXXXXXXXXx ementXXXXX</td><td>X X</td><td>ner X X X X X X
t X X X X X X
rement X X X X</td><td>x x</td><td>X X
 X X</td><td>r X X X X X X
X X X X X
ment X X X</td><td>ier X X X X X
X X X X X</td><td>er X X X X X X
X X X X X</td><td>her X X X X X X X X X X X X X X X X X X X</td><td>ner X X X X X X
t X X X X X X</td><td>ier X X X X X X X X X X X X X X X X X X X</td><td>ner X X X X X X X
t X X X X X X X X</td><td>ier X X X X X X X X X X X X X X X X X X X</td><td>ner X X X X X X X
t X X X X X X X</td><td>ner XXXXXXXXXXXXXXXXXXXXXXXXXXXXXXXXXXXX</td><td>her X X X X X X X X X X X X X X X X X X X</td><td>ier X X X X X</td><td>er X X X X X</td><td>er X X X X X</td><td>ier X X X X X</td><td>er X X X X X</td></td></td></td> | X X <td>X X<td>x x<td>x x</td><td>ner X</td><td>ner X</td><td>her X X X X X X X X X X X X X X X X X X X</td><td>ner X X X X X X X
t X X X X X X X</td><td>her X X X X X X X X X X X X X X X X X X X</td><td>her X X X X X X X X X X X X X X X X X X X</td><td>ner X X X X X X X
t X X X X X X X</td><td>her XXXXXXXXXXXXXXXXXXXXXXXXXXXXXXXXXXXX</td><td>her X X X X X X X X X X X X X X X X X X X</td><td>ner X X X X X X X X X X X X X X X X X X X</td><td>ner X</td><td>ner X</td><td>her X X X X X X X X X X X X X X X X X X X</td><td>ner X X X X X X
st X X X X X</td><td>ner X X X X X X X
t X X X X X X X</td><td>er X
 X X</td><td>er X</td><td>X X</td><td>herXXXXXXXXXXXXx ementXXXXX</td><td>X X</td><td>ner X X X X X X
t X X X X X X
rement X X X X</td><td>x x</td><td>X X</td><td>r X X X X X X
X X X X X
ment X X X</td><td>ier X X X X X
X X X X X</td><td>er X X X X X X
X X X X X</td><td>her X X X X X X X X X X X X X X X X X X X</td><td>ner X X X X X X
t X X X X X X</td><td>ier X X X X X X X X X X X X X X X X X X X</td><td>ner X X X X X X X
t X X X X X X X X</td><td>ier X X X X X X X X X X X X X X X X X X X</td><td>ner X X X X X X X
t X X X X X X X</td><td>ner XXXXXXXXXXXXXXXXXXXXXXXXXXXXXXXXXXXX</td><td>her X X X X X X X X X X X X X X X X X X X</td><td>ier X X X X X</td><td>er X X X X X</td><td>er X X X X X</td><td>ier X X X X X</td><td>er X X X X X</td></td></td> | X X <td>x x<td>x x</td><td>ner X
X X</td><td>ner X</td><td>her X X X X X X X X X X X X X X X X X X X</td><td>ner X X X X X X X
t X X X X X X X</td><td>her X X X X X X X X X X X X X X X X X X X</td><td>her X X X X X X X X X X X X X X X X X X X</td><td>ner X X X X X X X
t X X X X X X X</td><td>her XXXXXXXXXXXXXXXXXXXXXXXXXXXXXXXXXXXX</td><td>her X X X X X X X X X X X X X X X X X X X</td><td>ner X X X X X X X X X X X X X X X X X X X</td><td>ner X</td><td>ner X</td><td>her X X X X X X X X X X X X X X X X X X X</td><td>ner X X X X X X
st X X X X X</td><td>ner X X X X X X X
t X X X X X X X</td><td>er X</td><td>er X</td><td>X X</td><td>herXXXXXXXXXXXXx ementXXXXX</td><td>X X</td><td>ner X X X X X X
t X X X X X X
rement X X X X</td><td>x x
 x x</td><td>X X</td><td>r X X X X X X
X X X X X
ment X X X</td><td>ier X X X X X
X X X X X</td><td>er X X X X X X
X X X X X</td><td>her X X X X X X X X X X X X X X X X X X X</td><td>ner X X X X X X
t X X X X X X</td><td>ier X X X X X X X X X X X X X X X X X X X</td><td>ner X X X X X X X
t X X X X X X X X</td><td>ier X X X X X X X X X X X X X X X X X X X</td><td>ner X X X X X X X
t X X X X X X X</td><td>ner XXXXXXXXXXXXXXXXXXXXXXXXXXXXXXXXXXXX</td><td>her X X X X X X X X X X X X X X X X X X X</td><td>ier X X X X X</td><td>er X X X X X</td><td>er X X X X X</td><td>ier X X X X X</td><td>er X X X X X</td></td> | x x <td>x x</td> <td>ner X</td> <td>ner X</td> <td>her X X X X X X X X X X X X X X X X X X X</td> <td>ner X X X X X X X
t X X X X X X X</td> <td>her X X X X X X X X X X X X X X X X X X X</td> <td>her X X X X X X X X X X X X X X X X X X X</td> <td>ner X X X X X X X
t X X X X X X X</td> <td>her XXXXXXXXXXXXXXXXXXXXXXXXXXXXXXXXXXXX</td> <td>her X X X X X X X X X X X X X X X X X X X</td> <td>ner X X X X X X X X X X X X X X X X X X X</td> <td>ner X</td> <td>ner X</td> <td>her X X X X X X X X X X X X X X X X X X X</td> <td>ner X X X X X X
st X X X X X</td> <td>ner X X X X X X X
t X X X X X X X</td> <td>er X</td> <td>er X
 X X</td> <td>X X</td> <td>herXXXXXXXXXXXXx ementXXXXX</td> <td>X X</td> <td>ner X X X X X X
t X X X X X X
rement X X X X</td> <td>x x</td> <td>X X</td> <td>r X X X X X X
X X X X X
ment X X X</td> <td>ier X X X X X
X X X X X</td> <td>er X X X X X X
X X X X X</td> <td>her X X X X X X X X X X X X X X X X X X X</td> <td>ner X X X X X X
t X X X X X X</td> <td>ier X X X X X X X X X X X X X X X X X X X</td> <td>ner X X X X X X X
t X X X X X X X X</td> <td>ier X X X X X X X X X X X X X X X X X X X</td> <td>ner X X X X X X X
t X X X X X X X</td> <td>ner XXXXXXXXXXXXXXXXXXXXXXXXXXXXXXXXXXXX</td> <td>her X X X X X X X X X X X X X X X X X X X</td> <td>ier X X X X X</td> <td>er X X X X X</td> <td>er X X X X X</td> <td>ier X X X X X</td> <td>er X X X X X</td> | x | ner X | ner X
 X X X X X | her X X X X X X X X X X X X X X X X X X X | ner X X X X X X X
t X X X X X X X | her X X X X X X X X X X X X X X X X X X X | her X X X X X X X X X X X X X X X X X X X

 | ner X X X X X X X
t X X X X X X X | her XXXXXXXXXXXXXXXXXXXXXXXXXXXXXXXXXXXX | her X X X X X X X X X X X X X X X X X X X

 | ner X X X X X X X X X X X X X X X X X X X
 | ner X | ner X | her X X X X X X X X X X X X X X X X X X X | ner X X X X X X
st X X X X X | ner X X X X X X X
t X X X X X X X

 | er X | er X
 | X X | herXXXXXXXXXXXXx ementXXXXX
 | X X | ner X X X X X X
t X X X X X X
rement X X X X
 | x x | X
 | r X X X X X X
X X X X X
ment X X X
 | ier X X X X X
X X X X X
 | er X X X X X X
X X X X X | her X X X X X X X X X X X X X X X X X X X | ner X X X X X X
t X X X X X X | ier X X X X X X X X X X X X X X X X X X X
 | ner X X X X X X X
t X X X X X X X X
 | ier X X X X X X X X X X X X X X X X X X X | ner X X X X X X X
t X X X X X X X | ner XXXXXXXXXXXXXXXXXXXXXXXXXXXXXXXXXXXX
 | her X X X X X X X X X X X X X X X X X X X | ier X X X X X | er X X X X X
 | er X X X X X | ier X X X X X | er X X X X X |
| | , y y y y y y y | st X

 | x

 | St X
 | St X

 | st X

 | st X

 | st X X X X X X X crement X X X X X X eps X X X X X ussian X X X X
 | x

 | st X X X X X X X crement X X X X X X eps X X X X X ussian X X X X
 | x | t X X X X X X X rement X X X X X X ps X X X X X | t X X X X X X X X rement X X X X X X
 | | t X X X X X X | |

 | t X X X X X X | | t X X X X X X

 | t X X X X X X
 | t X X X X X X X rement X X X X X X | t X X X X X X X rement X X X X X X | | X X X X X | t X X X X X X

 | ement X X X X X X
X X X X | ement X X X X X
X X X
 | ement X X X X X X X X | cement X X X X X X X X X X X X X X X X X X X
 | ment X X X X X
X X X | t X X X X X X X rement X X X X X
 | ement X X X X X X X X | ement X X X X X X X
 | ment X X X X X
X X X
 | X X X X X
 | X X X X X | | t X X X X X X |
 | t X X X X X X
 | | t X X X X X X | |
 | | |
 | | | |
| | | st X

 | x

 | St X
 | St X

 | st X

 | st X

 | st X X X X X X X crement X X X X X X eps X X X X X ussian X X X X
 | x

 | st X X X X X X X crement X X X X X X eps X X X X X ussian X X X X
 | x | t X X X X X X X rement X X X X X X ps X X X X X | t X X X X X X X X rement X X X X X X
 | | t X X X X X X | |

 | t X X X X X X | | t X X X X X X

 | t X X X X X X
 | t X X X X X X X rement X X X X X X | t X X X X X X X rement X X X X X X | | X X X X X | t X X X X X X

 | ement X X X X X X
X X X X | ement X X X X X
X X X
 | ement X X X X X X X X | cement X X X X X X X X X X X X X X X X X X X
 | ment X X X X X
X X X | t X X X X X X X rement X X X X X
 | ement X X X X X X X X | ement X X X X X X X
 | ment X X X X X
X X X
 | X X X X X
 | X X X X X | | t X X X X X X |
 | t X X X X X X
 | | t X X X X X X | |
 | | |
 | | | |
| | | st X

 | x

 | St X
 | St X

 | st X

 | st X

 | st X X X X X X X crement X X X X X X eps X X X X X ussian X X X X
 | x

 | st X X X X X X X crement X X X X X X eps X X X X X ussian X X X X
 | x | t X X X X X X X rement X X X X X X ps X X X X X | t X X X X X X X X rement X X X X X X
 | | t X X X X X X | |

 | t X X X X X X | | t X X X X X X

 | t X X X X X X
 | t X X X X X X X rement X X X X X X | t X X X X X X X rement X X X X X X | | x x x x x x | t X X X X X X

 | ement X X X X X X
X X X X | ement X X X X X
X X X
 | ement X X X X X X X X | cement X X X X X X X X X X X X X X X X X X X
 | ment X X X X X
X X X | t X X X X X X X rement X X X X X
 | ement X X X X X X X X | ement X X X X X X X
 | ment X X X X X
X X X
 | X X X X X
 | X X X X X | | t X X X X X X |
 | t X X X X X X
 | | t X X X X X X | |
 | | |
 | | | |
| | | st X

 | x

 | St X
 | St X

 | st X

 | st X

 | st X X X X X X X crement X X X X X X eps X X X X X ussian X X X X
 | x

 | st X X X X X X X crement X X X X X X eps X X X X X ussian X X X X
 | x | t X X X X X X X rement X X X X X X ps X X X X X | t X X X X X X X X rement X X X X X X
 | | t X X X X X X | |

 | t X X X X X X | | t X X X X X X

 | t X X X X X X
 | t X X X X X X X rement X X X X X X | t X X X X X X X rement X X X X X X | | x x x x x x | t X X X X X X

 | ement X X X X X X
X X X X | ement X X X X X
X X X
 | ement X X X X X X X X | cement X X X X X X X X X X X X X X X X X X X
 | ment X X X X X
X X X | t X X X X X X X rement X X X X X
 | ement X X X X X X X X | ement X X X X X X X
 | ment X X X X X
X X X
 | X X X X X
 | X X X X X | | t X X X X X X |
 | t X X X X X X
 | | t X X X X X X | |
 | | |
 | | | |
| | | X X <td>X X<td>X X<td>X X<td>rner X X X X X X X X X X X X X X X X X X X</td><td>X X<td>X X<td>X X<td>x x<td>x x</td><td>ner X X X X X X X X X X X X X X
 X X</td><td>ner X</td><td>her X X X X X X X X X X X X X X X X X X X</td><td>ner X X X X X X X
t X X X X X X X</td><td>her X X X X X X X X X X X X X X X X X X X</td><td>her X X X X X X X X X X X X X X X X X X X</td><td>ner X X X X X X X
t X X X X X X X</td><td>her XXXXXXXXXXXXXXXXXXXXXXXXXXXXXXXXXXXX</td><td>her X X X X X X X X X X X X X X X X X X X</td><td>ner X X X X X X X X X X X X X X X X X X X</td><td>ner X</td><td>ner X</td><td>her X X X X X X X X X X X X X X X X X X X</td><td>ner X X X X X X
st X X X X X</td><td>ner X X X X X X X
t X X X X X X X</td><td>er X</td><td>er X</td><td>X X</td><td>herXXXXXXXXXXXXx ementXXXXX</td><td>X X</td><td>ner X X X X X X
t X X X X X X
rement X X X X X</td><td>x x
 x x x x x x x x x x x x</td><td>X X</td><td>r X X X X X X
X X X X X
ment X X X</td><td>ier X X X X X
X X X X X</td><td>er X X X X X X
X X X X X</td><td>her X X X X X X X X X X X X X X X X X X X</td><td>ner X X X X X X
t X X X X X X</td><td>ier X X X X X X X X X X X X X X X X X X X</td><td>ner X X X X X X X
t X X X X X X X X</td><td>ier X X X X X X X X X X X X X X X X X X X</td><td>ner X X X X X X X
t X X X X X X X</td><td>her X X X X X X X X X X X X X X X X X X X</td><td>her X X X X X X X X X X X X X X X X X X X</td><td>ier X X X X X</td><td>er X X X X X</td><td>er X X X X X</td><td>ier X X X X X</td><td>er X X X X X</td></td></td></td></td></td></td></td>
 | X X <td>X X<td>X X<td>rner X X X X X X X X X X X X X X X X X X X</td><td>X X<td>X X<td>X X<td>x x<td>x x</td><td>ner X</td><td>ner X X X X X X X
 X X</td><td>her X X X X X X X X X X X X X X X X X X X</td><td>ner X X X X X X X
t X X X X X X X</td><td>her X X X X X X X X X X X X X X X X X X X</td><td>her X X X X X X X X X X X X X X X X X X X</td><td>ner X X X X X X X
t X X X X X X X</td><td>her XXXXXXXXXXXXXXXXXXXXXXXXXXXXXXXXXXXX</td><td>her X X X X X X X X X X X X X X X X X X X</td><td>ner X X X X X X X X X X X X X X X X X X X</td><td>ner X</td><td>ner X</td><td>her X X X X X X X X X X X X X X X X X X X</td><td>ner X X X X X X
st X X X X X</td><td>ner X X X X X X X
t X X X X X X X</td><td>er X</td><td>er X</td><td>X X</td><td>herXXXXXXXXXXXXx ementXXXXX</td><td>X X</td><td>ner X X X X X X
t X X X X X X
rement X X X X X</td><td>x x</td><td>X X
 X X X X X X X X X X X X X X X X X X</td><td>r X X X X X X
X X X X X
ment X X X</td><td>ier X X X X X
X X X X X</td><td>er X X X X X X
X X X X X</td><td>her X X X X X X X X X X X X X X X X X X X</td><td>ner X X X X X X
t X X X X X X</td><td>ier X X X X X X X X X X X X X X X X X X X</td><td>ner X X X X X X X
t X X X X X X X X</td><td>ier X X X X X X X X X X X X X X X X X X X</td><td>ner X X X X X X X
t X X X X X X X</td><td>her X X X X X X X X X X X X X X X X X X X</td><td>her X X X X X X X X X X X X X X X X X X X</td><td>ier X X X X X</td><td>er X X X X X</td><td>er X X X X X</td><td>ier X X X X X</td><td>er X X X X X</td></td></td></td></td></td></td> | X X <td>X X<td>rner X X X X X X X X X X X X X X X X X X X</td><td>X X<td>X X<td>X X<td>x x<td>x x</td><td>ner X</td><td>ner X</td><td>her X X X X X X X X X X X X X X X X X X X</td><td>ner X X X X X X X
t X X X X X X X</td><td>her X X X X X X X X X X X X X X X X X X X</td><td>her X X X X X X X X X X X X X X X X X X X</td><td>ner X X X X X X X
t X X X X X X X</td><td>her XXXXXXXXXXXXXXXXXXXXXXXXXXXXXXXXXXXX</td><td>her X X X X X X X X X X X X X X X X X X X</td><td>ner X X X X X X X X X X X X X X X X X X X</td><td>ner X
 X X</td><td>ner X</td><td>her X X X X X X X X X X X X X X X X X X X</td><td>ner X X X X X X
st X X X X X</td><td>ner X X X X X X X
t X X X X X X X</td><td>er X</td><td>er X</td><td>X X</td><td>herXXXXXXXXXXXXx ementXXXXX</td><td>X X</td><td>ner X X X X X X
t X X X X X X
rement X X X X X</td><td>x x</td><td>X X</td><td>r X X X X X X
X X X X X
ment X X X</td><td>ier X X X X X
X X X X X</td><td>er X X X X X X
X X X X X</td><td>her X X X X X X X X X X X X X X X X X X X</td><td>ner X X X X X X
t X X X X X X</td><td>ier X X X X X X X X X X X X X X X X X X X</td><td>ner X X X X X X X
t X X X X X X X X</td><td>ier X X X X X X X X X X X X X X X X X X X</td><td>ner X X X X X X X
t X X X X X X X</td><td>her X X X X X X X X X X X X X X X X X X X</td><td>her X X X X X X X X X X X X X X X X X X X</td><td>ier X X X X X</td><td>er X X X X X</td><td>er X X X X X</td><td>ier X X X X X</td><td>er X X X X X</td></td></td></td></td></td> | X X <td>rner X X X X X X X X X X X X X X X X X X X</td> <td>X X
 X X<td>X X<td>X X<td>x x<td>x x</td><td>ner X</td><td>ner X</td><td>her X X X X X X X X X X X X X X X X X X X</td><td>ner X X X X X X X
t X X X X X X X</td><td>her X X X X X X X X X X X X X X X X X X X</td><td>her X X X X X X X X X X X X X X X X X X X</td><td>ner X X X X X X X
t X X X X X X X</td><td>her XXXXXXXXXXXXXXXXXXXXXXXXXXXXXXXXXXXX</td><td>her X X X X X X X X X X X X X X X X X X X</td><td>ner X X X X X X X X X X X X X X X X X X X</td><td>ner X</td><td>ner X</td><td>her X X X X X X X X X X X X X X X X X X X</td><td>ner X X X X X X
st X X X X X</td><td>ner X X X X X X X
t X X X X X X X</td><td>er X</td><td>er X X X X X X X X
X X</td><td>X X</td><td>herXXXXXXXXXXXXx ementXXXXX</td><td>X X</td><td>ner X X X X X X
t X X X X X X
rement X X X X X</td><td>x x</td><td>X X</td><td>r X X X X X X
X X X X X
ment X X X</td><td>ier X X X X X
X X X X X</td><td>er X X X X X X
X X X X X</td><td>her X X X X X X X X X X X X X X X X X X X</td><td>ner X X X X X X
t X X X X X X</td><td>ier X X X X X X X X X X X X X X X X X X X</td><td>ner X X X X X X X
t X X X X X X X X</td><td>ier X X X X X X X X X X X X X X X X X X X</td><td>ner X X X X X X X
t X X X X X X X</td><td>her X X X X X X X X X X X X X X X X X X X</td><td>her X X X X X X X X X X X X X X X X X X X</td><td>ier X X X X X</td><td>er X X X X X</td><td>er X X X X X</td><td>ier X X X X X</td><td>er X X X X X</td></td></td></td></td> | rner X X X X X X X X X X X X X X X X X X X

 | X X <td>X X<td>X X<td>x x<td>x x</td><td>ner X
 X X</td><td>ner X</td><td>her X X X X X X X X X X X X X X X X X X X</td><td>ner X X X X X X X
t X X X X X X X</td><td>her X X X X X X X X X X X X X X X X X X X</td><td>her X X X X X X X X X X X X X X X X X X X</td><td>ner X X X X X X X
t X X X X X X X</td><td>her XXXXXXXXXXXXXXXXXXXXXXXXXXXXXXXXXXXX</td><td>her X X X X X X X X X X X X X X X X X X X</td><td>ner X X X X X X X X X X X X X X X X X X X</td><td>ner X</td><td>ner X</td><td>her X X X X X X X X X X X X X X X X X X X</td><td>ner X X X X X X
st X X X X X</td><td>ner X X X X X X X
t X X X X X X X</td><td>er X</td><td>er X</td><td>X X</td><td>herXXXXXXXXXXXXx ementXXXXX</td><td>X X</td><td>ner X X X X X X
t X X X X X X
rement X X X X X</td><td>x x</td><td>X X
X X</td><td>r X X X X X X
X X X X X
ment X X X</td><td>ier X X X X X
X X X X X</td><td>er X X X X X X
X X X X X</td><td>her X X X X X X X X X X X X X X X X X X X</td><td>ner X X X X X X
t X X X X X X</td><td>ier X X X X X X X X X X X X X X X X X X X</td><td>ner X X X X X X X
t X X X X X X X X</td><td>ier X X X X X X X X X X X X X X X X X X X</td><td>ner X X X X X X X
t X X X X X X X</td><td>her X X X X X X X X X X X X X X X X X X X</td><td>her X X X X X X X X X X X X X X X X X X X</td><td>ier X X X X X</td><td>er X X X X X</td><td>er X X X X X</td><td>ier X X X X X</td><td>er X X X X X</td></td></td></td> | X X <td>X X<td>x x<td>x x</td><td>ner X</td><td>ner X</td><td>her X X X X X X X X X X X X X X X X X X X</td><td>ner X X X X X X X
t X X X X X X X</td><td>her X X X X X X X X X X X X X X X X X X X</td><td>her X X X X X X X X X X X X X X X X X X X</td><td>ner X X X X X X X
t X X X X X X X</td><td>her XXXXXXXXXXXXXXXXXXXXXXXXXXXXXXXXXXXX</td><td>her X X X X X X X X X X X X X X X X X X X</td><td>ner X X X X X X X X X X X X X X X X X X X</td><td>ner X</td><td>ner X</td><td>her X X X X X X X X X X X X X X X X X X X</td><td>ner X X X X X X
st X X X X X</td><td>ner X X X X X X X
t X X X X X X X</td><td>er X
 X X</td><td>er X</td><td>X X</td><td>herXXXXXXXXXXXXx ementXXXXX</td><td>X X</td><td>ner X X X X X X
t X X X X X X
rement X X X X X</td><td>x x</td><td>X X</td><td>r X X X X X X
X X X X X
ment X X X</td><td>ier X X X X X
X X X X X</td><td>er X X X X X X
X X X X X</td><td>her X X X X X X X X X X X X X X X X X X X</td><td>ner X X X X X X
t X X X X X X</td><td>ier X X X X X X X X X X X X X X X X X X X</td><td>ner X X X X X X X
t X X X X X X X X</td><td>ier X X X X X X X X X X X X X X X X X X X</td><td>ner X X X X X X X
t X X X X X X X</td><td>her X X X X X X X X X X X X X X X X X X X</td><td>her X X X X X X X X X X X X X X X X X X X</td><td>ier X X X X X</td><td>er X X X X X</td><td>er X X X X X</td><td>ier X X X X X</td><td>er X X X X X</td></td></td> | X X <td>x x<td>x x</td><td>ner X
X X</td><td>ner X</td><td>her X X X X X X X X X X X X X X X X X X X</td><td>ner X X X X X X X
t X X X X X X X</td><td>her X X X X X X X X X X X X X X X X X X X</td><td>her X X X X X X X X X X X X X X X X X X X</td><td>ner X X X X X X X
t X X X X X X X</td><td>her XXXXXXXXXXXXXXXXXXXXXXXXXXXXXXXXXXXX</td><td>her X X X X X X X X X X X X X X X X X X X</td><td>ner X X X X X X X X X X X X X X X X X X X</td><td>ner X</td><td>ner X</td><td>her X X X X X X X X X X X X X X X X X X X</td><td>ner X X X X X X
st X X X X X</td><td>ner X X X X X X X
t X X X X X X X</td><td>er X</td><td>er X</td><td>X X</td><td>herXXXXXXXXXXXXx ementXXXXX</td><td>X X</td><td>ner X X X X X X
t X X X X X X
rement X X X X X</td><td>x x
 x x</td><td>X X</td><td>r X X X X X X
X X X X X
ment X X X</td><td>ier X X X X X
X X X X X</td><td>er X X X X X X
X X X X X</td><td>her X X X X X X X X X X X X X X X X X X X</td><td>ner X X X X X X
t X X X X X X</td><td>ier X X X X X X X X X X X X X X X X X X X</td><td>ner X X X X X X X
t X X X X X X X X</td><td>ier X X X X X X X X X X X X X X X X X X X</td><td>ner X X X X X X X
t X X X X X X X</td><td>her X X X X X X X X X X X X X X X X X X X</td><td>her X X X X X X X X X X X X X X X X X X X</td><td>ier X X X X X</td><td>er X X X X X</td><td>er X X X X X</td><td>ier X X X X X</td><td>er X X X X X</td></td> | x x <td>x x</td> <td>ner X</td> <td>ner X</td> <td>her X X X X X X X X X X X X X X X X X X X</td> <td>ner X X X X X X X
t X X X X X X X</td> <td>her X X X X X X X X X X X X X X X X X X X</td> <td>her X X X X X X X X X X X X X X X X X X X</td> <td>ner X X X X X X X
t X X X X X X X</td> <td>her XXXXXXXXXXXXXXXXXXXXXXXXXXXXXXXXXXXX</td> <td>her X X X X X X X X X X X X X X X X X X X</td> <td>ner X X X X X X X X X X X X X X X X X X X</td> <td>ner X</td> <td>ner X</td> <td>her X X X X X X X X X X X X X X X X X X X</td> <td>ner X X X X X X
st X X X X X</td> <td>ner X X X X X X X
t X X X X X X X</td> <td>er X</td> <td>er X
 X X</td> <td>X X</td> <td>herXXXXXXXXXXXXx ementXXXXX</td> <td>X X</td> <td>ner X X X X X X
t X X X X X X
rement X X X X X</td> <td>x x</td> <td>X X</td> <td>r X X X X X X
X X X X X
ment X X X</td> <td>ier X X X X X
X X X X X</td> <td>er X X X X X X
X X X X X</td> <td>her X X X X X X X X X X X X X X X X X X X</td> <td>ner X X X X X X
t X X X X X X</td> <td>ier X X X X X X X X X X X X X X X X X X X</td> <td>ner X X X X X X X
t X X X X X X X X</td> <td>ier X X X X X X X X X X X X X X X X X X X</td> <td>ner X X X X X X X
t X X X X X X X</td> <td>her X X X X X X X X X X X X X X X X X X X</td> <td>her X X X X X X X X X X X X X X X X X X X</td> <td>ier X X X X X</td> <td>er X X X X X</td> <td>er X X X X X</td> <td>ier X X X X X</td> <td>er X X X X X</td> | x | ner X | ner X
 X X X X X | her X X X X X X X X X X X X X X X X X X X | ner X X X X X X X
t X X X X X X X | her X X X X X X X X X X X X X X X X X X X | her X X X X X X X X X X X X X X X X X X X

 | ner X X X X X X X
t X X X X X X X | her XXXXXXXXXXXXXXXXXXXXXXXXXXXXXXXXXXXX | her X X X X X X X X X X X X X X X X X X X

 | ner X X X X X X X X X X X X X X X X X X X
 | ner X | ner X | her X X X X X X X X X X X X X X X X X X X | ner X X X X X X
st X X X X X | ner X X X X X X X
t X X X X X X X

 | er X | er X
 | X X | herXXXXXXXXXXXXx ementXXXXX
 | X X | ner X X X X X X
t X X X X X X
rement X X X X X
 | x x | X
 | r X X X X X X
X X X X X
ment X X X
 | ier X X X X X
X X X X X
 | er X X X X X X
X X X X X | her X X X X X X X X X X X X X X X X X X X | ner X X X X X X
t X X X X X X | ier X X X X X X X X X X X X X X X X X X X
 | ner X X X X X X X
t X X X X X X X X
 | ier X X X X X X X X X X X X X X X X X X X | ner X X X X X X X
t X X X X X X X | her X X X X X X X X X X X X X X X X X X X
 | her X X X X X X X X X X X X X X X X X X X | ier X X X X X | er X X X X X
 | er X X X X X | ier X X X X X | er X X X X X |
| | | X X <td>X X<td>X X<td>X X<td>rner X X X X X X X X X X X X X X X X X X X</td><td>X X<td>X X<td>X X<td>x x<td>x x</td><td>ner X X X X X X X X X X X X X X
 X X</td><td>ner X</td><td>her X X X X X X X X X X X X X X X X X X X</td><td>ner X X X X X X X
t X X X X X X X</td><td>her X X X X X X X X X X X X X X X X X X X</td><td>her X X X X X X X X X X X X X X X X X X X</td><td>ner X X X X X X X
t X X X X X X X</td><td>her XXXXXXXXXXXXXXXXXXXXXXXXXXXXXXXXXXXX</td><td>her X X X X X X X X X X X X X X X X X X X</td><td>ner X X X X X X X X X X X X X X X X X X X</td><td>ner X</td><td>ner X</td><td>her X X X X X X X X X X X X X X X X X X X</td><td>ner X X X X X X
st X X X X X</td><td>ner X X X X X X X
t X X X X X X X</td><td>er X</td><td>er X</td><td>X X</td><td>herXXXXXXXXXXXXx ementXXXXX</td><td>X X</td><td>ner X X X X X X
t X X X X X X
rement X X X X X</td><td>x x
 x x x x x x x x x x x x</td><td>X X</td><td>r X X X X X X
X X X X X
ment X X X</td><td>ier X X X X X
X X X X X</td><td>er X X X X X X
X X X X X</td><td>her X X X X X X X X X X X X X X X X X X X</td><td>ner X X X X X X
t X X X X X X</td><td>ier X X X X X X X X X X X X X X X X X X X</td><td>ner X X X X X X X
t X X X X X X X X</td><td>ier X X X X X X X X X X X X X X X X X X X</td><td>ner X X X X X X X
t X X X X X X X</td><td>ner XXXXXXXXXXXXXXXXXXXXXXXXXXXXXXXXXXXX</td><td>her X X X X X X X X X X X X X X X X X X X</td><td>ier X X X X X</td><td>er X X X X X</td><td>er X X X X X</td><td>ier X X X X X</td><td>er X X X X X</td></td></td></td></td></td></td></td>
 | X X <td>X X<td>X X<td>rner X X X X X X X X X X X X X X X X X X X</td><td>X X<td>X X<td>X X<td>x x<td>x x</td><td>ner X</td><td>ner X X X X X X X
 X X</td><td>her X X X X X X X X X X X X X X X X X X X</td><td>ner X X X X X X X
t X X X X X X X</td><td>her X X X X X X X X X X X X X X X X X X X</td><td>her X X X X X X X X X X X X X X X X X X X</td><td>ner X X X X X X X
t X X X X X X X</td><td>her XXXXXXXXXXXXXXXXXXXXXXXXXXXXXXXXXXXX</td><td>her X X X X X X X X X X X X X X X X X X X</td><td>ner X X X X X X X X X X X X X X X X X X X</td><td>ner X</td><td>ner X</td><td>her X X X X X X X X X X X X X X X X X X X</td><td>ner X X X X X X
st X X X X X</td><td>ner X X X X X X X
t X X X X X X X</td><td>er X</td><td>er X</td><td>X X</td><td>herXXXXXXXXXXXXx ementXXXXX</td><td>X X</td><td>ner X X X X X X
t X X X X X X
rement X X X X X</td><td>x x</td><td>X X
 X X X X X X X X X X X X X X X X X X</td><td>r X X X X X X
X X X X X
ment X X X</td><td>ier X X X X X
X X X X X</td><td>er X X X X X X
X X X X X</td><td>her X X X X X X X X X X X X X X X X X X X</td><td>ner X X X X X X
t X X X X X X</td><td>ier X X X X X X X X X X X X X X X X X X X</td><td>ner X X X X X X X
t X X X X X X X X</td><td>ier X X X X X X X X X X X X X X X X X X X</td><td>ner X X X X X X X
t X X X X X X X</td><td>ner XXXXXXXXXXXXXXXXXXXXXXXXXXXXXXXXXXXX</td><td>her X X X X X X X X X X X X X X X X X X X</td><td>ier X X X X X</td><td>er X X X X X</td><td>er X X X X X</td><td>ier X X X X X</td><td>er X X X X X</td></td></td></td></td></td></td> | X X <td>X X<td>rner X X X X X X X X X X X X X X X X X X X</td><td>X X<td>X X<td>X X<td>x x<td>x x</td><td>ner X</td><td>ner X</td><td>her X X X X X X X X X X X X X X X X X X X</td><td>ner X X X X X X X
t X X X X X X X</td><td>her X X X X X X X X X X X X X X X X X X X</td><td>her X X X X X X X X X X X X X X X X X X X</td><td>ner X X X X X X X
t X X X X X X X</td><td>her XXXXXXXXXXXXXXXXXXXXXXXXXXXXXXXXXXXX</td><td>her X X X X X X X X X X X X X X X X X X X</td><td>ner X X X X X X X X X X X X X X X X X X X</td><td>ner X
 X X</td><td>ner X</td><td>her X X X X X X X X X X X X X X X X X X X</td><td>ner X X X X X X
st X X X X X</td><td>ner X X X X X X X
t X X X X X X X</td><td>er X</td><td>er X</td><td>X X</td><td>herXXXXXXXXXXXXx ementXXXXX</td><td>X X</td><td>ner X X X X X X
t X X X X X X
rement X X X X X</td><td>x x</td><td>X X</td><td>r X X X X X X
X X X X X
ment X X X</td><td>ier X X X X X
X X X X X</td><td>er X X X X X X
X X X X X</td><td>her X X X X X X X X X X X X X X X X X X X</td><td>ner X X X X X X
t X X X X X X</td><td>ier X X X X X X X X X X X X X X X X X X X</td><td>ner X X X X X X X
t X X X X X X X X</td><td>ier X X X X X X X X X X X X X X X X X X X</td><td>ner X X X X X X X
t X X X X X X X</td><td>ner XXXXXXXXXXXXXXXXXXXXXXXXXXXXXXXXXXXX</td><td>her X X X X X X X X X X X X X X X X X X X</td><td>ier X X X X X</td><td>er X X X X X</td><td>er X X X X X</td><td>ier X X X X X</td><td>er X X X X X</td></td></td></td></td></td> | X X <td>rner X X X X X X X X X X X X X X X X X X X</td> <td>X X
 X X<td>X X<td>X X<td>x x<td>x x</td><td>ner X</td><td>ner X</td><td>her X X X X X X X X X X X X X X X X X X X</td><td>ner X X X X X X X
t X X X X X X X</td><td>her X X X X X X X X X X X X X X X X X X X</td><td>her X X X X X X X X X X X X X X X X X X X</td><td>ner X X X X X X X
t X X X X X X X</td><td>her XXXXXXXXXXXXXXXXXXXXXXXXXXXXXXXXXXXX</td><td>her X X X X X X X X X X X X X X X X X X X</td><td>ner X X X X X X X X X X X X X X X X X X X</td><td>ner X</td><td>ner X</td><td>her X X X X X X X X X X X X X X X X X X X</td><td>ner X X X X X X
st X X X X X</td><td>ner X X X X X X X
t X X X X X X X</td><td>er X</td><td>er X X X X X X X X
X X</td><td>X X</td><td>herXXXXXXXXXXXXx ementXXXXX</td><td>X X</td><td>ner X X X X X X
t X X X X X X
rement X X X X X</td><td>x x</td><td>X X</td><td>r X X X X X X
X X X X X
ment X X X</td><td>ier X X X X X
X X X X X</td><td>er X X X X X X
X X X X X</td><td>her X X X X X X X X X X X X X X X X X X X</td><td>ner X X X X X X
t X X X X X X</td><td>ier X X X X X X X X X X X X X X X X X X X</td><td>ner X X X X X X X
t X X X X X X X X</td><td>ier X X X X X X X X X X X X X X X X X X X</td><td>ner X X X X X X X
t X X X X X X X</td><td>ner XXXXXXXXXXXXXXXXXXXXXXXXXXXXXXXXXXXX</td><td>her X X X X X X X X X X X X X X X X X X X</td><td>ier X X X X X</td><td>er X X X X X</td><td>er X X X X X</td><td>ier X X X X X</td><td>er X X X X X</td></td></td></td></td> | rner X X X X X X X X X X X X X X X X X X X

 | X X <td>X X<td>X X<td>x x<td>x x</td><td>ner X
 X X</td><td>ner X</td><td>her X X X X X X X X X X X X X X X X X X X</td><td>ner X X X X X X X
t X X X X X X X</td><td>her X X X X X X X X X X X X X X X X X X X</td><td>her X X X X X X X X X X X X X X X X X X X</td><td>ner X X X X X X X
t X X X X X X X</td><td>her XXXXXXXXXXXXXXXXXXXXXXXXXXXXXXXXXXXX</td><td>her X X X X X X X X X X X X X X X X X X X</td><td>ner X X X X X X X X X X X X X X X X X X X</td><td>ner X</td><td>ner X</td><td>her X X X X X X X X X X X X X X X X X X X</td><td>ner X X X X X X
st X X X X X</td><td>ner X X X X X X X
t X X X X X X X</td><td>er X</td><td>er X</td><td>X X</td><td>herXXXXXXXXXXXXx ementXXXXX</td><td>X X</td><td>ner X X X X X X
t X X X X X X
rement X X X X X</td><td>x x</td><td>X X
X X</td><td>r X X X X X X
X X X X X
ment X X X</td><td>ier X X X X X
X X X X X</td><td>er X X X X X X
X X X X X</td><td>her X X X X X X X X X X X X X X X X X X X</td><td>ner X X X X X X
t X X X X X X</td><td>ier X X X X X X X X X X X X X X X X X X X</td><td>ner X X X X X X X
t X X X X X X X X</td><td>ier X X X X X X X X X X X X X X X X X X X</td><td>ner X X X X X X X
t X X X X X X X</td><td>ner XXXXXXXXXXXXXXXXXXXXXXXXXXXXXXXXXXXX</td><td>her X X X X X X X X X X X X X X X X X X X</td><td>ier X X X X X</td><td>er X X X X X</td><td>er X X X X X</td><td>ier X X X X X</td><td>er X X X X X</td></td></td></td> | X X <td>X X<td>x x<td>x x</td><td>ner X</td><td>ner X</td><td>her X X X X X X X X X X X X X X X X X X X</td><td>ner X X X X X X X
t X X X X X X X</td><td>her X X X X X X X X X X X X X X X X X X X</td><td>her X X X X X X X X X X X X X X X X X X X</td><td>ner X X X X X X X
t X X X X X X X</td><td>her XXXXXXXXXXXXXXXXXXXXXXXXXXXXXXXXXXXX</td><td>her X X X X X X X X X X X X X X X X X X X</td><td>ner X X X X X X X X X X X X X X X X X X X</td><td>ner X</td><td>ner X</td><td>her X X X X X X X X X X X X X X X X X X X</td><td>ner X X X X X X
st X X X X X</td><td>ner X X X X X X X
t X X X X X X X</td><td>er X
 X X</td><td>er X</td><td>X X</td><td>herXXXXXXXXXXXXx ementXXXXX</td><td>X X</td><td>ner X X X X X X
t X X X X X X
rement X X X X X</td><td>x x</td><td>X X</td><td>r X X X X X X
X X X X X
ment X X X</td><td>ier X X X X X
X X X X X</td><td>er X X X X X X
X X X X X</td><td>her X X X X X X X X X X X X X X X X X X X</td><td>ner X X X X X X
t X X X X X X</td><td>ier X X X X X X X X X X X X X X X X X X X</td><td>ner X X X X X X X
t X X X X X X X X</td><td>ier X X X X X X X X X X X X X X X X X X X</td><td>ner X X X X X X X
t X X X X X X X</td><td>ner XXXXXXXXXXXXXXXXXXXXXXXXXXXXXXXXXXXX</td><td>her X X X X X X X X X X X X X X X X X X X</td><td>ier X X X X X</td><td>er X X X X X</td><td>er X X X X X</td><td>ier X X X X X</td><td>er X X X X X</td></td></td> | X X <td>x x<td>x x</td><td>ner X
X X</td><td>ner X</td><td>her X X X X X X X X X X X X X X X X X X X</td><td>ner X X X X X X X
t X X X X X X X</td><td>her X X X X X X X X X X X X X X X X X X X</td><td>her X X X X X X X X X X X X X X X X X X X</td><td>ner X X X X X X X
t X X X X X X X</td><td>her XXXXXXXXXXXXXXXXXXXXXXXXXXXXXXXXXXXX</td><td>her X X X X X X X X X X X X X X X X X X X</td><td>ner X X X X X X X X X X X X X X X X X X X</td><td>ner X</td><td>ner X</td><td>her X X X X X X X X X X X X X X X X X X X</td><td>ner X X X X X X
st X X X X X</td><td>ner X X X X X X X
t X X X X X X X</td><td>er X</td><td>er X</td><td>X X</td><td>herXXXXXXXXXXXXx ementXXXXX</td><td>X X</td><td>ner X X X X X X
t X X X X X X
rement X X X X X</td><td>x x
 x x</td><td>X X</td><td>r X X X X X X
X X X X X
ment X X X</td><td>ier X X X X X
X X X X X</td><td>er X X X X X X
X X X X X</td><td>her X X X X X X X X X X X X X X X X X X X</td><td>ner X X X X X X
t X X X X X X</td><td>ier X X X X X X X X X X X X X X X X X X X</td><td>ner X X X X X X X
t X X X X X X X X</td><td>ier X X X X X X X X X X X X X X X X X X X</td><td>ner X X X X X X X
t X X X X X X X</td><td>ner XXXXXXXXXXXXXXXXXXXXXXXXXXXXXXXXXXXX</td><td>her X X X X X X X X X X X X X X X X X X X</td><td>ier X X X X X</td><td>er X X X X X</td><td>er X X X X X</td><td>ier X X X X X</td><td>er X X X X X</td></td> | x x <td>x x</td> <td>ner X</td> <td>ner X</td> <td>her X X X X X X X X X X X X X X X X X X X</td> <td>ner X X X X X X X
t X X X X X X X</td> <td>her X X X X X X X X X X X X X X X X X X X</td> <td>her X X X X X X X X X X X X X X X X X X X</td> <td>ner X X X X X X X
t X X X X X X X</td> <td>her XXXXXXXXXXXXXXXXXXXXXXXXXXXXXXXXXXXX</td> <td>her X X X X X X X X X X X X X X X X X X X</td> <td>ner X X X X X X X X X X X X X X X X X X X</td> <td>ner X</td> <td>ner X</td> <td>her X X X X X X X X X X X X X X X X X X X</td> <td>ner X X X X X X
st X X X X X</td> <td>ner X X X X X X X
t X X X X X X X</td> <td>er X</td> <td>er X
 X X</td> <td>X X</td> <td>herXXXXXXXXXXXXx ementXXXXX</td> <td>X X</td> <td>ner X X X X X X
t X X X X X X
rement X X X X X</td> <td>x x</td> <td>X X</td> <td>r X X X X X X
X X X X X
ment X X X</td> <td>ier X X X X X
X X X X X</td> <td>er X X X X X X
X X X X X</td> <td>her X X X X X X X X X X X X X X X X X X X</td> <td>ner X X X X X X
t X X X X X X</td> <td>ier X X X X X X X X X X X X X X X X X X X</td> <td>ner X X X X X X X
t X X X X X X X X</td> <td>ier X X X X X X X X X X X X X X X X X X X</td> <td>ner X X X X X X X
t X X X X X X X</td> <td>ner XXXXXXXXXXXXXXXXXXXXXXXXXXXXXXXXXXXX</td> <td>her X X X X X X X X X X X X X X X X X X X</td> <td>ier X X X X X</td> <td>er X X X X X</td> <td>er X X X X X</td> <td>ier X X X X X</td> <td>er X X X X X</td> | x | ner X | ner X
 X X X X X | her X X X X X X X X X X X X X X X X X X X | ner X X X X X X X
t X X X X X X X | her X X X X X X X X X X X X X X X X X X X | her X X X X X X X X X X X X X X X X X X X

 | ner X X X X X X X
t X X X X X X X | her XXXXXXXXXXXXXXXXXXXXXXXXXXXXXXXXXXXX | her X X X X X X X X X X X X X X X X X X X

 | ner X X X X X X X X X X X X X X X X X X X
 | ner X | ner X | her X X X X X X X X X X X X X X X X X X X | ner X X X X X X
st X X X X X | ner X X X X X X X
t X X X X X X X

 | er X | er X
 | X X | herXXXXXXXXXXXXx ementXXXXX
 | X X | ner X X X X X X
t X X X X X X
rement X X X X X
 | x x | X
 | r X X X X X X
X X X X X
ment X X X
 | ier X X X X X
X X X X X
 | er X X X X X X
X X X X X | her X X X X X X X X X X X X X X X X X X X | ner X X X X X X
t X X X X X X | ier X X X X X X X X X X X X X X X X X X X
 | ner X X X X X X X
t X X X X X X X X
 | ier X X X X X X X X X X X X X X X X X X X | ner X X X X X X X
t X X X X X X X | ner XXXXXXXXXXXXXXXXXXXXXXXXXXXXXXXXXXXX
 | her X X X X X X X X X X X X X X X X X X X | ier X X X X X | er X X X X X
 | er X X X X X | ier X X X X X | er X X X X X |
| | | X X <td>X X<td>X X<td>X X<td>rner X X X X X X X X X X X X X X X X X X X</td><td>X X<td>X X<td>X X<td>x x<td>x x</td><td>ner X X X X X X X X X X X X X X
 X X</td><td>ner X</td><td>her X X X X X X X X X X X X X X X X X X X</td><td>ner X X X X X X X
t X X X X X X X</td><td>her X X X X X X X X X X X X X X X X X X X</td><td>her X X X X X X X X X X X X X X X X X X X</td><td>ner X X X X X X X
t X X X X X X X</td><td>her XXXXXXXXXXXXXXXXXXXXXXXXXXXXXXXXXXXX</td><td>her X X X X X X X X X X X X X X X X X X X</td><td>ner X X X X X X X X X X X X X X X X X X X</td><td>ner X</td><td>ner X</td><td>her X X X X X X X X X X X X X X X X X X X</td><td>ner X X X X X X
st X X X X X</td><td>ner X X X X X X X
t X X X X X X X</td><td>er X</td><td>er X</td><td>X X</td><td>herXXXXXXXXXXXXx ementXXXXX</td><td>X X</td><td>ner X X X X X X
t X X X X X X
rement X X X X</td><td>x x
x x x x x x x x x x x x</td><td>X X</td><td>r X X X X X
X X X X
ment X X X</td><td>ier X X X X X
X X X X X</td><td>er X X X X X X
X X X X X</td><td>her X X X X X X X X X X X X X X X X X X X</td><td>ner X X X X X X
t X X X X X X</td><td>ier X X X X X X X X X X X X X X X X X X X</td><td>ner X X X X X X X
t X X X X X X X X</td><td>ier X X X X X X X X X X X X X X X X X X X</td><td>ner X X X X X X X
t X X X X X X X</td><td>ner XXXXXXXXXXXXXXXXXXXXXXXXXXXXXXXXXXXX</td><td>her X X X X X X X X X X X X X X X X X X X</td><td>ier X X X X X</td><td>er X X X X X</td><td>er X X X X X</td><td>ier X X X X X</td><td>er X X X X X</td></td></td></td></td></td></td></td>
 | X X <td>X X<td>X X<td>rner X X X X X X X X X X X X X X X X X X X</td><td>X X<td>X X<td>X X<td>x x<td>x x</td><td>ner X</td><td>ner X X X X X X X
 X X</td><td>her X X X X X X X X X X X X X X X X X X X</td><td>ner X X X X X X X
t X X X X X X X</td><td>her X X X X X X X X X X X X X X X X X X X</td><td>her X X X X X X X X X X X X X X X X X X X</td><td>ner X X X X X X X
t X X X X X X X</td><td>her XXXXXXXXXXXXXXXXXXXXXXXXXXXXXXXXXXXX</td><td>her X X X X X X X X X X X X X X X X X X X</td><td>ner X X X X X X X X X X X X X X X X X X X</td><td>ner X</td><td>ner X</td><td>her X X X X X X X X X X X X X X X X X X X</td><td>ner X X X X X X
st X X X X X</td><td>ner X X X X X X X
t X X X X X X X</td><td>er X</td><td>er X</td><td>X X</td><td>herXXXXXXXXXXXXx ementXXXXX</td><td>X X</td><td>ner X X X X X X
t X X X X X X
rement X X X X</td><td>x x</td><td>X X
 X X X X X X X X X X X X X X X X X X</td><td>r X X X X X
X X X X
ment X X X</td><td>ier X X X X X
X X X X X</td><td>er X X X X X X
X X X X X</td><td>her X X X X X X X X X X X X X X X X X X X</td><td>ner X X X X X X
t X X X X X X</td><td>ier X X X X X X X X X X X X X X X X X X X</td><td>ner X X X X X X X
t X X X X X X X X</td><td>ier X X X X X X X X X X X X X X X X X X X</td><td>ner X X X X X X X
t X X X X X X X</td><td>ner XXXXXXXXXXXXXXXXXXXXXXXXXXXXXXXXXXXX</td><td>her X X X X X X X X X X X X X X X X X X X</td><td>ier X X X X X</td><td>er X X X X X</td><td>er X X X X X</td><td>ier X X X X X</td><td>er X X X X X</td></td></td></td></td></td></td> | X X <td>X X<td>rner X X X X X X X X X X X X X X X X X X X</td><td>X X<td>X X<td>X X<td>x x<td>x x</td><td>ner X</td><td>ner X</td><td>her X X X X X X X X X X X X X X X X X X X</td><td>ner X X X X X X X
t X X X X X X X</td><td>her X X X X X X X X X X X X X X X X X X X</td><td>her X X X X X X X X X X X X X X X X X X X</td><td>ner X X X X X X X
t X X X X X X X</td><td>her XXXXXXXXXXXXXXXXXXXXXXXXXXXXXXXXXXXX</td><td>her X X X X X X X X X X X X X X X X X X X</td><td>ner X X X X X X X X X X X X X X X X X X X</td><td>ner X
 X X</td><td>ner X</td><td>her X X X X X X X X X X X X X X X X X X X</td><td>ner X X X X X X
st X X X X X</td><td>ner X X X X X X X
t X X X X X X X</td><td>er X</td><td>er X</td><td>X X</td><td>herXXXXXXXXXXXXx ementXXXXX</td><td>X X</td><td>ner X X X X X X
t X X X X X X
rement X X X X</td><td>x x</td><td>X X</td><td>r X X X X X
X X X X
ment X X X</td><td>ier X X X X X
X X X X X</td><td>er X X X X X X
X X X X X</td><td>her X X X X X X X X X X X X X X X X X X X</td><td>ner X X X X X X
t X X X X X X</td><td>ier X X X X X X X X X X X X X X X X X X X</td><td>ner X X X X X X X
t X X X X X X X X</td><td>ier X X X X X X X X X X X X X X X X X X X</td><td>ner X X X X X X X
t X X X X X X X</td><td>ner XXXXXXXXXXXXXXXXXXXXXXXXXXXXXXXXXXXX</td><td>her X X X X X X X X X X X X X X X X X X X</td><td>ier X X X X X</td><td>er X X X X X</td><td>er X X X X X</td><td>ier X X X X X</td><td>er X X X X X</td></td></td></td></td></td> | X X <td>rner X X X X X X X X X X X X X X X X X X X</td> <td>X X
 X X<td>X X<td>X X<td>x x<td>x x</td><td>ner X</td><td>ner X</td><td>her X X X X X X X X X X X X X X X X X X X</td><td>ner X X X X X X X
t X X X X X X X</td><td>her X X X X X X X X X X X X X X X X X X X</td><td>her X X X X X X X X X X X X X X X X X X X</td><td>ner X X X X X X X
t X X X X X X X</td><td>her XXXXXXXXXXXXXXXXXXXXXXXXXXXXXXXXXXXX</td><td>her X X X X X X X X X X X X X X X X X X X</td><td>ner X X X X X X X X X X X X X X X X X X X</td><td>ner X</td><td>ner X</td><td>her X X X X X X X X X X X X X X X X X X X</td><td>ner X X X X X X
st X X X X X</td><td>ner X X X X X X X
t X X X X X X X</td><td>er X</td><td>er X X X X X X X X
X X</td><td>X X</td><td>herXXXXXXXXXXXXx ementXXXXX</td><td>X X</td><td>ner X X X X X X
t X X X X X X
rement X X X X</td><td>x x</td><td>X X</td><td>r X X X X X
X X X X
ment X X X</td><td>ier X X X X X
X X X X X</td><td>er X X X X X X
X X X X X</td><td>her X X X X X X X X X X X X X X X X X X X</td><td>ner X X X X X X
t X X X X X X</td><td>ier X X X X X X X X X X X X X X X X X X X</td><td>ner X X X X X X X
t X X X X X X X X</td><td>ier X X X X X X X X X X X X X X X X X X X</td><td>ner X X X X X X X
t X X X X X X X</td><td>ner XXXXXXXXXXXXXXXXXXXXXXXXXXXXXXXXXXXX</td><td>her X X X X X X X X X X X X X X X X X X X</td><td>ier X X X X X</td><td>er X X X X X</td><td>er X X X X X</td><td>ier X X X X X</td><td>er X X X X X</td></td></td></td></td> | rner X X X X X X X X X X X X X X X X X X X

 | X X <td>X X<td>X X<td>x x<td>x x</td><td>ner X
 X X</td><td>ner X</td><td>her X X X X X X X X X X X X X X X X X X X</td><td>ner X X X X X X X
t X X X X X X X</td><td>her X X X X X X X X X X X X X X X X X X X</td><td>her X X X X X X X X X X X X X X X X X X X</td><td>ner X X X X X X X
t X X X X X X X</td><td>her XXXXXXXXXXXXXXXXXXXXXXXXXXXXXXXXXXXX</td><td>her X X X X X X X X X X X X X X X X X X X</td><td>ner X X X X X X X X X X X X X X X X X X X</td><td>ner X</td><td>ner X</td><td>her X X X X X X X X X X X X X X X X X X X</td><td>ner X X X X X X
st X X X X X</td><td>ner X X X X X X X
t X X X X X X X</td><td>er X</td><td>er X</td><td>X X</td><td>herXXXXXXXXXXXXx ementXXXXX</td><td>X X</td><td>ner X X X X X X
t X X X X X X
rement X X X X</td><td>x x</td><td>X X
 X X</td><td>r X X X X X
X X X X
ment X X X</td><td>ier X X X X X
X X X X X</td><td>er X X X X X X
X X X X X</td><td>her X X X X X X X X X X X X X X X X X X X</td><td>ner X X X X X X
t X X X X X X</td><td>ier X X X X X X X X X X X X X X X X X X X</td><td>ner X X X X X X X
t X X X X X X X X</td><td>ier X X X X X X X X X X X X X X X X X X X</td><td>ner X X X X X X X
t X X X X X X X</td><td>ner XXXXXXXXXXXXXXXXXXXXXXXXXXXXXXXXXXXX</td><td>her X X X X X X X X X X X X X X X X X X X</td><td>ier X X X X X</td><td>er X X X X X</td><td>er X X X X X</td><td>ier X X X X X</td><td>er X X X X X</td></td></td></td> | X X <td>X X<td>x x<td>x x</td><td>ner X</td><td>ner X</td><td>her X X X X X X X X X X X X X X X X X X X</td><td>ner X X X X X X X
t X X X X X X X</td><td>her X X X X X X X X X X X X X X X X X X X</td><td>her X X X X X X X X X X X X X X X X X X X</td><td>ner X X X X X X X
t X X X X X X X</td><td>her XXXXXXXXXXXXXXXXXXXXXXXXXXXXXXXXXXXX</td><td>her X X X X X X X X X X X X X X X X X X X</td><td>ner X X X X X X X X X X X X X X X X X X X</td><td>ner X</td><td>ner X</td><td>her X X X X X X X X X X X X X X X X X X X</td><td>ner X X X X X X
st X X X X X</td><td>ner X X X X X X X
t X X X X X X X</td><td>er X
 X X</td><td>er X</td><td>X X</td><td>herXXXXXXXXXXXXx ementXXXXX</td><td>X X</td><td>ner X X X X X X
t X X X X X X
rement X X X X</td><td>x x</td><td>X X</td><td>r X X X X X
X X X X
ment X X X</td><td>ier X X X X X
X X X X X</td><td>er X X X X X X
X X X X X</td><td>her X X X X X X X X X X X X X X X X X X X</td><td>ner X X X X X X
t X X X X X X</td><td>ier X X X X X X X X X X X X X X X X X X X</td><td>ner X X X X X X X
t X X X X X X X X</td><td>ier X X X X X X X X X X X X X X X X X X X</td><td>ner X X X X X X X
t X X X X X X X</td><td>ner XXXXXXXXXXXXXXXXXXXXXXXXXXXXXXXXXXXX</td><td>her X X X X X X X X X X X X X X X X X X X</td><td>ier X X X X X</td><td>er X X X X X</td><td>er X X X X X</td><td>ier X X X X X</td><td>er X X X X X</td></td></td> | X X <td>x x<td>x x</td><td>ner X
X X</td><td>ner X</td><td>her X X X X X X X X X X X X X X X X X X X</td><td>ner X X X X X X X
t X X X X X X X</td><td>her X X X X X X X X X X X X X X X X X X X</td><td>her X X X X X X X X X X X X X X X X X X X</td><td>ner X X X X X X X
t X X X X X X X</td><td>her XXXXXXXXXXXXXXXXXXXXXXXXXXXXXXXXXXXX</td><td>her X X X X X X X X X X X X X X X X X X X</td><td>ner X X X X X X X X X X X X X X X X X X X</td><td>ner X</td><td>ner X</td><td>her X X X X X X X X X X X X X X X X X X X</td><td>ner X X X X X X
st X X X X X</td><td>ner X X X X X X X
t X X X X X X X</td><td>er X</td><td>er X</td><td>X X</td><td>herXXXXXXXXXXXXx ementXXXXX</td><td>X X</td><td>ner X X X X X X
t X X X X X X
rement X X X X</td><td>x x
 x x</td><td>X X</td><td>r X X X X X
X X X X
ment X X X</td><td>ier X X X X X
X X X X X</td><td>er X X X X X X
X X X X X</td><td>her X X X X X X X X X X X X X X X X X X X</td><td>ner X X X X X X
t X X X X X X</td><td>ier X X X X X X X X X X X X X X X X X X X</td><td>ner X X X X X X X
t X X X X X X X X</td><td>ier X X X X X X X X X X X X X X X X X X X</td><td>ner X X X X X X X
t X X X X X X X</td><td>ner XXXXXXXXXXXXXXXXXXXXXXXXXXXXXXXXXXXX</td><td>her X X X X X X X X X X X X X X X X X X X</td><td>ier X X X X X</td><td>er X X X X X</td><td>er X X X X X</td><td>ier X X X X X</td><td>er X X X X X</td></td> | x x <td>x x</td> <td>ner X</td> <td>ner X</td> <td>her X X X X X X X X X X X X X X X X X X X</td> <td>ner X X X X X X X
t X X X X X X X</td> <td>her X X X X X X X X X X X X X X X X X X X</td> <td>her X X X X X X X X X X X X X X X X X X X</td> <td>ner X X X X X X X
t X X X X X X X</td> <td>her XXXXXXXXXXXXXXXXXXXXXXXXXXXXXXXXXXXX</td> <td>her X X X X X X X X X X X X X X X X X X X</td> <td>ner X X X X X X X X X X X X X X X X X X X</td> <td>ner X</td> <td>ner X</td> <td>her X X X X X X X X X X X X X X X X X X X</td> <td>ner X X X X X X
st X X X X X</td> <td>ner X X X X X X X
t X X X X X X X</td> <td>er X</td> <td>er X
 X X</td> <td>X X</td> <td>herXXXXXXXXXXXXx ementXXXXX</td> <td>X X</td> <td>ner X X X X X X
t X X X X X X
rement X X X X</td> <td>x x</td> <td>X X</td> <td>r X X X X X
X X X X
ment X X X</td> <td>ier X X X X X
X X X X X</td> <td>er X X X X X X
X X X X X</td> <td>her X X X X X X X X X X X X X X X X X X X</td> <td>ner X X X X X X
t X X X X X X</td> <td>ier X X X X X X X X X X X X X X X X X X X</td> <td>ner X X X X X X X
t X X X X X X X X</td> <td>ier X X X X X X X X X X X X X X X X X X X</td> <td>ner X X X X X X X
t X X X X X X X</td> <td>ner XXXXXXXXXXXXXXXXXXXXXXXXXXXXXXXXXXXX</td> <td>her X X X X X X X X X X X X X X X X X X X</td> <td>ier X X X X X</td> <td>er X X X X X</td> <td>er X X X X X</td> <td>ier X X X X X</td> <td>er X X X X X</td> | x | ner X | ner X
 X X X X X | her X X X X X X X X X X X X X X X X X X X | ner X X X X X X X
t X X X X X X X | her X X X X X X X X X X X X X X X X X X X | her X X X X X X X X X X X X X X X X X X X

 | ner X X X X X X X
t X X X X X X X | her XXXXXXXXXXXXXXXXXXXXXXXXXXXXXXXXXXXX | her X X X X X X X X X X X X X X X X X X X

 | ner X X X X X X X X X X X X X X X X X X X
 | ner X | ner X | her X X X X X X X X X X X X X X X X X X X | ner X X X X X X
st X X X X X | ner X X X X X X X
t X X X X X X X

 | er X | er X
 | X X | herXXXXXXXXXXXXx ementXXXXX
 | X X | ner X X X X X X
t X X X X X X
rement X X X X
 | x x | X
 | r X X X X X
X X X X
ment X X X
 | ier X X X X X
X X X X X
 | er X X X X X X
X X X X X | her X X X X X X X X X X X X X X X X X X X | ner X X X X X X
t X X X X X X | ier X X X X X X X X X X X X X X X X X X X
 | ner X X X X X X X
t X X X X X X X X
 | ier X X X X X X X X X X X X X X X X X X X | ner X X X X X X X
t X X X X X X X | ner XXXXXXXXXXXXXXXXXXXXXXXXXXXXXXXXXXXX
 | her X X X X X X X X X X X X X X X X X X X | ier X X X X X | er X X X X X
 | er X X X X X | ier X X X X X | er X X X X X |
| | | X X <td>X X<td>X X<td>X X<td>rner X X X X X X X X X X X X X X X X X X X</td><td>X X<td>X X<td>X X<td>x x<td>x x</td><td>ner X X X X X X X X X X X X X X
 X X</td><td>ner X</td><td>her X X X X X X X X X X X X X X X X X X X</td><td>ner X X X X X X X
t X X X X X X X</td><td>her X X X X X X X X X X X X X X X X X X X</td><td>her X X X X X X X X X X X X X X X X X X X</td><td>ner X X X X X X X
t X X X X X X X</td><td>her XXXXXXXXXXXXXXXXXXXXXXXXXXXXXXXXXXXX</td><td>her X X X X X X X X X X X X X X X X X X X</td><td>ner X X X X X X X X X X X X X X X X X X X</td><td>ner X</td><td>ner X</td><td>her X X X X X X X X X X X X X X X X X X X</td><td>ner X X X X X X
st X X X X X</td><td>ner X X X X X X X
t X X X X X X X</td><td>er X</td><td>er X</td><td>X X</td><td>herXXXXXXXXXXXXx ementXXXXX</td><td>X X</td><td>ner X X X X X X
t X X X X X X
rement X X X X</td><td>x x
x x x x x x x x x x x x</td><td>X X</td><td>r X X X X X
X X X X
ment X X X</td><td>ier X X X X X
X X X X X</td><td>er X X X X X X
X X X X X</td><td>her X X X X X X X X X X X X X X X X X X X</td><td>ner X X X X X X
t X X X X X X</td><td>ier X X X X X X X X X X X X X X X X X X X</td><td>ner X X X X X X X
t X X X X X X X X</td><td>ier X X X X X X X X X X X X X X X X X X X</td><td>ner X X X X X X X
t X X X X X X X</td><td>ner XXXXXXXXXXXXXXXXXXXXXXXXXXXXXXXXXXXX</td><td>her X X X X X X X X X X X X X X X X X X X</td><td>ier X X X X X</td><td>er X X X X X</td><td>er X X X X X</td><td>ier X X X X X</td><td>er X X X X X</td></td></td></td></td></td></td></td>
 | X X <td>X X<td>X X<td>rner X X X X X X X X X X X X X X X X X X X</td><td>X X<td>X X<td>X X<td>x x<td>x x</td><td>ner X</td><td>ner X X X X X X X
 X X</td><td>her X X X X X X X X X X X X X X X X X X X</td><td>ner X X X X X X X
t X X X X X X X</td><td>her X X X X X X X X X X X X X X X X X X X</td><td>her X X X X X X X X X X X X X X X X X X X</td><td>ner X X X X X X X
t X X X X X X X</td><td>her XXXXXXXXXXXXXXXXXXXXXXXXXXXXXXXXXXXX</td><td>her X X X X X X X X X X X X X X X X X X X</td><td>ner X X X X X X X X X X X X X X X X X X X</td><td>ner X</td><td>ner X</td><td>her X X X X X X X X X X X X X X X X X X X</td><td>ner X X X X X X
st X X X X X</td><td>ner X X X X X X X
t X X X X X X X</td><td>er X</td><td>er X</td><td>X X</td><td>herXXXXXXXXXXXXx ementXXXXX</td><td>X X</td><td>ner X X X X X X
t X X X X X X
rement X X X X</td><td>x x</td><td>X X
 X X X X X X X X X X X X X X X X X X</td><td>r X X X X X
X X X X
ment X X X</td><td>ier X X X X X
X X X X X</td><td>er X X X X X X
X X X X X</td><td>her X X X X X X X X X X X X X X X X X X X</td><td>ner X X X X X X
t X X X X X X</td><td>ier X X X X X X X X X X X X X X X X X X X</td><td>ner X X X X X X X
t X X X X X X X X</td><td>ier X X X X X X X X X X X X X X X X X X X</td><td>ner X X X X X X X
t X X X X X X X</td><td>ner XXXXXXXXXXXXXXXXXXXXXXXXXXXXXXXXXXXX</td><td>her X X X X X X X X X X X X X X X X X X X</td><td>ier X X X X X</td><td>er X X X X X</td><td>er X X X X X</td><td>ier X X X X X</td><td>er X X X X X</td></td></td></td></td></td></td> | X X <td>X X<td>rner X X X X X X X X X X X X X X X X X X X</td><td>X X<td>X X<td>X X<td>x x<td>x x</td><td>ner X</td><td>ner X</td><td>her X X X X X X X X X X X X X X X X X X X</td><td>ner X X X X X X X
t X X X X X X X</td><td>her X X X X X X X X X X X X X X X X X X X</td><td>her X X X X X X X X X X X X X X X X X X X</td><td>ner X X X X X X X
t X X X X X X X</td><td>her XXXXXXXXXXXXXXXXXXXXXXXXXXXXXXXXXXXX</td><td>her X X X X X X X X X X X X X X X X X X X</td><td>ner X X X X X X X X X X X X X X X X X X X</td><td>ner X
 X X</td><td>ner X</td><td>her X X X X X X X X X X X X X X X X X X X</td><td>ner X X X X X X
st X X X X X</td><td>ner X X X X X X X
t X X X X X X X</td><td>er X</td><td>er X</td><td>X X</td><td>herXXXXXXXXXXXXx ementXXXXX</td><td>X X</td><td>ner X X X X X X
t X X X X X X
rement X X X X</td><td>x x</td><td>X X</td><td>r X X X X X
X X X X
ment X X X</td><td>ier X X X X X
X X X X X</td><td>er X X X X X X
X X X X X</td><td>her X X X X X X X X X X X X X X X X X X X</td><td>ner X X X X X X
t X X X X X X</td><td>ier X X X X X X X X X X X X X X X X X X X</td><td>ner X X X X X X X
t X X X X X X X X</td><td>ier X X X X X X X X X X X X X X X X X X X</td><td>ner X X X X X X X
t X X X X X X X</td><td>ner XXXXXXXXXXXXXXXXXXXXXXXXXXXXXXXXXXXX</td><td>her X X X X X X X X X X X X X X X X X X X</td><td>ier X X X X X</td><td>er X X X X X</td><td>er X X X X X</td><td>ier X X X X X</td><td>er X X X X X</td></td></td></td></td></td> | X X <td>rner X X X X X X X X X X X X X X X X X X X</td> <td>X X
 X X<td>X X<td>X X<td>x x<td>x x</td><td>ner X</td><td>ner X</td><td>her X X X X X X X X X X X X X X X X X X X</td><td>ner X X X X X X X
t X X X X X X X</td><td>her X X X X X X X X X X X X X X X X X X X</td><td>her X X X X X X X X X X X X X X X X X X X</td><td>ner X X X X X X X
t X X X X X X X</td><td>her XXXXXXXXXXXXXXXXXXXXXXXXXXXXXXXXXXXX</td><td>her X X X X X X X X X X X X X X X X X X X</td><td>ner X X X X X X X X X X X X X X X X X X X</td><td>ner X</td><td>ner X</td><td>her X X X X X X X X X X X X X X X X X X X</td><td>ner X X X X X X
st X X X X X</td><td>ner X X X X X X X
t X X X X X X X</td><td>er X</td><td>er X X X X X X X X
X X</td><td>X X</td><td>herXXXXXXXXXXXXx ementXXXXX</td><td>X X</td><td>ner X X X X X X
t X X X X X X
rement X X X X</td><td>x x</td><td>X X</td><td>r X X X X X
X X X X
ment X X X</td><td>ier X X X X X
X X X X X</td><td>er X X X X X X
X X X X X</td><td>her X X X X X X X X X X X X X X X X X X X</td><td>ner X X X X X X
t X X X X X X</td><td>ier X X X X X X X X X X X X X X X X X X X</td><td>ner X X X X X X X
t X X X X X X X X</td><td>ier X X X X X X X X X X X X X X X X X X X</td><td>ner X X X X X X X
t X X X X X X X</td><td>ner XXXXXXXXXXXXXXXXXXXXXXXXXXXXXXXXXXXX</td><td>her X X X X X X X X X X X X X X X X X X X</td><td>ier X X X X X</td><td>er X X X X X</td><td>er X X X X X</td><td>ier X X X X X</td><td>er X X X X X</td></td></td></td></td> | rner X X X X X X X X X X X X X X X X X X X

 | X X <td>X X<td>X X<td>x x<td>x x</td><td>ner X
 X X</td><td>ner X</td><td>her X X X X X X X X X X X X X X X X X X X</td><td>ner X X X X X X X
t X X X X X X X</td><td>her X X X X X X X X X X X X X X X X X X X</td><td>her X X X X X X X X X X X X X X X X X X X</td><td>ner X X X X X X X
t X X X X X X X</td><td>her XXXXXXXXXXXXXXXXXXXXXXXXXXXXXXXXXXXX</td><td>her X X X X X X X X X X X X X X X X X X X</td><td>ner X X X X X X X X X X X X X X X X X X X</td><td>ner X</td><td>ner X</td><td>her X X X X X X X X X X X X X X X X X X X</td><td>ner X X X X X X
st X X X X X</td><td>ner X X X X X X X
t X X X X X X X</td><td>er X</td><td>er X</td><td>X X</td><td>herXXXXXXXXXXXXx ementXXXXX</td><td>X X</td><td>ner X X X X X X
t X X X X X X
rement X X X X</td><td>x x</td><td>X X
 X X</td><td>r X X X X X
X X X X
ment X X X</td><td>ier X X X X X
X X X X X</td><td>er X X X X X X
X X X X X</td><td>her X X X X X X X X X X X X X X X X X X X</td><td>ner X X X X X X
t X X X X X X</td><td>ier X X X X X X X X X X X X X X X X X X X</td><td>ner X X X X X X X
t X X X X X X X X</td><td>ier X X X X X X X X X X X X X X X X X X X</td><td>ner X X X X X X X
t X X X X X X X</td><td>ner XXXXXXXXXXXXXXXXXXXXXXXXXXXXXXXXXXXX</td><td>her X X X X X X X X X X X X X X X X X X X</td><td>ier X X X X X</td><td>er X X X X X</td><td>er X X X X X</td><td>ier X X X X X</td><td>er X X X X X</td></td></td></td> | X X <td>X X<td>x x<td>x x</td><td>ner X</td><td>ner X</td><td>her X X X X X X X X X X X X X X X X X X X</td><td>ner X X X X X X X
t X X X X X X X</td><td>her X X X X X X X X X X X X X X X X X X X</td><td>her X X X X X X X X X X X X X X X X X X X</td><td>ner X X X X X X X
t X X X X X X X</td><td>her XXXXXXXXXXXXXXXXXXXXXXXXXXXXXXXXXXXX</td><td>her X X X X X X X X X X X X X X X X X X X</td><td>ner X X X X X X X X X X X X X X X X X X X</td><td>ner X</td><td>ner X</td><td>her X X X X X X X X X X X X X X X X X X X</td><td>ner X X X X X X
st X X X X X</td><td>ner X X X X X X X
t X X X X X X X</td><td>er X
 X X</td><td>er X</td><td>X X</td><td>herXXXXXXXXXXXXx ementXXXXX</td><td>X X</td><td>ner X X X X X X
t X X X X X X
rement X X X X</td><td>x x</td><td>X X</td><td>r X X X X X
X X X X
ment X X X</td><td>ier X X X X X
X X X X X</td><td>er X X X X X X
X X X X X</td><td>her X X X X X X X X X X X X X X X X X X X</td><td>ner X X X X X X
t X X X X X X</td><td>ier X X X X X X X X X X X X X X X X X X X</td><td>ner X X X X X X X
t X X X X X X X X</td><td>ier X X X X X X X X X X X X X X X X X X X</td><td>ner X X X X X X X
t X X X X X X X</td><td>ner XXXXXXXXXXXXXXXXXXXXXXXXXXXXXXXXXXXX</td><td>her X X X X X X X X X X X X X X X X X X X</td><td>ier X X X X X</td><td>er X X X X X</td><td>er X X X X X</td><td>ier X X X X X</td><td>er X X X X X</td></td></td> | X X <td>x x<td>x x</td><td>ner X
X X</td><td>ner X</td><td>her X X X X X X X X X X X X X X X X X X X</td><td>ner X X X X X X X
t X X X X X X X</td><td>her X X X X X X X X X X X X X X X X X X X</td><td>her X X X X X X X X X X X X X X X X X X X</td><td>ner X X X X X X X
t X X X X X X X</td><td>her XXXXXXXXXXXXXXXXXXXXXXXXXXXXXXXXXXXX</td><td>her X X X X X X X X X X X X X X X X X X X</td><td>ner X X X X X X X X X X X X X X X X X X X</td><td>ner X</td><td>ner X</td><td>her X X X X X X X X X X X X X X X X X X X</td><td>ner X X X X X X
st X X X X X</td><td>ner X X X X X X X
t X X X X X X X</td><td>er X</td><td>er X</td><td>X X</td><td>herXXXXXXXXXXXXx ementXXXXX</td><td>X X</td><td>ner X X X X X X
t X X X X X X
rement X X X X</td><td>x x
 x x</td><td>X X</td><td>r X X X X X
X X X X
ment X X X</td><td>ier X X X X X
X X X X X</td><td>er X X X X X X
X X X X X</td><td>her X X X X X X X X X X X X X X X X X X X</td><td>ner X X X X X X
t X X X X X X</td><td>ier X X X X X X X X X X X X X X X X X X X</td><td>ner X X X X X X X
t X X X X X X X X</td><td>ier X X X X X X X X X X X X X X X X X X X</td><td>ner X X X X X X X
t X X X X X X X</td><td>ner XXXXXXXXXXXXXXXXXXXXXXXXXXXXXXXXXXXX</td><td>her X X X X X X X X X X X X X X X X X X X</td><td>ier X X X X X</td><td>er X X X X X</td><td>er X X X X X</td><td>ier X X X X X</td><td>er X X X X X</td></td> | x x <td>x x</td> <td>ner X</td> <td>ner X</td> <td>her X X X X X X X X X X X X X X X X X X X</td> <td>ner X X X X X X X
t X X X X X X X</td> <td>her X X X X X X X X X X X X X X X X X X X</td> <td>her X X X X X X X X X X X X X X X X X X X</td> <td>ner X X X X X X X
t X X X X X X X</td> <td>her XXXXXXXXXXXXXXXXXXXXXXXXXXXXXXXXXXXX</td> <td>her X X X X X X X X X X X X X X X X X X X</td> <td>ner X X X X X X X X X X X X X X X X X X X</td> <td>ner X</td> <td>ner X</td> <td>her X X X X X X X X X X X X X X X X X X X</td> <td>ner X X X X X X
st X X X X X</td> <td>ner X X X X X X X
t X X X X X X X</td> <td>er X</td> <td>er X
 X X</td> <td>X X</td> <td>herXXXXXXXXXXXXx ementXXXXX</td> <td>X X</td> <td>ner X X X X X X
t X X X X X X
rement X X X X</td> <td>x x</td> <td>X X</td> <td>r X X X X X
X X X X
ment X X X</td> <td>ier X X X X X
X X X X X</td> <td>er X X X X X X
X X X X X</td> <td>her X X X X X X X X X X X X X X X X X X X</td> <td>ner X X X X X X
t X X X X X X</td> <td>ier X X X X X X X X X X X X X X X X X X X</td> <td>ner X X X X X X X
t X X X X X X X X</td> <td>ier X X X X X X X X X X X X X X X X X X X</td> <td>ner X X X X X X X
t X X X X X X X</td> <td>ner XXXXXXXXXXXXXXXXXXXXXXXXXXXXXXXXXXXX</td> <td>her X X X X X X X X X X X X X X X X X X X</td> <td>ier X X X X X</td> <td>er X X X X X</td> <td>er X X X X X</td> <td>ier X X X X X</td> <td>er X X X X X</td> | x | ner X | ner X
 X X X X X | her X X X X X X X X X X X X X X X X X X X | ner X X X X X X X
t X X X X X X X | her X X X X X X X X X X X X X X X X X X X | her X X X X X X X X X X X X X X X X X X X

 | ner X X X X X X X
t X X X X X X X | her XXXXXXXXXXXXXXXXXXXXXXXXXXXXXXXXXXXX | her X X X X X X X X X X X X X X X X X X X

 | ner X X X X X X X X X X X X X X X X X X X
 | ner X | ner X | her X X X X X X X X X X X X X X X X X X X | ner X X X X X X
st X X X X X | ner X X X X X X X
t X X X X X X X

 | er X | er X
 | X X | herXXXXXXXXXXXXx ementXXXXX
 | X X | ner X X X X X X
t X X X X X X
rement X X X X
 | x x | X
 | r X X X X X
X X X X
ment X X X
 | ier X X X X X
X X X X X
 | er X X X X X X
X X X X X | her X X X X X X X X X X X X X X X X X X X | ner X X X X X X
t X X X X X X | ier X X X X X X X X X X X X X X X X X X X
 | ner X X X X X X X
t X X X X X X X X
 | ier X X X X X X X X X X X X X X X X X X X | ner X X X X X X X
t X X X X X X X | ner XXXXXXXXXXXXXXXXXXXXXXXXXXXXXXXXXXXX
 | her X X X X X X X X X X X X X X X X X X X | ier X X X X X | er X X X X X
 | er X X X X X | ier X X X X X | er X X X X X |
| | | X X <td>X X<td>X X<td>X X<td>rner X X X X X X X X X X X X X X X X X X X</td><td>X X<td>X X<td>X X<td>x x<td>x x</td><td>ner X X X X X X X X X X X X X X
 X X</td><td>ner X</td><td>her X X X X X X X X X X X X X X X X X X X</td><td>ner X X X X X X X
t X X X X X X X</td><td>her X X X X X X X X X X X X X X X X X X X</td><td>her X X X X X X X X X X X X X X X X X X X</td><td>ner X X X X X X X
t X X X X X X X</td><td>her XXXXXXXXXXXXXXXXXXXXXXXXXXXXXXXXXXXX</td><td>her X X X X X X X X X X X X X X X X X X X</td><td>ner X X X X X X X X X X X X X X X X X X X</td><td>ner X</td><td>ner X</td><td>her X X X X X X X X X X X X X X X X X X X</td><td>ner X X X X X X
st X X X X X</td><td>ner X X X X X X X
t X X X X X X X</td><td>er X</td><td>er X</td><td>X X</td><td>herXXXXXXXXXXXxXXXXXxXXXX</td><td>X X</td><td>ner X X X X X X
t X X X X X X
rement X X X X</td><td>x x
 x x x x x x x x x x x</td><td>X X</td><td>r X X X X X
X X X X
ment X X X</td><td>ier X X X X X
X X X X X</td><td>er X X X X X X
X X X X X</td><td>her X X X X X X X X X X X X X X X X X X X</td><td>ner X X X X X X
t X X X X X X</td><td>ier X X X X X X X X X X X X X X X X X X X</td><td>ner X X X X X X X
t X X X X X X X X</td><td>ier X X X X X X X X X X X X X X X X X X X</td><td>ner X X X X X X X
t X X X X X X X</td><td>ner XXXXXXXXXXXXXXXXXXXXXXXXXXXXXXXXXXXX</td><td>her X X X X X X X X X X X X X X X X X X X</td><td>ier X X X X X</td><td>er X X X X X</td><td>er X X X X X</td><td>ier X X X X X</td><td>er X X X X X</td></td></td></td></td></td></td></td>
 | X X <td>X X<td>X X<td>rner X X X X X X X X X X X X X X X X X X X</td><td>X X<td>X X<td>X X<td>x x<td>x x</td><td>ner X</td><td>ner X X X X X X X
 X X</td><td>her X X X X X X X X X X X X X X X X X X X</td><td>ner X X X X X X X
t X X X X X X X</td><td>her X X X X X X X X X X X X X X X X X X X</td><td>her X X X X X X X X X X X X X X X X X X X</td><td>ner X X X X X X X
t X X X X X X X</td><td>her XXXXXXXXXXXXXXXXXXXXXXXXXXXXXXXXXXXX</td><td>her X X X X X X X X X X X X X X X X X X X</td><td>ner X X X X X X X X X X X X X X X X X X X</td><td>ner X</td><td>ner X</td><td>her X X X X X X X X X X X X X X X X X X X</td><td>ner X X X X X X
st X X X X X</td><td>ner X X X X X X X
t X X X X X X X</td><td>er X</td><td>er X</td><td>X X</td><td>herXXXXXXXXXXXxXXXXXxXXXX</td><td>X X</td><td>ner X X X X X X
t X X X X X X
rement X X X X</td><td>x x</td><td>X X
 X X X X X X X X X X X X X X X X X X</td><td>r X X X X X
X X X X
ment X X X</td><td>ier X X X X X
X X X X X</td><td>er X X X X X X
X X X X X</td><td>her X X X X X X X X X X X X X X X X X X X</td><td>ner X X X X X X
t X X X X X X</td><td>ier X X X X X X X X X X X X X X X X X X X</td><td>ner X X X X X X X
t X X X X X X X X</td><td>ier X X X X X X X X X X X X X X X X X X X</td><td>ner X X X X X X X
t X X X X X X X</td><td>ner XXXXXXXXXXXXXXXXXXXXXXXXXXXXXXXXXXXX</td><td>her X X X X X X X X X X X X X X X X X X X</td><td>ier X X X X X</td><td>er X X X X X</td><td>er X X X X X</td><td>ier X X X X X</td><td>er X X X X X</td></td></td></td></td></td></td> | X X <td>X X<td>rner X X X X X X X X X X X X X X X X X X X</td><td>X X<td>X X<td>X X<td>x x<td>x x</td><td>ner X</td><td>ner X</td><td>her X X X X X X X X X X X X X X X X X X X</td><td>ner X X X X X X X
t X X X X X X X</td><td>her X X X X X X X X X X X X X X X X X X X</td><td>her X X X X X X X X X X X X X X X X X X X</td><td>ner X X X X X X X
t X X X X X X X</td><td>her XXXXXXXXXXXXXXXXXXXXXXXXXXXXXXXXXXXX</td><td>her X X X X X X X X X X X X X X X X X X X</td><td>ner X X X X X X X X X X X X X X X X X X X</td><td>ner X
 X X</td><td>ner X</td><td>her X X X X X X X X X X X X X X X X X X X</td><td>ner X X X X X X
st X X X X X</td><td>ner X X X X X X X
t X X X X X X X</td><td>er X</td><td>er X</td><td>X X</td><td>herXXXXXXXXXXXxXXXXXxXXXX</td><td>X X</td><td>ner X X X X X X
t X X X X X X
rement X X X X</td><td>x x</td><td>X X</td><td>r X X X X X
X X X X
ment X X X</td><td>ier X X X X X
X X X X X</td><td>er X X X X X X
X X X X X</td><td>her X X X X X X X X X X X X X X X X X X X</td><td>ner X X X X X X
t X X X X X X</td><td>ier X X X X X X X X X X X X X X X X X X X</td><td>ner X X X X X X X
t X X X X X X X X</td><td>ier X X X X X X X X X X X X X X X X X X X</td><td>ner X X X X X X X
t X X X X X X X</td><td>ner XXXXXXXXXXXXXXXXXXXXXXXXXXXXXXXXXXXX</td><td>her X X X X X X X X X X X X X X X X X X X</td><td>ier X X X X X</td><td>er X X X X X</td><td>er X X X X X</td><td>ier X X X X X</td><td>er X X X X X</td></td></td></td></td></td> | X X <td>rner X X X X X X X X X X X X X X X X X X X</td> <td>X X
 X X<td>X X<td>X X<td>x x<td>x x</td><td>ner X</td><td>ner X</td><td>her X X X X X X X X X X X X X X X X X X X</td><td>ner X X X X X X X
t X X X X X X X</td><td>her X X X X X X X X X X X X X X X X X X X</td><td>her X X X X X X X X X X X X X X X X X X X</td><td>ner X X X X X X X
t X X X X X X X</td><td>her XXXXXXXXXXXXXXXXXXXXXXXXXXXXXXXXXXXX</td><td>her X X X X X X X X X X X X X X X X X X X</td><td>ner X X X X X X X X X X X X X X X X X X X</td><td>ner X</td><td>ner X</td><td>her X X X X X X X X X X X X X X X X X X X</td><td>ner X X X X X X
st X X X X X</td><td>ner X X X X X X X
t X X X X X X X</td><td>er X</td><td>er X X X X X X X X
X X</td><td>X X</td><td>herXXXXXXXXXXXxXXXXXxXXXX</td><td>X X</td><td>ner X X X X X X
t X X X X X X
rement X X X X</td><td>x x</td><td>X X</td><td>r X X X X X
X X X X
ment X X X</td><td>ier X X X X X
X X X X X</td><td>er X X X X X X
X X X X X</td><td>her X X X X X X X X X X X X X X X X X X X</td><td>ner X X X X X X
t X X X X X X</td><td>ier X X X X X X X X X X X X X X X X X X X</td><td>ner X X X X X X X
t X X X X X X X X</td><td>ier X X X X X X X X X X X X X X X X X X X</td><td>ner X X X X X X X
t X X X X X X X</td><td>ner XXXXXXXXXXXXXXXXXXXXXXXXXXXXXXXXXXXX</td><td>her X X X X X X X X X X X X X X X X X X X</td><td>ier X X X X X</td><td>er X X X X X</td><td>er X X X X X</td><td>ier X X X X X</td><td>er X X X X X</td></td></td></td></td> | rner X X X X X X X X X X X X X X X X X X X

 | X X <td>X X<td>X X<td>x x<td>x x</td><td>ner X
 X X</td><td>ner X</td><td>her X X X X X X X X X X X X X X X X X X X</td><td>ner X X X X X X X
t X X X X X X X</td><td>her X X X X X X X X X X X X X X X X X X X</td><td>her X X X X X X X X X X X X X X X X X X X</td><td>ner X X X X X X X
t X X X X X X X</td><td>her XXXXXXXXXXXXXXXXXXXXXXXXXXXXXXXXXXXX</td><td>her X X X X X X X X X X X X X X X X X X X</td><td>ner X X X X X X X X X X X X X X X X X X X</td><td>ner X</td><td>ner X</td><td>her X X X X X X X X X X X X X X X X X X X</td><td>ner X X X X X X
st X X X X X</td><td>ner X X X X X X X
t X X X X X X X</td><td>er X</td><td>er X</td><td>X X</td><td>herXXXXXXXXXXXxXXXXXxXXXX</td><td>X X</td><td>ner X X X X X X
t X X X X X X
rement X X X X</td><td>x x</td><td>X X
 X X</td><td>r X X X X X
X X X X
ment X X X</td><td>ier X X X X X
X X X X X</td><td>er X X X X X X
X X X X X</td><td>her X X X X X X X X X X X X X X X X X X X</td><td>ner X X X X X X
t X X X X X X</td><td>ier X X X X X X X X X X X X X X X X X X X</td><td>ner X X X X X X X
t X X X X X X X X</td><td>ier X X X X X X X X X X X X X X X X X X X</td><td>ner X X X X X X X
t X X X X X X X</td><td>ner XXXXXXXXXXXXXXXXXXXXXXXXXXXXXXXXXXXX</td><td>her X X X X X X X X X X X X X X X X X X X</td><td>ier X X X X X</td><td>er X X X X X</td><td>er X X X X X</td><td>ier X X X X X</td><td>er X X X X X</td></td></td></td> | X X <td>X X<td>x x<td>x x</td><td>ner X</td><td>ner X</td><td>her X X X X X X X X X X X X X X X X X X X</td><td>ner X X X X X X X
t X X X X X X X</td><td>her X X X X X X X X X X X X X X X X X X X</td><td>her X X X X X X X X X X X X X X X X X X X</td><td>ner X X X X X X X
t X X X X X X X</td><td>her XXXXXXXXXXXXXXXXXXXXXXXXXXXXXXXXXXXX</td><td>her X X X X X X X X X X X X X X X X X X X</td><td>ner X X X X X X X X X X X X X X X X X X X</td><td>ner X</td><td>ner X</td><td>her X X X X X X X X X X X X X X X X X X X</td><td>ner X X X X X X
st X X X X X</td><td>ner X X X X X X X
t X X X X X X X</td><td>er X
 X X</td><td>er X</td><td>X X</td><td>herXXXXXXXXXXXxXXXXXxXXXX</td><td>X X</td><td>ner X X X X X X
t X X X X X X
rement X X X X</td><td>x x</td><td>X X</td><td>r X X X X X
X X X X
ment X X X</td><td>ier X X X X X
X X X X X</td><td>er X X X X X X
X X X X X</td><td>her X X X X X X X X X X X X X X X X X X X</td><td>ner X X X X X X
t X X X X X X</td><td>ier X X X X X X X X X X X X X X X X X X X</td><td>ner X X X X X X X
t X X X X X X X X</td><td>ier X X X X X X X X X X X X X X X X X X X</td><td>ner X X X X X X X
t X X X X X X X</td><td>ner XXXXXXXXXXXXXXXXXXXXXXXXXXXXXXXXXXXX</td><td>her X X X X X X X X X X X X X X X X X X X</td><td>ier X X X X X</td><td>er X X X X X</td><td>er X X X X X</td><td>ier X X X X X</td><td>er X X X X X</td></td></td> | X X <td>x x<td>x x</td><td>ner X
X X</td><td>ner X</td><td>her X X X X X X X X X X X X X X X X X X X</td><td>ner X X X X X X X
t X X X X X X X</td><td>her X X X X X X X X X X X X X X X X X X X</td><td>her X X X X X X X X X X X X X X X X X X X</td><td>ner X X X X X X X
t X X X X X X X</td><td>her XXXXXXXXXXXXXXXXXXXXXXXXXXXXXXXXXXXX</td><td>her X X X X X X X X X X X X X X X X X X X</td><td>ner X X X X X X X X X X X X X X X X X X X</td><td>ner X</td><td>ner X</td><td>her X X X X X X X X X X X X X X X X X X X</td><td>ner X X X X X X
st X X X X X</td><td>ner X X X X X X X
t X X X X X X X</td><td>er X</td><td>er X</td><td>X X</td><td>herXXXXXXXXXXXxXXXXXxXXXX</td><td>X X</td><td>ner X X X X X X
t X X X X X X
rement X X X X</td><td>x x
 x x</td><td>X X</td><td>r X X X X X
X X X X
ment X X X</td><td>ier X X X X X
X X X X X</td><td>er X X X X X X
X X X X X</td><td>her X X X X X X X X X X X X X X X X X X X</td><td>ner X X X X X X
t X X X X X X</td><td>ier X X X X X X X X X X X X X X X X X X X</td><td>ner X X X X X X X
t X X X X X X X X</td><td>ier X X X X X X X X X X X X X X X X X X X</td><td>ner X X X X X X X
t X X X X X X X</td><td>ner XXXXXXXXXXXXXXXXXXXXXXXXXXXXXXXXXXXX</td><td>her X X X X X X X X X X X X X X X X X X X</td><td>ier X X X X X</td><td>er X X X X X</td><td>er X X X X X</td><td>ier X X X X X</td><td>er X X X X X</td></td> | x x <td>x x</td> <td>ner X</td> <td>ner X</td> <td>her X X X X X X X X X X X X X X X X X X X</td> <td>ner X X X X X X X
t X X X X X X X</td> <td>her X X X X X X X X X X X X X X X X X X X</td> <td>her X X X X X X X X X X X X X X X X X X X</td> <td>ner X X X X X X X
t X X X X X X X</td> <td>her XXXXXXXXXXXXXXXXXXXXXXXXXXXXXXXXXXXX</td> <td>her X X X X X X X X X X X X X X X X X X X</td> <td>ner X X X X X X X X X X X X X X X X X X X</td> <td>ner X</td> <td>ner X</td> <td>her X X X X X X X X X X X X X X X X X X X</td> <td>ner X X X X X X
st X X X X X</td> <td>ner X X X X X X X
t X X X X X X X</td> <td>er X</td> <td>er X
 X X</td> <td>X X</td> <td>herXXXXXXXXXXXxXXXXXxXXXX</td> <td>X X</td> <td>ner X X X X X X
t X X X X X X
rement X X X X</td> <td>x x</td> <td>X X</td> <td>r X X X X X
X X X X
ment X X X</td> <td>ier X X X X X
X X X X X</td> <td>er X X X X X X
X X X X X</td> <td>her X X X X X X X X X X X X X X X X X X X</td> <td>ner X X X X X X
t X X X X X X</td> <td>ier X X X X X X X X X X X X X X X X X X X</td> <td>ner X X X X X X X
t X X X X X X X X</td> <td>ier X X X X X X X X X X X X X X X X X X X</td> <td>ner X X X X X X X
t X X X X X X X</td> <td>ner XXXXXXXXXXXXXXXXXXXXXXXXXXXXXXXXXXXX</td> <td>her X X X X X X X X X X X X X X X X X X X</td> <td>ier X X X X X</td> <td>er X X X X X</td> <td>er X X X X X</td> <td>ier X X X X X</td> <td>er X X X X X</td> | x | ner X | ner X
 X X X X X | her X X X X X X X X X X X X X X X X X X X | ner X X X X X X X
t X X X X X X X | her X X X X X X X X X X X X X X X X X X X | her X X X X X X X X X X X X X X X X X X X

 | ner X X X X X X X
t X X X X X X X | her XXXXXXXXXXXXXXXXXXXXXXXXXXXXXXXXXXXX | her X X X X X X X X X X X X X X X X X X X

 | ner X X X X X X X X X X X X X X X X X X X
 | ner X | ner X | her X X X X X X X X X X X X X X X X X X X | ner X X X X X X
st X X X X X | ner X X X X X X X
t X X X X X X X

 | er X | er X
 | X X | herXXXXXXXXXXXxXXXXXxXXXX
 | X X | ner X X X X X X
t X X X X X X
rement X X X X
 | x x | X
 | r X X X X X
X X X X
ment X X X
 | ier X X X X X
X X X X X
 | er X X X X X X
X X X X X | her X X X X X X X X X X X X X X X X X X X | ner X X X X X X
t X X X X X X | ier X X X X X X X X X X X X X X X X X X X
 | ner X X X X X X X
t X X X X X X X X
 | ier X X X X X X X X X X X X X X X X X X X | ner X X X X X X X
t X X X X X X X | ner XXXXXXXXXXXXXXXXXXXXXXXXXXXXXXXXXXXX
 | her X X X X X X X X X X X X X X X X X X X | ier X X X X X | er X X X X X
 | er X X X X X | ier X X X X X | er X X X X X |
| | | X X <td>X X<td>X X<td>X X<td>rner X X X X X X X X X X X X X X X X X X X</td><td>X X<td>X X<td>X X<td>x x<td>x x</td><td>ner X X X X X X X X X X X X X X
 X X</td><td>ner X</td><td>her X X X X X X X X X X X X X X X X X X X</td><td>ner X X X X X X X
t X X X X X X X</td><td>her X X X X X X X X X X X X X X X X X X X</td><td>her X X X X X X X X X X X X X X X X X X X</td><td>ner X X X X X X X
t X X X X X X X</td><td>her XXXXXXXXXXXXXXXXXXXXXXXXXXXXXXXXXXXX</td><td>her X X X X X X X X X X X X X X X X X X X</td><td>ner X X X X X X X X X X X X X X X X X X X</td><td>ner X</td><td>ner X</td><td>her X X X X X X X X X X X X X X X X X X X</td><td>ner X X X X X X
st X X X X X</td><td>ner X X X X X X X
t X X X X X X X</td><td>er X</td><td>er X</td><td>X X</td><td>herXXXXXXXXXXXxXXXXXxXXXX</td><td>X X</td><td>ner X X X X X X
t X X X X X X
rement X X X X</td><td>x x
 x x x x x x x x x x x</td><td>X X</td><td>r X X X X X
X X X X
ment X X X</td><td>ier X X X X X
X X X X X</td><td>er X X X X X X
X X X X X</td><td>her X X X X X X X X X X X X X X X X X X X</td><td>ner X X X X X X
t X X X X X X</td><td>ier X X X X X X X X X X X X X X X X X X X</td><td>ner X X X X X X X
t X X X X X X X X</td><td>ier X X X X X X X X X X X X X X X X X X X</td><td>ner X X X X X X X
t X X X X X X X</td><td>her X X X X X X X X X X X X X X X X X X X</td><td>her X X X X X X X X X X X X X X X X X X X</td><td>ier X X X X X</td><td>er X X X X X</td><td>er X X X X X</td><td>ier X X X X X</td><td>er X X X X X</td></td></td></td></td></td></td></td>
 | X X <td>X X<td>X X<td>rner X X X X X X X X X X X X X X X X X X X</td><td>X X<td>X X<td>X X<td>x x<td>x x</td><td>ner X</td><td>ner X X X X X X X
 X X</td><td>her X X X X X X X X X X X X X X X X X X X</td><td>ner X X X X X X X
t X X X X X X X</td><td>her X X X X X X X X X X X X X X X X X X X</td><td>her X X X X X X X X X X X X X X X X X X X</td><td>ner X X X X X X X
t X X X X X X X</td><td>her XXXXXXXXXXXXXXXXXXXXXXXXXXXXXXXXXXXX</td><td>her X X X X X X X X X X X X X X X X X X X</td><td>ner X X X X X X X X X X X X X X X X X X X</td><td>ner X</td><td>ner X</td><td>her X X X X X X X X X X X X X X X X X X X</td><td>ner X X X X X X
st X X X X X</td><td>ner X X X X X X X
t X X X X X X X</td><td>er X</td><td>er X</td><td>X X</td><td>herXXXXXXXXXXXxXXXXXxXXXX</td><td>X X</td><td>ner X X X X X X
t X X X X X X
rement X X X X</td><td>x x</td><td>X X
 X X X X X X X X X X X X X X X X X X</td><td>r X X X X X
X X X X
ment X X X</td><td>ier X X X X X
X X X X X</td><td>er X X X X X X
X X X X X</td><td>her X X X X X X X X X X X X X X X X X X X</td><td>ner X X X X X X
t X X X X X X</td><td>ier X X X X X X X X X X X X X X X X X X X</td><td>ner X X X X X X X
t X X X X X X X X</td><td>ier X X X X X X X X X X X X X X X X X X X</td><td>ner X X X X X X X
t X X X X X X X</td><td>her X X X X X X X X X X X X X X X X X X X</td><td>her X X X X X X X X X X X X X X X X X X X</td><td>ier X X X X X</td><td>er X X X X X</td><td>er X X X X X</td><td>ier X X X X X</td><td>er X X X X X</td></td></td></td></td></td></td> | X X <td>X X<td>rner X X X X X X X X X X X X X X X X X X X</td><td>X X<td>X X<td>X X<td>x x<td>x x</td><td>ner X</td><td>ner X</td><td>her X X X X X X X X X X X X X X X X X X X</td><td>ner X X X X X X X
t X X X X X X X</td><td>her X X X X X X X X X X X X X X X X X X X</td><td>her X X X X X X X X X X X X X X X X X X X</td><td>ner X X X X X X X
t X X X X X X X</td><td>her XXXXXXXXXXXXXXXXXXXXXXXXXXXXXXXXXXXX</td><td>her X X X X X X X X X X X X X X X X X X X</td><td>ner X X X X X X X X X X X X X X X X X X X</td><td>ner X
 X X</td><td>ner X</td><td>her X X X X X X X X X X X X X X X X X X X</td><td>ner X X X X X X
st X X X X X</td><td>ner X X X X X X X
t X X X X X X X</td><td>er X</td><td>er X</td><td>X X</td><td>herXXXXXXXXXXXxXXXXXxXXXX</td><td>X X</td><td>ner X X X X X X
t X X X X X X
rement X X X X</td><td>x x</td><td>X X</td><td>r X X X X X
X X X X
ment X X X</td><td>ier X X X X X
X X X X X</td><td>er X X X X X X
X X X X X</td><td>her X X X X X X X X X X X X X X X X X X X</td><td>ner X X X X X X
t X X X X X X</td><td>ier X X X X X X X X X X X X X X X X X X X</td><td>ner X X X X X X X
t X X X X X X X X</td><td>ier X X X X X X X X X X X X X X X X X X X</td><td>ner X X X X X X X
t X X X X X X X</td><td>her X X X X X X X X X X X X X X X X X X X</td><td>her X X X X X X X X X X X X X X X X X X X</td><td>ier X X X X X</td><td>er X X X X X</td><td>er X X X X X</td><td>ier X X X X X</td><td>er X X X X X</td></td></td></td></td></td> | X X <td>rner X X X X X X X X X X X X X X X X X X X</td> <td>X X
 X X<td>X X<td>X X<td>x x<td>x x</td><td>ner X</td><td>ner X</td><td>her X X X X X X X X X X X X X X X X X X X</td><td>ner X X X X X X X
t X X X X X X X</td><td>her X X X X X X X X X X X X X X X X X X X</td><td>her X X X X X X X X X X X X X X X X X X X</td><td>ner X X X X X X X
t X X X X X X X</td><td>her XXXXXXXXXXXXXXXXXXXXXXXXXXXXXXXXXXXX</td><td>her X X X X X X X X X X X X X X X X X X X</td><td>ner X X X X X X X X X X X X X X X X X X X</td><td>ner X</td><td>ner X</td><td>her X X X X X X X X X X X X X X X X X X X</td><td>ner X X X X X X
st X X X X X</td><td>ner X X X X X X X
t X X X X X X X</td><td>er X</td><td>er X X X X X X X X
X X</td><td>X X</td><td>herXXXXXXXXXXXxXXXXXxXXXX</td><td>X X</td><td>ner X X X X X X
t X X X X X X
rement X X X X</td><td>x x</td><td>X X</td><td>r X X X X X
X X X X
ment X X X</td><td>ier X X X X X
X X X X X</td><td>er X X X X X X
X X X X X</td><td>her X X X X X X X X X X X X X X X X X X X</td><td>ner X X X X X X
t X X X X X X</td><td>ier X X X X X X X X X X X X X X X X X X X</td><td>ner X X X X X X X
t X X X X X X X X</td><td>ier X X X X X X X X X X X X X X X X X X X</td><td>ner X X X X X X X
t X X X X X X X</td><td>her X X X X X X X X X X X X X X X X X X X</td><td>her X X X X X X X X X X X X X X X X X X X</td><td>ier X X X X X</td><td>er X X X X X</td><td>er X X X X X</td><td>ier X X X X X</td><td>er X X X X X</td></td></td></td></td> | rner X X X X X X X X X X X X X X X X X X X

 | X X <td>X X<td>X X<td>x x<td>x x</td><td>ner X
 X X</td><td>ner X</td><td>her X X X X X X X X X X X X X X X X X X X</td><td>ner X X X X X X X
t X X X X X X X</td><td>her X X X X X X X X X X X X X X X X X X X</td><td>her X X X X X X X X X X X X X X X X X X X</td><td>ner X X X X X X X
t X X X X X X X</td><td>her XXXXXXXXXXXXXXXXXXXXXXXXXXXXXXXXXXXX</td><td>her X X X X X X X X X X X X X X X X X X X</td><td>ner X X X X X X X X X X X X X X X X X X X</td><td>ner X</td><td>ner X</td><td>her X X X X X X X X X X X X X X X X X X X</td><td>ner X X X X X X
st X X X X X</td><td>ner X X X X X X X
t X X X X X X X</td><td>er X</td><td>er X</td><td>X X</td><td>herXXXXXXXXXXXxXXXXXxXXXX</td><td>X X</td><td>ner X X X X X X
t X X X X X X
rement X X X X</td><td>x x</td><td>X X
 X X</td><td>r X X X X X
X X X X
ment X X X</td><td>ier X X X X X
X X X X X</td><td>er X X X X X X
X X X X X</td><td>her X X X X X X X X X X X X X X X X X X X</td><td>ner X X X X X X
t X X X X X X</td><td>ier X X X X X X X X X X X X X X X X X X X</td><td>ner X X X X X X X
t X X X X X X X X</td><td>ier X X X X X X X X X X X X X X X X X X X</td><td>ner X X X X X X X
t X X X X X X X</td><td>her X X X X X X X X X X X X X X X X X X X</td><td>her X X X X X X X X X X X X X X X X X X X</td><td>ier X X X X X</td><td>er X X X X X</td><td>er X X X X X</td><td>ier X X X X X</td><td>er X X X X X</td></td></td></td> | X X <td>X X<td>x x<td>x x</td><td>ner X</td><td>ner X</td><td>her X X X X X X X X X X X X X X X X X X X</td><td>ner X X X X X X X
t X X X X X X X</td><td>her X X X X X X X X X X X X X X X X X X X</td><td>her X X X X X X X X X X X X X X X X X X X</td><td>ner X X X X X X X
t X X X X X X X</td><td>her XXXXXXXXXXXXXXXXXXXXXXXXXXXXXXXXXXXX</td><td>her X X X X X X X X X X X X X X X X X X X</td><td>ner X X X X X X X X X X X X X X X X X X X</td><td>ner X</td><td>ner X</td><td>her X X X X X X X X X X X X X X X X X X X</td><td>ner X X X X X X
st X X X X X</td><td>ner X X X X X X X
t X X X X X X X</td><td>er X
 X X</td><td>er X</td><td>X X</td><td>herXXXXXXXXXXXxXXXXXxXXXX</td><td>X X</td><td>ner X X X X X X
t X X X X X X
rement X X X X</td><td>x x</td><td>X X</td><td>r X X X X X
X X X X
ment X X X</td><td>ier X X X X X
X X X X X</td><td>er X X X X X X
X X X X X</td><td>her X X X X X X X X X X X X X X X X X X X</td><td>ner X X X X X X
t X X X X X X</td><td>ier X X X X X X X X X X X X X X X X X X X</td><td>ner X X X X X X X
t X X X X X X X X</td><td>ier X X X X X X X X X X X X X X X X X X X</td><td>ner X X X X X X X
t X X X X X X X</td><td>her X X X X X X X X X X X X X X X X X X X</td><td>her X X X X X X X X X X X X X X X X X X X</td><td>ier X X X X X</td><td>er X X X X X</td><td>er X X X X X</td><td>ier X X X X X</td><td>er X X X X X</td></td></td> | X X <td>x x<td>x x</td><td>ner X
X X</td><td>ner X</td><td>her X X X X X X X X X X X X X X X X X X X</td><td>ner X X X X X X X
t X X X X X X X</td><td>her X X X X X X X X X X X X X X X X X X X</td><td>her X X X X X X X X X X X X X X X X X X X</td><td>ner X X X X X X X
t X X X X X X X</td><td>her XXXXXXXXXXXXXXXXXXXXXXXXXXXXXXXXXXXX</td><td>her X X X X X X X X X X X X X X X X X X X</td><td>ner X X X X X X X X X X X X X X X X X X X</td><td>ner X</td><td>ner X</td><td>her X X X X X X X X X X X X X X X X X X X</td><td>ner X X X X X X
st X X X X X</td><td>ner X X X X X X X
t X X X X X X X</td><td>er X</td><td>er X</td><td>X X</td><td>herXXXXXXXXXXXxXXXXXxXXXX</td><td>X X</td><td>ner X X X X X X
t X X X X X X
rement X X X X</td><td>x x
 x x</td><td>X X</td><td>r X X X X X
X X X X
ment X X X</td><td>ier X X X X X
X X X X X</td><td>er X X X X X X
X X X X X</td><td>her X X X X X X X X X X X X X X X X X X X</td><td>ner X X X X X X
t X X X X X X</td><td>ier X X X X X X X X X X X X X X X X X X X</td><td>ner X X X X X X X
t X X X X X X X X</td><td>ier X X X X X X X X X X X X X X X X X X X</td><td>ner X X X X X X X
t X X X X X X X</td><td>her X X X X X X X X X X X X X X X X X X X</td><td>her X X X X X X X X X X X X X X X X X X X</td><td>ier X X X X X</td><td>er X X X X X</td><td>er X X X X X</td><td>ier X X X X X</td><td>er X X X X X</td></td> | x x <td>x x</td> <td>ner X</td> <td>ner X</td> <td>her X X X X X X X X X X X X X X X X X X X</td> <td>ner X X X X X X X
t X X X X X X X</td> <td>her X X X X X X X X X X X X X X X X X X X</td> <td>her X X X X X X X X X X X X X X X X X X X</td> <td>ner X X X X X X X
t X X X X X X X</td> <td>her XXXXXXXXXXXXXXXXXXXXXXXXXXXXXXXXXXXX</td> <td>her X X X X X X X X X X X X X X X X X X X</td> <td>ner X X X X X X X X X X X X X X X X X X X</td> <td>ner X</td> <td>ner X</td> <td>her X X X X X X X X X X X X X X X X X X X</td> <td>ner X X X X X X
st X X X X X</td> <td>ner X X X X X X X
t X X X X X X X</td> <td>er X</td> <td>er X
 X X</td> <td>X X</td> <td>herXXXXXXXXXXXxXXXXXxXXXX</td> <td>X X</td> <td>ner X X X X X X
t X X X X X X
rement X X X X</td> <td>x x</td> <td>X X</td> <td>r X X X X X
X X X X
ment X X X</td> <td>ier X X X X X
X X X X X</td> <td>er X X X X X X
X X X X X</td> <td>her X X X X X X X X X X X X X X X X X X X</td> <td>ner X X X X X X
t X X X X X X</td> <td>ier X X X X X X X X X X X X X X X X X X X</td> <td>ner X X X X X X X
t X X X X X X X X</td> <td>ier X X X X X X X X X X X X X X X X X X X</td> <td>ner X X X X X X X
t X X X X X X X</td> <td>her X X X X X X X X X X X X X X X X X X X</td> <td>her X X X X X X X X X X X X X X X X X X X</td> <td>ier X X X X X</td> <td>er X X X X X</td> <td>er X X X X X</td> <td>ier X X X X X</td> <td>er X X X X X</td> | x | ner X | ner X
 X X X X X | her X X X X X X X X X X X X X X X X X X X | ner X X X X X X X
t X X X X X X X | her X X X X X X X X X X X X X X X X X X X | her X X X X X X X X X X X X X X X X X X X

 | ner X X X X X X X
t X X X X X X X | her XXXXXXXXXXXXXXXXXXXXXXXXXXXXXXXXXXXX | her X X X X X X X X X X X X X X X X X X X

 | ner X X X X X X X X X X X X X X X X X X X
 | ner X | ner X | her X X X X X X X X X X X X X X X X X X X | ner X X X X X X
st X X X X X | ner X X X X X X X
t X X X X X X X

 | er X | er X
 | X X | herXXXXXXXXXXXxXXXXXxXXXX
 | X X | ner X X X X X X
t X X X X X X
rement X X X X
 | x x | X
 | r X X X X X
X X X X
ment X X X
 | ier X X X X X
X X X X X
 | er X X X X X X
X X X X X | her X X X X X X X X X X X X X X X X X X X | ner X X X X X X
t X X X X X X | ier X X X X X X X X X X X X X X X X X X X
 | ner X X X X X X X
t X X X X X X X X
 | ier X X X X X X X X X X X X X X X X X X X | ner X X X X X X X
t X X X X X X X | her X X X X X X X X X X X X X X X X X X X
 | her X X X X X X X X X X X X X X X X X X X | ier X X X X X | er X X X X X
 | er X X X X X | ier X X X X X | er X X X X X |
| | | X X <td>X X<td>X X<td>X X<td>rner X X X X X X X X X X X X X X X X X X X</td><td>X X<td>X X<td>X X<td>x x<td>x x</td><td>ner X X X X X X X X X X X X X X
 X X</td><td>ner X</td><td>her X X X X X X X X X X X X X X X X X X X</td><td>ner X X X X X X X
t X X X X X X X</td><td>her X X X X X X X X X X X X X X X X X X X</td><td>her X X X X X X X X X X X X X X X X X X X</td><td>ner X X X X X X X
t X X X X X X X</td><td>her XXXXXXXXXXXXXXXXXXXXXXXXXXXXXXXXXXXX</td><td>her X X X X X X X X X X X X X X X X X X X</td><td>ner X X X X X X X X X X X X X X X X X X X</td><td>ner X</td><td>ner X</td><td>her X X X X X X X X X X X X X X X X X X X</td><td>ner X X X X X X
st X X X X X</td><td>ner X X X X X X X
t X X X X X X X</td><td>er X</td><td>er X</td><td>X X</td><td>herXXXXXXXXXXXxXXXXXxXXXX</td><td>X X</td><td>ner X X X X X X
t X X X X X X
rement X X X X</td><td>x x
 x x x x x x x x x x x</td><td>X X</td><td>r X X X X X
X X X X
ment X X X</td><td>ier X X X X X
X X X X X</td><td>er X X X X X X
X X X X X</td><td>her X X X X X X X X X X X X X X X X X X X</td><td>ner X X X X X X
t X X X X X X</td><td>ier X X X X X X X X X X X X X X X X X X X</td><td>ner X X X X X X X
t X X X X X X X X</td><td>ier X X X X X X X X X X X X X X X X X X X</td><td>ner X X X X X X X
t X X X X X X X</td><td>her X X X X X X X X X X X X X X X X X X X</td><td>her X X X X X X X X X X X X X X X X X X X</td><td>ier X X X X X</td><td>er X X X X X</td><td>er X X X X X</td><td>ier X X X X X</td><td>er X X X X X</td></td></td></td></td></td></td></td>
 | X X <td>X X<td>X X<td>rner X X X X X X X X X X X X X X X X X X X</td><td>X X<td>X X<td>X X<td>x x<td>x x</td><td>ner X</td><td>ner X X X X X X X
 X X</td><td>her X X X X X X X X X X X X X X X X X X X</td><td>ner X X X X X X X
t X X X X X X X</td><td>her X X X X X X X X X X X X X X X X X X X</td><td>her X X X X X X X X X X X X X X X X X X X</td><td>ner X X X X X X X
t X X X X X X X</td><td>her XXXXXXXXXXXXXXXXXXXXXXXXXXXXXXXXXXXX</td><td>her X X X X X X X X X X X X X X X X X X X</td><td>ner X X X X X X X X X X X X X X X X X X X</td><td>ner X</td><td>ner X</td><td>her X X X X X X X X X X X X X X X X X X X</td><td>ner X X X X X X
st X X X X X</td><td>ner X X X X X X X
t X X X X X X X</td><td>er X</td><td>er X</td><td>X X</td><td>herXXXXXXXXXXXxXXXXXxXXXX</td><td>X X</td><td>ner X X X X X X
t X X X X X X
rement X X X X</td><td>x x</td><td>X X
 X X X X X X X X X X X X X X X X X X</td><td>r X X X X X
X X X X
ment X X X</td><td>ier X X X X X
X X X X X</td><td>er X X X X X X
X X X X X</td><td>her X X X X X X X X X X X X X X X X X X X</td><td>ner X X X X X X
t X X X X X X</td><td>ier X X X X X X X X X X X X X X X X X X X</td><td>ner X X X X X X X
t X X X X X X X X</td><td>ier X X X X X X X X X X X X X X X X X X X</td><td>ner X X X X X X X
t X X X X X X X</td><td>her X X X X X X X X X X X X X X X X X X X</td><td>her X X X X X X X X X X X X X X X X X X X</td><td>ier X X X X X</td><td>er X X X X X</td><td>er X X X X X</td><td>ier X X X X X</td><td>er X X X X X</td></td></td></td></td></td></td> | X X <td>X X<td>rner X X X X X X X X X X X X X X X X X X X</td><td>X X<td>X X<td>X X<td>x x<td>x x</td><td>ner X</td><td>ner X</td><td>her X X X X X X X X X X X X X X X X X X X</td><td>ner X X X X X X X
t X X X X X X X</td><td>her X X X X X X X X X X X X X X X X X X X</td><td>her X X X X X X X X X X X X X X X X X X X</td><td>ner X X X X X X X
t X X X X X X X</td><td>her XXXXXXXXXXXXXXXXXXXXXXXXXXXXXXXXXXXX</td><td>her X X X X X X X X X X X X X X X X X X X</td><td>ner X X X X X X X X X X X X X X X X X X X</td><td>ner X
 X X</td><td>ner X</td><td>her X X X X X X X X X X X X X X X X X X X</td><td>ner X X X X X X
st X X X X X</td><td>ner X X X X X X X
t X X X X X X X</td><td>er X</td><td>er X</td><td>X X</td><td>herXXXXXXXXXXXxXXXXXxXXXX</td><td>X X</td><td>ner X X X X X X
t X X X X X X
rement X X X X</td><td>x x</td><td>X X</td><td>r X X X X X
X X X X
ment X X X</td><td>ier X X X X X
X X X X X</td><td>er X X X X X X
X X X X X</td><td>her X X X X X X X X X X X X X X X X X X X</td><td>ner X X X X X X
t X X X X X X</td><td>ier X X X X X X X X X X X X X X X X X X X</td><td>ner X X X X X X X
t X X X X X X X X</td><td>ier X X X X X X X X X X X X X X X X X X X</td><td>ner X X X X X X X
t X X X X X X X</td><td>her X X X X X X X X X X X X X X X X X X X</td><td>her X X X X X X X X X X X X X X X X X X X</td><td>ier X X X X X</td><td>er X X X X X</td><td>er X X X X X</td><td>ier X X X X X</td><td>er X X X X X</td></td></td></td></td></td> | X X <td>rner X X X X X X X X X X X X X X X X X X X</td> <td>X X
 X X<td>X X<td>X X<td>x x<td>x x</td><td>ner X</td><td>ner X</td><td>her X X X X X X X X X X X X X X X X X X X</td><td>ner X X X X X X X
t X X X X X X X</td><td>her X X X X X X X X X X X X X X X X X X X</td><td>her X X X X X X X X X X X X X X X X X X X</td><td>ner X X X X X X X
t X X X X X X X</td><td>her XXXXXXXXXXXXXXXXXXXXXXXXXXXXXXXXXXXX</td><td>her X X X X X X X X X X X X X X X X X X X</td><td>ner X X X X X X X X X X X X X X X X X X X</td><td>ner X</td><td>ner X</td><td>her X X X X X X X X X X X X X X X X X X X</td><td>ner X X X X X X
st X X X X X</td><td>ner X X X X X X X
t X X X X X X X</td><td>er X</td><td>er X X X X X X X X
X X</td><td>X X</td><td>herXXXXXXXXXXXxXXXXXxXXXX</td><td>X X</td><td>ner X X X X X X
t X X X X X X
rement X X X X</td><td>x x</td><td>X X</td><td>r X X X X X
X X X X
ment X X X</td><td>ier X X X X X
X X X X X</td><td>er X X X X X X
X X X X X</td><td>her X X X X X X X X X X X X X X X X X X X</td><td>ner X X X X X X
t X X X X X X</td><td>ier X X X X X X X X X X X X X X X X X X X</td><td>ner X X X X X X X
t X X X X X X X X</td><td>ier X X X X X X X X X X X X X X X X X X X</td><td>ner X X X X X X X
t X X X X X X X</td><td>her X X X X X X X X X X X X X X X X X X X</td><td>her X X X X X X X X X X X X X X X X X X X</td><td>ier X X X X X</td><td>er X X X X X</td><td>er X X X X X</td><td>ier X X X X X</td><td>er X X X X X</td></td></td></td></td> | rner X X X X X X X X X X X X X X X X X X X

 | X X <td>X X<td>X X<td>x x<td>x x</td><td>ner X
 X X</td><td>ner X</td><td>her X X X X X X X X X X X X X X X X X X X</td><td>ner X X X X X X X
t X X X X X X X</td><td>her X X X X X X X X X X X X X X X X X X X</td><td>her X X X X X X X X X X X X X X X X X X X</td><td>ner X X X X X X X
t X X X X X X X</td><td>her XXXXXXXXXXXXXXXXXXXXXXXXXXXXXXXXXXXX</td><td>her X X X X X X X X X X X X X X X X X X X</td><td>ner X X X X X X X X X X X X X X X X X X X</td><td>ner X</td><td>ner X</td><td>her X X X X X X X X X X X X X X X X X X X</td><td>ner X X X X X X
st X X X X X</td><td>ner X X X X X X X
t X X X X X X X</td><td>er X</td><td>er X</td><td>X X</td><td>herXXXXXXXXXXXxXXXXXxXXXX</td><td>X X</td><td>ner X X X X X X
t X X X X X X
rement X X X X</td><td>x x</td><td>X X
 X X</td><td>r X X X X X
X X X X
ment X X X</td><td>ier X X X X X
X X X X X</td><td>er X X X X X X
X X X X X</td><td>her X X X X X X X X X X X X X X X X X X X</td><td>ner X X X X X X
t X X X X X X</td><td>ier X X X X X X X X X X X X X X X X X X X</td><td>ner X X X X X X X
t X X X X X X X X</td><td>ier X X X X X X X X X X X X X X X X X X X</td><td>ner X X X X X X X
t X X X X X X X</td><td>her X X X X X X X X X X X X X X X X X X X</td><td>her X X X X X X X X X X X X X X X X X X X</td><td>ier X X X X X</td><td>er X X X X X</td><td>er X X X X X</td><td>ier X X X X X</td><td>er X X X X X</td></td></td></td> | X X <td>X X<td>x x<td>x x</td><td>ner X</td><td>ner X</td><td>her X X X X X X X X X X X X X X X X X X X</td><td>ner X X X X X X X
t X X X X X X X</td><td>her X X X X X X X X X X X X X X X X X X X</td><td>her X X X X X X X X X X X X X X X X X X X</td><td>ner X X X X X X X
t X X X X X X X</td><td>her XXXXXXXXXXXXXXXXXXXXXXXXXXXXXXXXXXXX</td><td>her X X X X X X X X X X X X X X X X X X X</td><td>ner X X X X X X X X X X X X X X X X X X X</td><td>ner X</td><td>ner X</td><td>her X X X X X X X X X X X X X X X X X X X</td><td>ner X X X X X X
st X X X X X</td><td>ner X X X X X X X
t X X X X X X X</td><td>er X
 X X</td><td>er X</td><td>X X</td><td>herXXXXXXXXXXXxXXXXXxXXXX</td><td>X X</td><td>ner X X X X X X
t X X X X X X
rement X X X X</td><td>x x</td><td>X X</td><td>r X X X X X
X X X X
ment X X X</td><td>ier X X X X X
X X X X X</td><td>er X X X X X X
X X X X X</td><td>her X X X X X X X X X X X X X X X X X X X</td><td>ner X X X X X X
t X X X X X X</td><td>ier X X X X X X X X X X X X X X X X X X X</td><td>ner X X X X X X X
t X X X X X X X X</td><td>ier X X X X X X X X X X X X X X X X X X X</td><td>ner X X X X X X X
t X X X X X X X</td><td>her X X X X X X X X X X X X X X X X X X X</td><td>her X X X X X X X X X X X X X X X X X X X</td><td>ier X X X X X</td><td>er X X X X X</td><td>er X X X X X</td><td>ier X X X X X</td><td>er X X X X X</td></td></td> | X X <td>x x<td>x x</td><td>ner X
X X</td><td>ner X</td><td>her X X X X X X X X X X X X X X X X X X X</td><td>ner X X X X X X X
t X X X X X X X</td><td>her X X X X X X X X X X X X X X X X X X X</td><td>her X X X X X X X X X X X X X X X X X X X</td><td>ner X X X X X X X
t X X X X X X X</td><td>her XXXXXXXXXXXXXXXXXXXXXXXXXXXXXXXXXXXX</td><td>her X X X X X X X X X X X X X X X X X X X</td><td>ner X X X X X X X X X X X X X X X X X X X</td><td>ner X</td><td>ner X</td><td>her X X X X X X X X X X X X X X X X X X X</td><td>ner X X X X X X
st X X X X X</td><td>ner X X X X X X X
t X X X X X X X</td><td>er X</td><td>er X</td><td>X X</td><td>herXXXXXXXXXXXxXXXXXxXXXX</td><td>X X</td><td>ner X X X X X X
t X X X X X X
rement X X X X</td><td>x x
 x x</td><td>X X</td><td>r X X X X X
X X X X
ment X X X</td><td>ier X X X X X
X X X X X</td><td>er X X X X X X
X X X X X</td><td>her X X X X X X X X X X X X X X X X X X X</td><td>ner X X X X X X
t X X X X X X</td><td>ier X X X X X X X X X X X X X X X X X X X</td><td>ner X X X X X X X
t X X X X X X X X</td><td>ier X X X X X X X X X X X X X X X X X X X</td><td>ner X X X X X X X
t X X X X X X X</td><td>her X X X X X X X X X X X X X X X X X X X</td><td>her X X X X X X X X X X X X X X X X X X X</td><td>ier X X X X X</td><td>er X X X X X</td><td>er X X X X X</td><td>ier X X X X X</td><td>er X X X X X</td></td> | x x <td>x x</td> <td>ner X</td> <td>ner X</td> <td>her X X X X X X X X X X X X X X X X X X X</td> <td>ner X X X X X X X
t X X X X X X X</td> <td>her X X X X X X X X X X X X X X X X X X X</td> <td>her X X X X X X X X X X X X X X X X X X X</td> <td>ner X X X X X X X
t X X X X X X X</td> <td>her XXXXXXXXXXXXXXXXXXXXXXXXXXXXXXXXXXXX</td> <td>her X X X X X X X X X X X X X X X X X X X</td> <td>ner X X X X X X X X X X X X X X X X X X X</td> <td>ner X</td> <td>ner X</td> <td>her X X X X X X X X X X X X X X X X X X X</td> <td>ner X X X X X X
st X X X X X</td> <td>ner X X X X X X X
t X X X X X X X</td> <td>er X</td> <td>er X
 X X</td> <td>X X</td> <td>herXXXXXXXXXXXxXXXXXxXXXX</td> <td>X X</td> <td>ner X X X X X X
t X X X X X X
rement X X X X</td> <td>x x</td> <td>X X</td> <td>r X X X X X
X X X X
ment X X X</td> <td>ier X X X X X
X X X X X</td> <td>er X X X X X X
X X X X X</td> <td>her X X X X X X X X X X X X X X X X X X X</td> <td>ner X X X X X X
t X X X X X X</td> <td>ier X X X X X X X X X X X X X X X X X X X</td> <td>ner X X X X X X X
t X X X X X X X X</td> <td>ier X X X X X X X X X X X X X X X X X X X</td> <td>ner X X X X X X X
t X X X X X X X</td> <td>her X X X X X X X X X X X X X X X X X X X</td> <td>her X X X X X X X X X X X X X X X X X X X</td> <td>ier X X X X X</td> <td>er X X X X X</td> <td>er X X X X X</td> <td>ier X X X X X</td> <td>er X X X X X</td> | x | ner X | ner X
 X X X X X | her X X X X X X X X X X X X X X X X X X X | ner X X X X X X X
t X X X X X X X | her X X X X X X X X X X X X X X X X X X X | her X X X X X X X X X X X X X X X X X X X

 | ner X X X X X X X
t X X X X X X X | her XXXXXXXXXXXXXXXXXXXXXXXXXXXXXXXXXXXX | her X X X X X X X X X X X X X X X X X X X

 | ner X X X X X X X X X X X X X X X X X X X
 | ner X | ner X | her X X X X X X X X X X X X X X X X X X X | ner X X X X X X
st X X X X X | ner X X X X X X X
t X X X X X X X

 | er X | er X
 | X X | herXXXXXXXXXXXxXXXXXxXXXX
 | X X | ner X X X X X X
t X X X X X X
rement X X X X
 | x x | X
 | r X X X X X
X X X X
ment X X X
 | ier X X X X X
X X X X X
 | er X X X X X X
X X X X X | her X X X X X X X X X X X X X X X X X X X | ner X X X X X X
t X X X X X X | ier X X X X X X X X X X X X X X X X X X X
 | ner X X X X X X X
t X X X X X X X X
 | ier X X X X X X X X X X X X X X X X X X X | ner X X X X X X X
t X X X X X X X | her X X X X X X X X X X X X X X X X X X X
 | her X X X X X X X X X X X X X X X X X X X | ier X X X X X | er X X X X X
 | er X X X X X | ier X X X X X | er X X X X X |
| | | X X <td>X X<td>X X<td>X X<td>rner X X X X X X X X X X X X X X X X X X X</td><td>X X<td>X X<td>X X<td>x x<td>x x</td><td>ner X X X X X X X X X X X X X X
 X X</td><td>ner X</td><td>her X X X X X X X X X X X X X X X X X X X</td><td>ner X X X X X X X
t X X X X X X X</td><td>her X X X X X X X X X X X X X X X X X X X</td><td>her X X X X X X X X X X X X X X X X X X X</td><td>ner X X X X X X X
t X X X X X X X</td><td>her XXXXXXXXXXXXXXXXXXXXXXXXXXXXXXXXXXXX</td><td>her X X X X X X X X X X X X X X X X X X X</td><td>ner X X X X X X X X X X X X X X X X X X X</td><td>ner X</td><td>ner X</td><td>her X X X X X X X X X X X X X X X X X X X</td><td>ner X X X X X X
st X X X X X</td><td>ner X X X X X X X
t X X X X X X X</td><td>er X</td><td>er X</td><td>X X</td><td>herXXXXXXXXXXXXx ementXXXXX</td><td>X X</td><td>ner X X X X X X
t X X X X X X
rement X X X X</td><td>x x
x x x x x x x x x x x x</td><td>X X</td><td>r X X X X X X
X X X X X
ment X X X</td><td>ier X X X X X
X X X X X</td><td>er X X X X X X
X X X X X</td><td>her X X X X X X X X X X X X X X X X X X X</td><td>ner X X X X X X
t X X X X X X</td><td>ier X X X X X X X X X X X X X X X X X X X</td><td>ner X X X X X X X
t X X X X X X X X</td><td>ier X X X X X X X X X X X X X X X X X X X</td><td>ner X X X X X X X
t X X X X X X X</td><td>her X X X X X X X X X X X X X X X X X X X</td><td>her X X X X X X X X X X X X X X X X X X X</td><td>ier X X X X X</td><td>er X X X X X</td><td>er X X X X X</td><td>ier X X X X X</td><td>er X X X X X</td></td></td></td></td></td></td></td>
 | X X <td>X X<td>X X<td>rner X X X X X X X X X X X X X X X X X X X</td><td>X X<td>X X<td>X X<td>x x<td>x x</td><td>ner X</td><td>ner X X X X X X X
 X X</td><td>her X X X X X X X X X X X X X X X X X X X</td><td>ner X X X X X X X
t X X X X X X X</td><td>her X X X X X X X X X X X X X X X X X X X</td><td>her X X X X X X X X X X X X X X X X X X X</td><td>ner X X X X X X X
t X X X X X X X</td><td>her XXXXXXXXXXXXXXXXXXXXXXXXXXXXXXXXXXXX</td><td>her X X X X X X X X X X X X X X X X X X X</td><td>ner X X X X X X X X X X X X X X X X X X X</td><td>ner X</td><td>ner X</td><td>her X X X X X X X X X X X X X X X X X X X</td><td>ner X X X X X X
st X X X X X</td><td>ner X X X X X X X
t X X X X X X X</td><td>er X</td><td>er X</td><td>X X</td><td>herXXXXXXXXXXXXx ementXXXXX</td><td>X X</td><td>ner X X X X X X
t X X X X X X
rement X X X X</td><td>x x</td><td>X X
 X X X X X X X X X X X X X X X X X X</td><td>r X X X X X X
X X X X X
ment X X X</td><td>ier X X X X X
X X X X X</td><td>er X X X X X X
X X X X X</td><td>her X X X X X X X X X X X X X X X X X X X</td><td>ner X X X X X X
t X X X X X X</td><td>ier X X X X X X X X X X X X X X X X X X X</td><td>ner X X X X X X X
t X X X X X X X X</td><td>ier X X X X X X X X X X X X X X X X X X X</td><td>ner X X X X X X X
t X X X X X X X</td><td>her X X X X X X X X X X X X X X X X X X X</td><td>her X X X X X X X X X X X X X X X X X X X</td><td>ier X X X X X</td><td>er X X X X X</td><td>er X X X X X</td><td>ier X X X X X</td><td>er X X X X X</td></td></td></td></td></td></td> | X X <td>X X<td>rner X X X X X X X X X X X X X X X X X X X</td><td>X X<td>X X<td>X X<td>x x<td>x x</td><td>ner X</td><td>ner X</td><td>her X X X X X X X X X X X X X X X X X X X</td><td>ner X X X X X X X
t X X X X X X X</td><td>her X X X X X X X X X X X X X X X X X X X</td><td>her X X X X X X X X X X X X X X X X X X X</td><td>ner X X X X X X X
t X X X X X X X</td><td>her XXXXXXXXXXXXXXXXXXXXXXXXXXXXXXXXXXXX</td><td>her X X X X X X X X X X X X X X X X X X X</td><td>ner X X X X X X X X X X X X X X X X X X X</td><td>ner X
 X X</td><td>ner X</td><td>her X X X X X X X X X X X X X X X X X X X</td><td>ner X X X X X X
st X X X X X</td><td>ner X X X X X X X
t X X X X X X X</td><td>er X</td><td>er X</td><td>X X</td><td>herXXXXXXXXXXXXx ementXXXXX</td><td>X X</td><td>ner X X X X X X
t X X X X X X
rement X X X X</td><td>x x</td><td>X X</td><td>r X X X X X X
X X X X X
ment X X X</td><td>ier X X X X X
X X X X X</td><td>er X X X X X X
X X X X X</td><td>her X X X X X X X X X X X X X X X X X X X</td><td>ner X X X X X X
t X X X X X X</td><td>ier X X X X X X X X X X X X X X X X X X X</td><td>ner X X X X X X X
t X X X X X X X X</td><td>ier X X X X X X X X X X X X X X X X X X X</td><td>ner X X X X X X X
t X X X X X X X</td><td>her X X X X X X X X X X X X X X X X X X X</td><td>her X X X X X X X X X X X X X X X X X X X</td><td>ier X X X X X</td><td>er X X X X X</td><td>er X X X X X</td><td>ier X X X X X</td><td>er X X X X X</td></td></td></td></td></td> | X X <td>rner X X X X X X X X X X X X X X X X X X X</td> <td>X X
 X X<td>X X<td>X X<td>x x<td>x x</td><td>ner X</td><td>ner X</td><td>her X X X X X X X X X X X X X X X X X X X</td><td>ner X X X X X X X
t X X X X X X X</td><td>her X X X X X X X X X X X X X X X X X X X</td><td>her X X X X X X X X X X X X X X X X X X X</td><td>ner X X X X X X X
t X X X X X X X</td><td>her XXXXXXXXXXXXXXXXXXXXXXXXXXXXXXXXXXXX</td><td>her X X X X X X X X X X X X X X X X X X X</td><td>ner X X X X X X X X X X X X X X X X X X X</td><td>ner X</td><td>ner X</td><td>her X X X X X X X X X X X X X X X X X X X</td><td>ner X X X X X X
st X X X X X</td><td>ner X X X X X X X
t X X X X X X X</td><td>er X</td><td>er X X X X X X X X
X X</td><td>X X</td><td>herXXXXXXXXXXXXx ementXXXXX</td><td>X X</td><td>ner X X X X X X
t X X X X X X
rement X X X X</td><td>x x</td><td>X X</td><td>r X X X X X X
X X X X X
ment X X X</td><td>ier X X X X X
X X X X X</td><td>er X X X X X X
X X X X X</td><td>her X X X X X X X X X X X X X X X X X X X</td><td>ner X X X X X X
t X X X X X X</td><td>ier X X X X X X X X X X X X X X X X X X X</td><td>ner X X X X X X X
t X X X X X X X X</td><td>ier X X X X X X X X X X X X X X X X X X X</td><td>ner X X X X X X X
t X X X X X X X</td><td>her X X X X X X X X X X X X X X X X X X X</td><td>her X X X X X X X X X X X X X X X X X X X</td><td>ier X X X X X</td><td>er X X X X X</td><td>er X X X X X</td><td>ier X X X X X</td><td>er X X X X X</td></td></td></td></td> | rner X X X X X X X X X X X X X X X X X X X

 | X X <td>X X<td>X X<td>x x<td>x x</td><td>ner X
 X X</td><td>ner X</td><td>her X X X X X X X X X X X X X X X X X X X</td><td>ner X X X X X X X
t X X X X X X X</td><td>her X X X X X X X X X X X X X X X X X X X</td><td>her X X X X X X X X X X X X X X X X X X X</td><td>ner X X X X X X X
t X X X X X X X</td><td>her XXXXXXXXXXXXXXXXXXXXXXXXXXXXXXXXXXXX</td><td>her X X X X X X X X X X X X X X X X X X X</td><td>ner X X X X X X X X X X X X X X X X X X X</td><td>ner X</td><td>ner X</td><td>her X X X X X X X X X X X X X X X X X X X</td><td>ner X X X X X X
st X X X X X</td><td>ner X X X X X X X
t X X X X X X X</td><td>er X</td><td>er X</td><td>X X</td><td>herXXXXXXXXXXXXx ementXXXXX</td><td>X X</td><td>ner X X X X X X
t X X X X X X
rement X X X X</td><td>x x</td><td>X X
 X X</td><td>r X X X X X X
X X X X X
ment X X X</td><td>ier X X X X X
X X X X X</td><td>er X X X X X X
X X X X X</td><td>her X X X X X X X X X X X X X X X X X X X</td><td>ner X X X X X X
t X X X X X X</td><td>ier X X X X X X X X X X X X X X X X X X X</td><td>ner X X X X X X X
t X X X X X X X X</td><td>ier X X X X X X X X X X X X X X X X X X X</td><td>ner X X X X X X X
t X X X X X X X</td><td>her X X X X X X X X X X X X X X X X X X X</td><td>her X X X X X X X X X X X X X X X X X X X</td><td>ier X X X X X</td><td>er X X X X X</td><td>er X X X X X</td><td>ier X X X X X</td><td>er X X X X X</td></td></td></td> | X X <td>X X<td>x x<td>x x</td><td>ner X</td><td>ner X</td><td>her X X X X X X X X X X X X X X X X X X X</td><td>ner X X X X X X X
t X X X X X X X</td><td>her X X X X X X X X X X X X X X X X X X X</td><td>her X X X X X X X X X X X X X X X X X X X</td><td>ner X X X X X X X
t X X X X X X X</td><td>her XXXXXXXXXXXXXXXXXXXXXXXXXXXXXXXXXXXX</td><td>her X X X X X X X X X X X X X X X X X X X</td><td>ner X X X X X X X X X X X X X X X X X X X</td><td>ner X</td><td>ner X</td><td>her X X X X X X X X X X X X X X X X X X X</td><td>ner X X X X X X
st X X X X X</td><td>ner X X X X X X X
t X X X X X X X</td><td>er X
 X X</td><td>er X</td><td>X X</td><td>herXXXXXXXXXXXXx ementXXXXX</td><td>X X</td><td>ner X X X X X X
t X X X X X X
rement X X X X</td><td>x x</td><td>X X</td><td>r X X X X X X
X X X X X
ment X X X</td><td>ier X X X X X
X X X X X</td><td>er X X X X X X
X X X X X</td><td>her X X X X X X X X X X X X X X X X X X X</td><td>ner X X X X X X
t X X X X X X</td><td>ier X X X X X X X X X X X X X X X X X X X</td><td>ner X X X X X X X
t X X X X X X X X</td><td>ier X X X X X X X X X X X X X X X X X X X</td><td>ner X X X X X X X
t X X X X X X X</td><td>her X X X X X X X X X X X X X X X X X X X</td><td>her X X X X X X X X X X X X X X X X X X X</td><td>ier X X X X X</td><td>er X X X X X</td><td>er X X X X X</td><td>ier X X X X X</td><td>er X X X X X</td></td></td> | X X <td>x x<td>x x</td><td>ner X
X X</td><td>ner X</td><td>her X X X X X X X X X X X X X X X X X X X</td><td>ner X X X X X X X
t X X X X X X X</td><td>her X X X X X X X X X X X X X X X X X X X</td><td>her X X X X X X X X X X X X X X X X X X X</td><td>ner X X X X X X X
t X X X X X X X</td><td>her XXXXXXXXXXXXXXXXXXXXXXXXXXXXXXXXXXXX</td><td>her X X X X X X X X X X X X X X X X X X X</td><td>ner X X X X X X X X X X X X X X X X X X X</td><td>ner X</td><td>ner X</td><td>her X X X X X X X X X X X X X X X X X X X</td><td>ner X X X X X X
st X X X X X</td><td>ner X X X X X X X
t X X X X X X X</td><td>er X</td><td>er X</td><td>X X</td><td>herXXXXXXXXXXXXx ementXXXXX</td><td>X X</td><td>ner X X X X X X
t X X X X X X
rement X X X X</td><td>x x
 x x</td><td>X X</td><td>r X X X X X X
X X X X X
ment X X X</td><td>ier X X X X X
X X X X X</td><td>er X X X X X X
X X X X X</td><td>her X X X X X X X X X X X X X X X X X X X</td><td>ner X X X X X X
t X X X X X X</td><td>ier X X X X X X X X X X X X X X X X X X X</td><td>ner X X X X X X X
t X X X X X X X X</td><td>ier X X X X X X X X X X X X X X X X X X X</td><td>ner X X X X X X X
t X X X X X X X</td><td>her X X X X X X X X X X X X X X X X X X X</td><td>her X X X X X X X X X X X X X X X X X X X</td><td>ier X X X X X</td><td>er X X X X X</td><td>er X X X X X</td><td>ier X X X X X</td><td>er X X X X X</td></td> | x x <td>x x</td> <td>ner X</td> <td>ner X</td> <td>her X X X X X X X X X X X X X X X X X X X</td> <td>ner X X X X X X X
t X X X X X X X</td> <td>her X X X X X X X X X X X X X X X X X X X</td> <td>her X X X X X X X X X X X X X X X X X X X</td> <td>ner X X X X X X X
t X X X X X X X</td> <td>her XXXXXXXXXXXXXXXXXXXXXXXXXXXXXXXXXXXX</td> <td>her X X X X X X X X X X X X X X X X X X X</td> <td>ner X X X X X X X X X X X X X X X X X X X</td> <td>ner X</td> <td>ner X</td> <td>her X X X X X X X X X X X X X X X X X X X</td> <td>ner X X X X X X
st X X X X X</td> <td>ner X X X X X X X
t X X X X X X X</td> <td>er X</td> <td>er X
 X X</td> <td>X X</td> <td>herXXXXXXXXXXXXx ementXXXXX</td> <td>X X</td> <td>ner X X X X X X
t X X X X X X
rement X X X X</td> <td>x x</td> <td>X X</td> <td>r X X X X X X
X X X X X
ment X X X</td> <td>ier X X X X X
X X X X X</td> <td>er X X X X X X
X X X X X</td> <td>her X X X X X X X X X X X X X X X X X X X</td> <td>ner X X X X X X
t X X X X X X</td> <td>ier X X X X X X X X X X X X X X X X X X X</td> <td>ner X X X X X X X
t X X X X X X X X</td> <td>ier X X X X X X X X X X X X X X X X X X X</td> <td>ner X X X X X X X
t X X X X X X X</td> <td>her X X X X X X X X X X X X X X X X X X X</td> <td>her X X X X X X X X X X X X X X X X X X X</td> <td>ier X X X X X</td> <td>er X X X X X</td> <td>er X X X X X</td> <td>ier X X X X X</td> <td>er X X X X X</td> | x | ner X | ner X
 X X X X X | her X X X X X X X X X X X X X X X X X X X | ner X X X X X X X
t X X X X X X X | her X X X X X X X X X X X X X X X X X X X | her X X X X X X X X X X X X X X X X X X X

 | ner X X X X X X X
t X X X X X X X | her XXXXXXXXXXXXXXXXXXXXXXXXXXXXXXXXXXXX | her X X X X X X X X X X X X X X X X X X X

 | ner X X X X X X X X X X X X X X X X X X X
 | ner X | ner X | her X X X X X X X X X X X X X X X X X X X | ner X X X X X X
st X X X X X | ner X X X X X X X
t X X X X X X X

 | er X | er X
 | X X | herXXXXXXXXXXXXx ementXXXXX
 | X X | ner X X X X X X
t X X X X X X
rement X X X X
 | x x | X
 | r X X X X X X
X X X X X
ment X X X
 | ier X X X X X
X X X X X
 | er X X X X X X
X X X X X | her X X X X X X X X X X X X X X X X X X X | ner X X X X X X
t X X X X X X | ier X X X X X X X X X X X X X X X X X X X
 | ner X X X X X X X
t X X X X X X X X
 | ier X X X X X X X X X X X X X X X X X X X | ner X X X X X X X
t X X X X X X X | her X X X X X X X X X X X X X X X X X X X
 | her X X X X X X X X X X X X X X X X X X X | ier X X X X X | er X X X X X
 | er X X X X X | ier X X X X X | er X X X X X |
| | | X

 | X

 | X
 | X X <td>X X
X X<td>rner X X X X X X X X X X x x x x x x x x x</td><td>x x<td>X X</td><td>x x<td>x x</td><td>ner X</td><td>ner X</td><td>her X X X X X X X X X X X X X X X X X X X</td><td>ner X X X X X X X X X X X X X X X X X X X</td><td>her X X X X X X X X X X X X X X X X X X X</td><td>er X X X X X X X X X X X X X X X X X X X</td><td>ner X X X X X X X X X X X X X X X X X X X</td><td>ner XXXXXXXXXXXXXXXXXXXXXXXXXXXXXXXXXXXX</td><td>her X X X X X X X X X X X X X X X X X X X</td><td>ner X X X X X X X X X X X X X X X X X X X</td><td>ner X</td><td>ner X</td><td>her X X X X X X X X X X X X X X X X X X X</td><td>ner X X X X X X
st X X X X X</td><td>ner X X X X X X X
t X X X X X X</td><td>er X
 X X X X X X X X X X X X X X X X</td><td>er X</td><td>X X</td><td>herXXXXXXXXXXXXx ementXXXXX</td><td>X X</td><td>Ner X X X X X X X t X X X X X X X rement X X X X X X</td><td>x x</td><td>X X</td><td>r X X X X X X
X X X X X
ment X X X</td><td>er X X X X X
X X X X X</td><td>er X X X X X X
X X X X X X</td><td>er X X X X X X X X X X X X X X X X X X X</td><td>ner XXXXXXXX
t XXXXXXX</td><td>ier X X X X X X X X X X X X X X X X X X X</td><td>ner X X X X X X X X X X X X X X X X X X X</td><td>er X X X X X X X X X X X X X X X X X X X</td><td>ner X X X X X X X
t X X X X X X X</td><td>ner XXXXXXXXXXXXXXXXXXXXXXXXXXXXXXXXXXXX</td><td>her X X X X X X X X X X X X X X X X X X X</td><td>er X X X X X</td><td>er X X X X X</td><td>er X X X X X</td><td>er X X X X X</td><td>er X X X X X</td></td></td></td> | X X <td>rner X X X X X X X X X X x x x x x x x x x</td> <td>x x<td>X X</td><td>x x<td>x x x x x x x x x x x
 x x</td><td>ner X</td><td>ner X</td><td>her X X X X X X X X X X X X X X X X X X X</td><td>ner X X X X X X X X X X X X X X X X X X X</td><td>her X X X X X X X X X X X X X X X X X X X</td><td>er X X X X X X X X X X X X X X X X X X X</td><td>ner X X X X X X X X X X X X X X X X X X X</td><td>ner XXXXXXXXXXXXXXXXXXXXXXXXXXXXXXXXXXXX</td><td>her X X X X X X X X X X X X X X X X X X X</td><td>ner X X X X X X X X X X X X X X X X X X X</td><td>ner X</td><td>ner X</td><td>her X X X X X X X X X X X X X X X X X X X</td><td>ner X X X X X X
st X X X X X</td><td>ner X X X X X X X
t X X X X X X</td><td>er X</td><td>er X</td><td>X X</td><td>herXXXXXXXXXXXXx ementXXXXX</td><td>X X
 X X X X X X X X X X</td><td>Ner X X X X X X X t X X X X X X X rement X X X X X X</td><td>x x</td><td>X X</td><td>r X X X X X X
X X X X X
ment X X X</td><td>er X X X X X
X X X X X</td><td>er X X X X X X
X X X X X X</td><td>er X X X X X X X X X X X X X X X X X X X</td><td>ner XXXXXXXX
t XXXXXXX</td><td>ier X X X X X X X X X X X X X X X X X X X</td><td>ner X X X X X X X X X X X X X X X X X X X</td><td>er X X X X X X X X X X X X X X X X X X X</td><td>ner X X X X X X X
t X X X X X X X</td><td>ner XXXXXXXXXXXXXXXXXXXXXXXXXXXXXXXXXXXX</td><td>her X X X X X X X X X X X X X X X X X X X</td><td>er X X X X X</td><td>er X X X X X</td><td>er X X X X X</td><td>er X X X X X</td><td>er X X X X X</td></td></td>
 | rner X X X X X X X X X X x x x x x x x x x

 | x x <td>X X</td> <td>x x<td>x x</td><td>ner X</td><td>ner X</td><td>her X X X X X X X X X X X X X X X X X X X</td><td>ner X X X X X X X X X X X X X X X X X X X</td><td>her X X X X X X X X X X X X X X X X X X X</td><td>er X X X X X X X X X X X X X X X X X X X</td><td>ner X X X X X X X X X X X X X X X X X X X</td><td>ner XXXXXXXXXXXXXXXXXXXXXXXXXXXXXXXXXXXX</td><td>her X X X X X X X X X X X X X X X X X X X</td><td>ner X X X X X X X X X X X X X X X X X X X</td><td>ner X</td><td>ner X</td><td>her X X X X X X X X X X X X X X X X X X X</td><td>ner X X X X X X
st X X X X X</td><td>ner X X X X X X X
t X X X X X X</td><td>er X X X X X X X X X X X X X X X X
 X X</td><td>er X</td><td>X X</td><td>herXXXXXXXXXXXXx ementXXXXX</td><td>X X</td><td>Ner X X X X X X X t X X X X X X X rement X X X X X X</td><td>x x</td><td>X X</td><td>r X X X X X X
X X X X X
ment X X X</td><td>er X X X X X
X X X X X</td><td>er X X X X X X
X X X X X X</td><td>er X X X X X X X X X X X X X X X X X X X</td><td>ner XXXXXXXX
t XXXXXXX</td><td>ier X X X X X X X X X X X X X X X X X X X</td><td>ner X X X X X X X X X X X X X X X X X X X</td><td>er X X X X X X X X X X X X X X X X X X X</td><td>ner X X X X X X X
t X X X X X X X</td><td>ner XXXXXXXXXXXXXXXXXXXXXXXXXXXXXXXXXXXX</td><td>her X X X X X X X X X X X X X X X X X X X</td><td>er X X X X X</td><td>er X X X X X</td><td>er X X X X X</td><td>er X X X X X</td><td>er X X X X X</td></td> | X

 | x x <td>x x</td> <td>ner X</td> <td>ner X</td> <td>her X X X X X X X X X X X X X X X X X X X</td> <td>ner X X X X X X X X X X X X X X X X X X X</td> <td>her X X X X X X X X X X X X X X X X X X X</td> <td>er X X X X X X X X X X X X X X X X X X X</td> <td>ner X X X X X X X X X X X X X X X X X X X</td> <td>ner XXXXXXXXXXXXXXXXXXXXXXXXXXXXXXXXXXXX</td> <td>her X X X X X X X X X X X X X X X X X X X</td> <td>ner X X X X X X X X X X X X X X X X X X X</td> <td>ner X</td> <td>ner X</td> <td>her X X X X X X X X X X X X X X X X X X X</td> <td>ner X X X X X X
st X X X X X</td> <td>ner X X X X X X X
t X X X X X X</td> <td>er X</td> <td>er X
 X X</td> <td>X X</td> <td>herXXXXXXXXXXXXx ementXXXXX</td> <td>X X</td> <td>Ner X X X X X X X t X X X X X X X rement X X X X X X</td> <td>x x</td> <td>X X</td> <td>r X X X X X X
X X X X X
ment X X X</td> <td>er X X X X X
X X X X X</td> <td>er X X X X X X
X X X X X X</td> <td>er X X X X X X X X X X X X X X X X X X X</td> <td>ner XXXXXXXX
t XXXXXXX</td> <td>ier X X X X X X X X X X X X X X X X X X X</td> <td>ner X X X X X X X X X X X X X X X X X X X</td> <td>er X X X X X X X X X X X X X X X X X X X</td> <td>ner X X X X X X X
t X X X X X X X</td> <td>ner XXXXXXXXXXXXXXXXXXXXXXXXXXXXXXXXXXXX</td> <td>her X X X X X X X X X X X X X X X X X X X</td> <td>er X X X X X</td> <td>er X X X X X</td> <td>er X X X X X</td> <td>er X X X X X</td> <td>er X X X X X</td> | x | ner X | ner X
 X X X X X | her X X X X X X X X X X X X X X X X X X X | ner X X X X X X X X X X X X X X X X X X X | her X X X X X X X X X X X X X X X X X X X | er X X X X X X X X X X X X X X X X X X X

 | ner X X X X X X X X X X X X X X X X X X X | ner XXXXXXXXXXXXXXXXXXXXXXXXXXXXXXXXXXXX | her X X X X X X X X X X X X X X X X X X X

 | ner X X X X X X X X X X X X X X X X X X X
 | ner X | ner X | her X X X X X X X X X X X X X X X X X X X | ner X X X X X X
st X X X X X | ner X X X X X X X
t X X X X X X

 | er X | er X
 | X X | herXXXXXXXXXXXXx ementXXXXX
 | X X | Ner X X X X X X X t X X X X X X X rement X X X X X X
 | x x | X
 | r X X X X X X
X X X X X
ment X X X
 | er X X X X X
X X X X X
 | er X X X X X X
X X X X X X | er X X X X X X X X X X X X X X X X X X X | ner XXXXXXXX
t XXXXXXX | ier X X X X X X X X X X X X X X X X X X X
 | ner X X X X X X X X X X X X X X X X X X X
 | er X X X X X X X X X X X X X X X X X X X | ner X X X X X X X
t X X X X X X X | ner XXXXXXXXXXXXXXXXXXXXXXXXXXXXXXXXXXXX
 | her X X X X X X X X X X X X X X X X X X X | er X X X X X | er X X X X X
 | er X X X X X | er X X X X X | er X X X X X |
| | | st X

 | x

 | St X
 | St X

 | st X

 | st X

 | st X X X X X X X crement X X X X X X eps X X X X X ussian X X X X
 | x

 | st X X X X X X X crement X X X X X X eps X X X X X ussian X X X X
 | x | t X X X X X X X rement X X X X X X ps X X X X X | t X X X X X X X X rement X X X X X X
 | | t X X X X X X | |

 | t X X X X X X | | t X X X X X X

 | t X X X X X X
 | t X X X X X X X rement X X X X X X | t X X X X X X X rement X X X X X X | | X X X X X | t X X X X X X

 | ement X X X X X X
X X X X | ement X X X X X
X X X
 | ement X X X X X X X X | cement X X X X X X X X X
 | ment X X X X X
X X X | t X X X X X X X rement X X X X X
 | ement X X X X X X X X | ement X X X X X X X
 | ment X X X X X
X X X
 | X X X X X
 | X X X X X | | t X X X X X X |
 | t X X X X X X
 | | t X X X X X X | |
 | | |
 | | | |
| | | st X

 | x

 | St X
 | St X

 | st X

 | st X

 | st X X X X X X X crement X X X X X X eps X X X X X ussian X X X X
 | x

 | st X X X X X X X crement X X X X X X eps X X X X X ussian X X X X
 | x | t X X X X X X X rement X X X X X X ps X X X X X | t X X X X X X X X rement X X X X X X
 | | t X X X X X X | |

 | t X X X X X X | | t X X X X X X

 | t X X X X X X
 | t X X X X X X X rement X X X X X X | t X X X X X X X rement X X X X X X | | X X X X X | t X X X X X X

 | ement X X X X X X
X X X X | ement X X X X X
X X X
 | ement X X X X X X X X | cement X X X X X X X X X
 | ment X X X X X
X X X | t X X X X X X X rement X X X X X
 | ement X X X X X X X X | ement X X X X X X X
 | ment X X X X X
X X X
 | X X X X X
 | X X X X X | | t X X X X X X |
 | t X X X X X X
 | | t X X X X X X | |
 | | |
 | | | |
| | | st X

 | x

 | St X
 | St X

 | st X

 | st X

 | st X X X X X X X crement X X X X X X eps X X X X X ussian X X X X
 | x

 | st X X X X X X X crement X X X X X X eps X X X X X ussian X X X X
 | x | t X X X X X X X rement X X X X X X ps X X X X X | t X X X X X X X X rement X X X X X X
 | | t X X X X X X | |

 | t X X X X X X | | t X X X X X X

 | t X X X X X X
 | t X X X X X X X rement X X X X X X | t X X X X X X X rement X X X X X X | | x x x x x x | t X X X X X X

 | ement X X X X X X
X X X X | ement X X X X X
X X X
 | ement X X X X X X X X | cement X X X X X X X X X
 | ment X X X X X
X X X | t X X X X X X X rement X X X X X
 | ement X X X X X X X X | ement X X X X X X X
 | ment X X X X X
X X X
 | X X X X X
 | X X X X X | | t X X X X X X |
 | t X X X X X X
 | | t X X X X X X | |
 | | |
 | | | |
| | | st X

 | x

 | St X
 | St X

 | st X

 | st X

 | st X X X X X X X crement X X X X X X eps X X X X X ussian X X X X
 | x

 | st X X X X X X X crement X X X X X X eps X X X X X ussian X X X X
 | x | t X X X X X X X rement X X X X X X ps X X X X X | t X X X X X X X X rement X X X X X X
 | | t X X X X X X | |

 | t X X X X X X | | t X X X X X X

 | t X X X X X X
 | t X X X X X X X rement X X X X X X | t X X X X X X X rement X X X X X X | | x x x x x x | t X X X X X X

 | ement X X X X X X
X X X X | ement X X X X X
X X X
 | ement X X X X X X X X | cement X X X X X X X X X
 | ment X X X X X
X X X | t X X X X X X X rement X X X X X
 | ement X X X X X X X X | ement X X X X X X X
 | ment X X X X X
X X X
 | X X X X X
 | X X X X X | | t X X X X X X |
 | t X X X X X X
 | | t X X X X X X | |
 | | |
 | | | |
| | | st X

 | x

 | St X
 | St X

 | st X

 | st X

 | st X X X X X X X crement X X X X X X eps X X X X X ussian X X X X
 | x

 | st X X X X X X X crement X X X X X X eps X X X X X ussian X X X X
 | x | t X X X X X X X rement X X X X X X ps X X X X X | t X X X X X X X X rement X X X X X X
 | | t X X X X X X | |

 | t X X X X X X | | t X X X X X X

 | t X X X X X X
 | t X X X X X X X rement X X X X X X | t X X X X X X X rement X X X X X X | | x x x x x x | t X X X X X X

 | ement X X X X X X
X X X X | ement X X X X X
X X X
 | ement X X X X X X X X | cement X X X X X X X X X
 | ment X X X X X
X X X | t X X X X X X X rement X X X X X
 | ement X X X X X X X X | ement X X X X X X X
 | ment X X X X X
X X X
 | X X X X X
 | X X X X X | | t X X X X X X |
 | t X X X X X X
 | | t X X X X X X | |
 | | |
 | | | |
| | | st X

 | x

 | St X
 | St X

 | st X

 | st X

 | st X X X X X X X crement X X X X X X eps X X X X X ussian X X X X
 | x

 | st X X X X X X X crement X X X X X X eps X X X X X ussian X X X X
 | x | t X | t X X X X X X X X rement X X X X X X
 | | t X X X X X X | |

 | t X X X X X X | | t X X X X X X

 | t X X X X X X
 | t X X X X X X X rement X X X X X X | t X X X X X X X rement X X X X X X | | x x x x x x | t X X X X X X

 | ement X X X X X X
X X X X | ement X X X X X
X X X
 | ement X X X X X X X X | cement X X X X X X X X X
 | ment X X X X X
X X X | t X X X X X X X rement X X X X X
 | ement X X X X X X X X | ement X X X X X X X
 | ment X X X X X
X X X
 | X X X X X
 | X X X X X | | t X X X X X X |
 | t X X X X X X
 | | t X X X X X X | |
 | | |
 | | | |
| | | st X

 | x

 | St X
 | St X

 | st X

 | st X

 | st X X X X X X X crement X X X X X X eps X X X X X ussian X X X X
 | x

 | st X X X X X X X crement X X X X X X eps X X X X X ussian X X X X
 | x | t X | t X X X X X X X X rement X X X X X X
 | | t X X X X X X | |

 | t X X X X X X | | t X X X X X X

 | t X X X X X X
 | t X X X X X X X rement X X X X X X | t X X X X X X X rement X X X X X X | | x x x x x x | t X X X X X X

 | ement X X X X X X
X X X X | ement X X X X X
X X X
 | ement X X X X X X X X | cement X X X X X X X X X
 | ment X X X X X
X X X | t X X X X X X X rement X X X X X
 | ement X X X X X X X X | ement X X X X X X X
 | ment X X X X X
X X X
 | X X X X X
 | X X X X X | | t X X X X X X |
 | t X X X X X X
 | | t X X X X X X | |
 | | |
 | | | |
| | ~ V V V V V V | st X

 | x

 | St X
 | St X

 | st X

 | st X

 | st X X X X X X X crement X X X X X X eps X X X X X ussian X X X X
 | x

 | st X X X X X X X crement X X X X X X eps X X X X X ussian X X X X
 | x | t X | t X X X X X X X X rement X X X X X X
 | | t X X X X X X | |

 | t X X X X X X | | t X X X X X X

 | t X X X X X X
 | t X X X X X X X rement X X X X X X | t X X X X X X X rement X X X X X X | | x x x x x x | t X X X X X X

 | ement X X X X X X
X X X X | ement X X X X X
X X X
 | ement X X X X X X X X | cement X X X X X X X X X
 | ment X X X X X
X X X | t X X X X X X X rement X X X X X
 | ement X X X X X X X X | ement X X X X X X X
 | ment X X X X X
X X X
 | X X X X X
 | X X X X X | | t X X X X X X |
 | t X X X X X X
 | | t X X X X X X | |
 | | |
 | | | |
| | ~ V V V V V V | st X

 | x

 | St X
 | St X

 | st X

 | st X

 | st X X X X X X X crement X X X X X X eps X X X X X ussian X X X X
 | x

 | st X X X X X X X crement X X X X X X eps X X X X X ussian X X X X
 | x | t X | t X X X X X X X X rement X X X X X X
 | | t X X X X X X | |

 | t X X X X X X | | t X X X X X X

 | t X X X X X X
 | t X X X X X X X rement X X X X X X | t X X X X X X X rement X X X X X X | | x x x x x x | t X X X X X X

 | ement X X X X X X
X X X X | ement X X X X X
X X X
 | ement X X X X X X X X | cement X X X X X X X X X
 | ment X X X X X
X X X | t X X X X X X X rement X X X X X
 | ement X X X X X X X X | ement X X X X X X X
 | ment X X X X X
X X X
 | X X X X X
 | X X X X X | | t X X X X X X |
 | t X X X X X X
 | | t X X X X X X | |
 | | |
 | | | |
| | ~ V V V V V V | st X

 | x

 | St X
 | St X

 | st X

 | st X

 | st X X X X X X X crement X X X X X X eps X X X X X ussian X X X X
 | x

 | st X X X X X X X crement X X X X X X eps X X X X X ussian X X X X
 | x | t X | t X X X X X X X X rement X X X X X X
 | | t X X X X X X | |

 | t X X X X X X | | t X X X X X X

 | t X X X X X X
 | t X X X X X X X rement X X X X X X | t X X X X X X X rement X X X X X X | | x x x x x x | t X X X X X X

 | ement X X X X X X
X X X X | ement X X X X X
X X X
 | ement X X X X X X X X | cement X X X X X X X X X
 | ment X X X X X
X X X | t X X X X X X X rement X X X X X
 | ement X X X X X X X X | ement X X X X X X X
 | ment X X X X X
X X X
 | X X X X X
 | X X X X X | | t X X X X X X |
 | t X X X X X X
 | | t X X X X X X | |
 | | |
 | | | |
| | | st X

 | x

 | St X
 | St X

 | st X

 | st X

 | st X X X X X X X crement X X X X X X eps X X X X X ussian X X X X
 | x

 | st X X X X X X X crement X X X X X X eps X X X X X ussian X X X X
 | x | t X X X X X X rement X X X X X ps X X X X | t X X X X X X X X rement X X X X X X
 | | t X X X X X X | |

 | t X X X X X X | | t X X X X X X

 | t X X X X X X
 | t X X X X X X X rement X X X X X X | t X X X X X X X rement X X X X X X | | x x x x x x | t X X X X X X

 | ement X X X X X X
X X X X | ement X X X X X
X X X
 | ement X X X X X X X X | cement X X X X X X X X X
 | ment X X X X X
X X X | t X X X X X X X rement X X X X X
 | ement X X X X X X X X | ement X X X X X X X
 | ment X X X X X
X X X
 | X X X X X
 | X X X X X | | t X X X X X X |
 | t X X X X X X
 | | t X X X X X X | |
 | | |
 | | | |
| | ~ V V V V V V | st X

 | x

 | St X
 | St X

 | st X

 | st X

 | st X X X X X X X crement X X X X X X eps X X X X X ussian X X X X
 | x

 | st X X X X X X X crement X X X X X X eps X X X X X ussian X X X X
 | x | t X X X X X X rement X X X X X ps X X X X | t X X X X X X X X rement X X X X X X
 | | t X X X X X X | |

 | t X X X X X X | | t X X X X X X

 | t X X X X X X
 | t X X X X X X X rement X X X X X X | t X X X X X X X rement X X X X X X | | x x x x x x | t X X X X X X

 | ement X X X X X X
X X X X | ement X X X X X
X X X
 | ement X X X X X X X X | cement X X X X X X X X X
 | ment X X X X X
X X X | t X X X X X X X rement X X X X X
 | ement X X X X X X X X | ement X X X X X X X
 | ment X X X X X
X X X
 | X X X X X
 | X X X X X | | t X X X X X X |
 | t X X X X X X
 | | t X X X X X X | |
 | | |
 | | | |
| | | st X

 | x

 | St X
 | St X

 | st X

 | st X

 | st X X X X X X X crement X X X X X X eps X X X X X ussian X X X X
 | x

 | st X X X X X X X crement X X X X X X eps X X X X X ussian X X X X
 | x | t X X X X X X rement X X X X X ps X X X X | t X X X X X X X X rement X X X X X X
 | | t X X X X X X | |

 | t X X X X X X | | t X X X X X X

 | t X X X X X X
 | t X X X X X X X rement X X X X X X | t X X X X X X X rement X X X X X X | | x x x x x x | t X X X X X X

 | ement X X X X X X
X X X X | ement X X X X X
X X X
 | ement X X X X X X X X | cement X X X X X X X X X
 | ment X X X X X
X X X | t X X X X X X X rement X X X X X
 | ement X X X X X X X X | ement X X X X X X X
 | ment X X X X X
X X X
 | X X X X X
 | X X X X X | | t X X X X X X |
 | t X X X X X X
 | | t X X X X X X | |
 | | |
 | | | |
| | | st X

 | x

 | St X
 | St X

 | st X

 | st X

 | st X X X X X X X crement X X X X X X eps X X X X X ussian X X X X
 | x

 | st X X X X X X X crement X X X X X X eps X X X X X ussian X X X X
 | x | t X X X X X X rement X X X X X ps X X X X | t X X X X X X X X rement X X X X X X
 | | t X X X X X X | |

 | t X X X X X X | | t X X X X X X

 | t X X X X X X
 | t X X X X X X X rement X X X X X X | t X X X X X X X rement X X X X X X | | x x x x x x | t X X X X X X

 | ement X X X X X X
X X X X | ement X X X X X
X X X
 | ement X X X X X X X X | cement X X X X X X X X X
 | ment X X X X X
X X X | t X X X X X X X rement X X X X X
 | ement X X X X X X X X | ement X X X X X X X
 | ment X X X X X
X X X
 | X X X X X
 | X X X X X | | t X X X X X X |
 | t X X X X X X
 | | t X X X X X X | |
 | | |
 | | | |
| | | st X

 | x

 | St X
 | St X

 | st X

 | st X

 | st X X X X X X X crement X X X X X X eps X X X X X ussian X X X X
 | x

 | st X X X X X X X crement X X X X X X eps X X X X X ussian X X X X
 | x | t X X X X X X rement X X X X X ps X X X X | t X X X X X X X X rement X X X X X X
 | | t X X X X X X | |

 | t X X X X X X | | t X X X X X X

 | t X X X X X X
 | t X X X X X X X rement X X X X X X | t X X X X X X X rement X X X X X X | | x x x x x x | t X X X X X X

 | ement X X X X X X
X X X X | ement X X X X X
X X X
 | ement X X X X X X X X | cement X X X X X X X X X
 | ment X X X X X
X X X | t X X X X X X X rement X X X X X
 | ement X X X X X X X X | ement X X X X X X X
 | ment X X X X X
X X X
 | X X X X X
 | X X X X X | | t X X X X X X |
 | t X X X X X X
 | | t X X X X X X | |
 | | |
 | | | |
| | | st X

 | x

 | St X
 | St X

 | st X

 | st X

 | st X X X X X X X crement X X X X X X eps X X X X X ussian X X X X
 | x

 | st X X X X X X X crement X X X X X X eps X X X X X ussian X X X X
 | x | t X X X X X X rement X X X X X ps X X X X | t X X X X X X X X rement X X X X X X
 | | t X X X X X X | |

 | t X X X X X X | | t X X X X X X

 | t X X X X X X
 | t X X X X X X X rement X X X X X X | t X X X X X X X rement X X X X X X | | x x x x x x | t X X X X X X

 | ement X X X X X X
X X X X | ement X X X X X
X X X
 | ement X X X X X X X X | cement X X X X X X X X X
 | ment X X X X X
X X X | t X X X X X X X rement X X X X X
 | ement X X X X X X X X | ement X X X X X X X
 | ment X X X X X
X X X
 | X X X X X
 | X X X X X | | t X X X X X X |
 | t X X X X X X
 | | t X X X X X X | |
 | | |
 | | | |
| | | st X

 | x

 | St X
 | St X

 | st X

 | st X

 | st X X X X X X X crement X X X X X X eps X X X X X ussian X X X X
 | x

 | st X X X X X X X crement X X X X X X eps X X X X X ussian X X X X
 | x | t X X X X X X rement X X X X X ps X X X X | t X X X X X X X X rement X X X X X X
 | | t X X X X X X | |

 | t X X X X X X | | t X X X X X X

 | t X X X X X X
 | t X X X X X X X rement X X X X X X | t X X X X X X X rement X X X X X X | | x x x x x x | t X X X X X X

 | ement X X X X X X
X X X X | ement X X X X X
X X X
 | ement X X X X X X X X | cement X X X X X X X X X
 | ment X X X X X
X X X | t X X X X X X X rement X X X X X
 | ement X X X X X X X X | ement X X X X X X X
 | ment X X X X X
X X X
 | X X X X X
 | X X X X X | | t X X X X X X |
 | t X X X X X X
 | | t X X X X X X | |
 | | |
 | | | |
| | | st X

 | x

 | St X
 | St X

 | st X

 | st X

 | st X X X X X X X crement X X X X X X eps X X X X X ussian X X X X
 | x

 | st X X X X X X X crement X X X X X X eps X X X X X ussian X X X X
 | x | t X X X X X X rement X X X X X ps X X X X | t X X X X X X X X rement X X X X X X
 | | t X X X X X X | |

 | t X X X X X X | | t X X X X X X

 | t X X X X X X
 | t X X X X X X X rement X X X X X X | t X X X X X X X rement X X X X X X | | x x x x x x | t X X X X X X

 | ement X X X X X X
X X X X | ement X X X X X
X X X
 | ement X X X X X X X X | cement X X X X X X X X X
 | ment X X X X X
X X X | t X X X X X X X rement X X X X X
 | ement X X X X X X X X | ement X X X X X X X
 | ment X X X X X
X X X
 | X X X X X
 | X X X X X | | t X X X X X X |
 | t X X X X X X
 | | t X X X X X X | |
 | | |
 | | | |
| | | st X

 | x

 | St X
 | St X

 | st X

 | st X

 | st X X X X X X X crement X X X X X X eps X X X X X ussian X X X X
 | x

 | st X X X X X X X crement X X X X X X eps X X X X X ussian X X X X
 | x | t X X X X X X rement X X X X X ps X X X X | t X X X X X X X X rement X X X X X X
 | | t X X X X X X | |

 | t X X X X X X | | t X X X X X X

 | t X X X X X X
 | t X X X X X X X rement X X X X X X | t X X X X X X X rement X X X X X X | | x x x x x x | t X X X X X X

 | ement X X X X X X
X X X X | ement X X X X X
X X X
 | ement X X X X X X X X | cement X X X X X X X X X
 | ment X X X X X
X X X | t X X X X X X X rement X X X X X
 | ement X X X X X X X X | ement X X X X X X X
 | ment X X X X X
X X X
 | X X X X X
 | X X X X X | | t X X X X X X |
 | t X X X X X X
 | | t X X X X X X | |
 | | |
 | | | |
| | | st X

 | x

 | St X
 | St X

 | st X

 | st X

 | st X X X X X X X crement X X X X X X eps X X X X X ussian X X X X
 | x

 | st X X X X X X X crement X X X X X X eps X X X X X ussian X X X X
 | x | t X X X X X X rement X X X X X ps X X X X | t X X X X X X X X rement X X X X X X
 | | t X X X X X X | |

 | t X X X X X X | | t X X X X X X

 | t X X X X X X
 | t X X X X X X X rement X X X X X X | t X X X X X X X rement X X X X X X | | x x x x x x | t X X X X X X

 | ement X X X X X X
X X X X | ement X X X X X
X X X
 | ement X X X X X X X X | cement X X X X X X X X X
 | ment X X X X X
X X X | t X X X X X X X rement X X X X X
 | ement X X X X X X X X | ement X X X X X X X
 | ment X X X X X
X X X
 | X X X X X
 | X X X X X | | t X X X X X X |
 | t X X X X X X
 | | t X X X X X X | |
 | | |
 | | | |
| | | st X

 | x

 | St X
 | St X

 | st X

 | st X

 | st X X X X X X X crement X X X X X X eps X X X X X ussian X X X X
 | x

 | st X X X X X X X crement X X X X X X eps X X X X X ussian X X X X
 | x | t X X X X X X rement X X X X X ps X X X X | t X X X X X X X X rement X X X X X X
 | | t X X X X X X | |

 | t X X X X X X | | t X X X X X X

 | t X X X X X X
 | t X X X X X X X rement X X X X X X | t X X X X X X X rement X X X X X X | | x x x x x x | t X X X X X X

 | ement X X X X X X
X X X X | ement X X X X X
X X X
 | ement X X X X X X X X | cement X X X X X X X X X
 | ment X X X X X
X X X | t X X X X X X X rement X X X X X
 | ement X X X X X X X X | ement X X X X X X X
 | ment X X X X X
X X X
 | X X X X X
 | X X X X X | | t X X X X X X |
 | t X X X X X X
 | | t X X X X X X | |
 | | |
 | | | |
| | | st X

 | x

 | St X
 | St X

 | st X

 | st X

 | st X X X X X X X crement X X X X X X eps X X X X X ussian X X X X
 | x

 | st X X X X X X X crement X X X X X X eps X X X X X ussian X X X X
 | x | t X X X X X X rement X X X X X ps X X X X | t X X X X X X X X rement X X X X X X
 | | t X X X X X X | |

 | t X X X X X X | | t X X X X X X

 | t X X X X X X
 | t X X X X X X X rement X X X X X X | t X X X X X X X rement X X X X X X | | x x x x x x | t X X X X X X

 | ement X X X X X X
X X X X | ement X X X X X
X X X
 | ement X X X X X X X X | cement X X X X X X X X X X X X X X X X X X X
 | ment X X X X X
X X X | t X X X X X X X rement X X X X X
 | ement X X X X X X X X | ement X X X X X X X
 | ment X X X X X
X X X
 | X X X X X
 | X X X X X | | t X X X X X X |
 | t X X X X X X
 | | t X X X X X X | |
 | | |
 | | | |
| orner XXXXXXXX | | st X

 | x

 | St X
 | St X

 | st X

 | st X

 | st X X X X X X X crement X X X X X X eps X X X X X ussian X X X X
 | x

 | st X X X X X X X crement X X X X X X eps X X X X X ussian X X X X
 | x | t X X X X X X rement X X X X X ps X X X X | t X X X X X X X X rement X X X X X X
 | | t X X X X X X | |

 | t X X X X X X | | t X X X X X X

 | t X X X X X X
 | t X X X X X X X rement X X X X X X | t X X X X X X X rement X X X X X X | | x x x x x x | t X X X X X X

 | ement X X X X X X
X X X X | ement X X X X X
X X X
 | ement X X X X X X X X | cement X X X X X X X X X X X X X X X X X X X
 | ment X X X X X
X X X | t X X X X X X X rement X X X X X
 | ement X X X X X X X X | ement X X X X X X X
 | ment X X X X X
X X X
 | X X X X X
 | X X X X X | | t X X X X X X |
 | t X X X X X X
 | | t X X X X X X | |
 | | |
 | | | |
| orner X X X X X X | | x

 | erement X X X X X
eps X X X X X
assian X X

 | ZrementXXXXEpsXXXXIssianXX
 | CrementXXXXEpsXXXXIssianXX

 | Zrement X </td <td>Crement X<!--</td--><td>crement X<!--</td--><td>ZrementXXXXepsXXXXussianXX</td><td>crement X
 X X<!--</td--><td>erement X X X X X
eps X X X X X
Issian X X</td><td>rement X X X X
ps X X X X</td><td>rement X X X X</td><td></td><td></td><td></td><td></td><td></td><td></td><td></td><td></td><td>rement X X X X</td><td>rement X X X X</td><td></td><td></td><td></td><td>ement X X X</td><td>ement X X X</td><td>ement X X X</td><td>cement X X X</td><td>ment X X X</td><td>rement X X X X</td><td>ement X X X</td><td>ement X X X</td><td>ment X X X</td><td></td><td></td><td></td><td></td><td></td><td></td><td></td><td></td><td></td><td></td><td>X X X X X</td><td>X X X X X</td><td>X X Y Y V</td><td></td><td></td></td></td></td>

 | Crement X </td <td>crement X<!--</td--><td>ZrementXXXXepsXXXXussianXX</td><td>crement X<!--</td--><td>erement X X X X X
eps X X X X X
Issian X X</td><td>rement X X X X
ps X X X X</td><td>rement X X X X</td><td></td><td></td><td></td><td></td><td></td><td></td><td></td><td></td><td>rement X X X X</td><td>rement X X X X</td><td></td><td></td><td></td><td>ement X X X</td><td>ement X X X</td><td>ement X X X</td><td>cement X X X</td><td>ment X X X</td><td>rement X X X X</td><td>ement X X X</td><td>ement X X X</td><td>ment X X X</td><td></td><td></td><td></td><td></td><td></td><td></td><td></td><td></td><td></td><td></td><td>X X X X X</td><td>X X X X X</td><td>X X Y Y V</td><td></td><td></td></td></td>

 | crement X </td <td>ZrementXXXXepsXXXXussianXX</td> <td>crement X<!--</td--><td>erement X X X X X
eps X X X X X
Issian X X</td><td>rement X X X X
ps X X X X</td><td>rement X X X X</td><td></td><td></td><td></td><td></td><td></td><td></td><td></td><td></td><td>rement X X X X</td><td>rement X X X X</td><td></td><td></td><td></td><td>ement X X X</td><td>ement X X X</td><td>ement X X X</td><td>cement X X X</td><td>ment X X X</td><td>rement X X X X</td><td>ement X X X</td><td>ement X X X</td><td>ment X X X</td><td></td><td></td><td></td><td></td><td></td><td></td><td></td><td></td><td></td><td></td><td>X X X X X</td><td>X X X X X</td><td>X X Y Y V</td><td></td><td></td></td>
 | ZrementXXXXepsXXXXussianXX

 | crement X </td <td>erement X X X X X
eps X X X X X
Issian X X</td> <td>rement X X X X
ps X X X X</td> <td>rement X X X X</td> <td></td> <td></td> <td></td> <td></td> <td></td> <td></td> <td></td> <td></td> <td>rement X X X X</td> <td>rement X X X X</td> <td></td> <td></td> <td></td> <td>ement X X X</td> <td>ement X X X</td> <td>ement X X X</td> <td>cement X X X</td> <td>ment X X X</td> <td>rement X X X X</td> <td>ement X X X</td> <td>ement X X X</td> <td>ment X X X</td> <td></td> <td>X X X X X</td> <td>X X X X X</td> <td>X X Y Y V</td> <td></td> <td></td>
 | erement X X X X X
eps X X X X X
Issian X X | rement X X X X
ps X X X X | rement X X X X |
 | | |

 | | |

 |
 | rement X X X X | rement X X X X | | |

 | ement X X X | ement X X X
 | ement X X X | cement X X X
 | ment X X X | rement X X X X
 | ement X X X | ement X X X
 | ment X X X
 |
 | | | |
 |
 | | |
 | | X X X X X | X X X X X
 | X X Y Y V | | |
| | | x

 | erement X X X X X
eps X X X X X
assian X X

 | ZrementXXXXEpsXXXXIssianXX
 | CrementXXXXEpsXXXXIssianXX

 | Zrement X </td <td>Crement X<!--</td--><td>crement X<!--</td--><td>ZrementXXXXepsXXXXussianXX</td><td>crement X
 X X<!--</td--><td>erement X X X X X
eps X X X X X
Issian X X</td><td>rement X X X X
ps X X X X</td><td>rement X X X X</td><td></td><td></td><td></td><td></td><td></td><td></td><td></td><td></td><td>rement X X X X</td><td>rement X X X X</td><td></td><td></td><td></td><td>ement X X X</td><td>ement X X X</td><td>ement X X X</td><td>cement X X X</td><td>ment X X X</td><td>rement X X X X</td><td>ement X X X</td><td>ement X X X</td><td>ment X X X</td><td></td><td></td><td></td><td></td><td></td><td></td><td></td><td></td><td></td><td></td><td>X X X X X</td><td></td><td></td><td></td><td></td></td></td></td>

 | Crement X </td <td>crement X<!--</td--><td>ZrementXXXXepsXXXXussianXX</td><td>crement X<!--</td--><td>erement X X X X X
eps X X X X X
Issian X X</td><td>rement X X X X
ps X X X X</td><td>rement X X X X</td><td></td><td></td><td></td><td></td><td></td><td></td><td></td><td></td><td>rement X X X X</td><td>rement X X X X</td><td></td><td></td><td></td><td>ement X X X</td><td>ement X X X</td><td>ement X X X</td><td>cement X X X</td><td>ment X X X</td><td>rement X X X X</td><td>ement X X X</td><td>ement X X X</td><td>ment X X X</td><td></td><td></td><td></td><td></td><td></td><td></td><td></td><td></td><td></td><td></td><td>X X X X X</td><td></td><td></td><td></td><td></td></td></td>

 | crement X </td <td>ZrementXXXXepsXXXXussianXX</td> <td>crement X<!--</td--><td>erement X X X X X
eps X X X X X
Issian X X</td><td>rement X X X X
ps X X X X</td><td>rement X X X X</td><td></td><td></td><td></td><td></td><td></td><td></td><td></td><td></td><td>rement X X X X</td><td>rement X X X X</td><td></td><td></td><td></td><td>ement X X X</td><td>ement X X X</td><td>ement X X X</td><td>cement X X X</td><td>ment X X X</td><td>rement X X X X</td><td>ement X X X</td><td>ement X X X</td><td>ment X X X</td><td></td><td></td><td></td><td></td><td></td><td></td><td></td><td></td><td></td><td></td><td>X X X X X</td><td></td><td></td><td></td><td></td></td>
 | ZrementXXXXepsXXXXussianXX

 | crement X </td <td>erement X X X X X
eps X X X X X
Issian X X</td> <td>rement X X X X
ps X X X X</td> <td>rement X X X X</td> <td></td> <td></td> <td></td> <td></td> <td></td> <td></td> <td></td> <td></td> <td>rement X X X X</td> <td>rement X X X X</td> <td></td> <td></td> <td></td> <td>ement X X X</td> <td>ement X X X</td> <td>ement X X X</td> <td>cement X X X</td> <td>ment X X X</td> <td>rement X X X X</td> <td>ement X X X</td> <td>ement X X X</td> <td>ment X X X</td> <td></td> <td>X X X X X</td> <td></td> <td></td> <td></td> <td></td>
 | erement X X X X X
eps X X X X X
Issian X X | rement X X X X
ps X X X X | rement X X X X |
 | | |

 | | |

 |
 | rement X X X X | rement X X X X | | |

 | ement X X X | ement X X X
 | ement X X X | cement X X X
 | ment X X X | rement X X X X
 | ement X X X | ement X X X
 | ment X X X
 |
 | | | |
 |
 | | | |
 | | X X X X X |
 | | | |
| | | x

 | erement X X X X X
eps X X X X X
assian X X

 | ZrementXXXXEpsXXXXIssianXX
 | CrementXXXXEpsXXXXIssianXX

 | Zrement X </td <td>Crement X<!--</td--><td>crement X<!--</td--><td>ZrementXXXXepsXXXXussianXX</td><td>crement X
 X X<!--</td--><td>erement X X X X X
eps X X X X X
Issian X X</td><td>rement X X X X
ps X X X X</td><td>rement X X X X</td><td></td><td></td><td></td><td></td><td></td><td></td><td></td><td></td><td>rement X X X X</td><td>rement X X X X</td><td></td><td></td><td></td><td>ement X X X</td><td>ement X X X</td><td>ement X X X</td><td>cement X X X</td><td>ment X X X</td><td>rement X X X X</td><td>ement X X X</td><td>ement X X X</td><td>ment X X X</td><td></td><td></td><td></td><td></td><td></td><td></td><td></td><td></td><td></td><td></td><td></td><td></td><td></td><td></td><td></td></td></td></td>

 | Crement X </td <td>crement X<!--</td--><td>ZrementXXXXepsXXXXussianXX</td><td>crement X<!--</td--><td>erement X X X X X
eps X X X X X
Issian X X</td><td>rement X X X X
ps X X X X</td><td>rement X X X X</td><td></td><td></td><td></td><td></td><td></td><td></td><td></td><td></td><td>rement X X X X</td><td>rement X X X X</td><td></td><td></td><td></td><td>ement X X X</td><td>ement X X X</td><td>ement X X X</td><td>cement X X X</td><td>ment X X X</td><td>rement X X X X</td><td>ement X X X</td><td>ement X X X</td><td>ment X X X</td><td></td><td></td><td></td><td></td><td></td><td></td><td></td><td></td><td></td><td></td><td></td><td></td><td></td><td></td><td></td></td></td>

 | crement X </td <td>ZrementXXXXepsXXXXussianXX</td> <td>crement X<!--</td--><td>erement X X X X X
eps X X X X X
Issian X X</td><td>rement X X X X
ps X X X X</td><td>rement X X X X</td><td></td><td></td><td></td><td></td><td></td><td></td><td></td><td></td><td>rement X X X X</td><td>rement X X X X</td><td></td><td></td><td></td><td>ement X X X</td><td>ement X X X</td><td>ement X X X</td><td>cement X X X</td><td>ment X X X</td><td>rement X X X X</td><td>ement X X X</td><td>ement X X X</td><td>ment X X X</td><td></td><td></td><td></td><td></td><td></td><td></td><td></td><td></td><td></td><td></td><td></td><td></td><td></td><td></td><td></td></td>
 | ZrementXXXXepsXXXXussianXX

 | crement X </td <td>erement X X X X X
eps X X X X X
Issian X X</td> <td>rement X X X X
ps X X X X</td> <td>rement X X X X</td> <td></td> <td></td> <td></td> <td></td> <td></td> <td></td> <td></td> <td></td> <td>rement X X X X</td> <td>rement X X X X</td> <td></td> <td></td> <td></td> <td>ement X X X</td> <td>ement X X X</td> <td>ement X X X</td> <td>cement X X X</td> <td>ment X X X</td> <td>rement X X X X</td> <td>ement X X X</td> <td>ement X X X</td> <td>ment X X X</td> <td></td>
 | erement X X X X X
eps X X X X X
Issian X X | rement X X X X
ps X X X X | rement X X X X |
 | | |

 | | |

 |
 | rement X X X X | rement X X X X | | |

 | ement X X X | ement X X X
 | ement X X X | cement X X X
 | ment X X X | rement X X X X
 | ement X X X | ement X X X
 | ment X X X
 |
 | | | |
 |
 | | | |
 | | |
 | | | |
| | | x

 | erement X X X X X
eps X X X X X
assian X X

 | ZrementXXXXEpsXXXXIssianXX
 | CrementXXXXEpsXXXXIssianXX

 | Zrement X </td <td>Crement X<!--</td--><td>crement X<!--</td--><td>ZrementXXXXepsXXXXussianXX</td><td>crement X
 X X<!--</td--><td>erement X X X X X
eps X X X X X
Issian X X</td><td>rement X X X X
ps X X X X</td><td>rement X X X X</td><td></td><td></td><td></td><td></td><td></td><td></td><td></td><td></td><td>rement X X X X</td><td>rement X X X X</td><td></td><td></td><td></td><td>ement X X X</td><td>ement X X X</td><td>ement X X X</td><td>cement X X X</td><td>ment X X X</td><td>rement X X X X</td><td>ement X X X</td><td>ement X X X</td><td>ment X X X</td><td></td><td></td><td></td><td></td><td></td><td></td><td></td><td></td><td></td><td></td><td></td><td></td><td></td><td></td><td></td></td></td></td>

 | Crement X </td <td>crement X<!--</td--><td>ZrementXXXXepsXXXXussianXX</td><td>crement X<!--</td--><td>erement X X X X X
eps X X X X X
Issian X X</td><td>rement X X X X
ps X X X X</td><td>rement X X X X</td><td></td><td></td><td></td><td></td><td></td><td></td><td></td><td></td><td>rement X X X X</td><td>rement X X X X</td><td></td><td></td><td></td><td>ement X X X</td><td>ement X X X</td><td>ement X X X</td><td>cement X X X</td><td>ment X X X</td><td>rement X X X X</td><td>ement X X X</td><td>ement X X X</td><td>ment X X X</td><td></td><td></td><td></td><td></td><td></td><td></td><td></td><td></td><td></td><td></td><td></td><td></td><td></td><td></td><td></td></td></td>

 | crement X </td <td>ZrementXXXXepsXXXXussianXX</td> <td>crement X<!--</td--><td>erement X X X X X
eps X X X X X
Issian X X</td><td>rement X X X X
ps X X X X</td><td>rement X X X X</td><td></td><td></td><td></td><td></td><td></td><td></td><td></td><td></td><td>rement X X X X</td><td>rement X X X X</td><td></td><td></td><td></td><td>ement X X X</td><td>ement X X X</td><td>ement X X X</td><td>cement X X X</td><td>ment X X X</td><td>rement X X X X</td><td>ement X X X</td><td>ement X X X</td><td>ment X X X</td><td></td><td></td><td></td><td></td><td></td><td></td><td></td><td></td><td></td><td></td><td></td><td></td><td></td><td></td><td></td></td>
 | ZrementXXXXepsXXXXussianXX

 | crement X </td <td>erement X X X X X
eps X X X X X
Issian X X</td> <td>rement X X X X
ps X X X X</td> <td>rement X X X X</td> <td></td> <td></td> <td></td> <td></td> <td></td> <td></td> <td></td> <td></td> <td>rement X X X X</td> <td>rement X X X X</td> <td></td> <td></td> <td></td> <td>ement X X X</td> <td>ement X X X</td> <td>ement X X X</td> <td>cement X X X</td> <td>ment X X X</td> <td>rement X X X X</td> <td>ement X X X</td> <td>ement X X X</td> <td>ment X X X</td> <td></td>
 | erement X X X X X
eps X X X X X
Issian X X | rement X X X X
ps X X X X | rement X X X X |
 | | |

 | | |

 |
 | rement X X X X | rement X X X X | | |

 | ement X X X | ement X X X
 | ement X X X | cement X X X
 | ment X X X | rement X X X X
 | ement X X X | ement X X X
 | ment X X X
 |
 | | | |
 |
 | | | |
 | | |
 | | | |
| | | x

 | erement X X X X X
eps X X X X X
assian X X

 | ZrementXXXXEpsXXXXIssianXX
 | CrementXXXXEpsXXXXIssianXX

 | Zrement X </td <td>Crement X<!--</td--><td>crement X<!--</td--><td>ZrementXXXXepsXXXXussianXX</td><td>crement X
 X X<!--</td--><td>erement X X X X X
eps X X X X X
Issian X X</td><td>rement X X X X
ps X X X X</td><td>rement X X X X</td><td></td><td></td><td></td><td></td><td></td><td></td><td></td><td></td><td>rement X X X X</td><td>rement X X X X</td><td></td><td></td><td></td><td>ement X X X</td><td>ement X X X</td><td>ement X X X</td><td>cement X X X</td><td>ment X X X</td><td>rement X X X X</td><td>ement X X X</td><td>ement X X X</td><td>ment X X X</td><td></td><td></td><td></td><td></td><td></td><td></td><td></td><td></td><td></td><td></td><td></td><td></td><td></td><td></td><td> A A ¥</td></td></td></td>

 | Crement X </td <td>crement X<!--</td--><td>ZrementXXXXepsXXXXussianXX</td><td>crement X<!--</td--><td>erement X X X X X
eps X X X X X
Issian X X</td><td>rement X X X X
ps X X X X</td><td>rement X X X X</td><td></td><td></td><td></td><td></td><td></td><td></td><td></td><td></td><td>rement X X X X</td><td>rement X X X X</td><td></td><td></td><td></td><td>ement X X X</td><td>ement X X X</td><td>ement X X X</td><td>cement X X X</td><td>ment X X X</td><td>rement X X X X</td><td>ement X X X</td><td>ement X X X</td><td>ment X X X</td><td></td><td></td><td></td><td></td><td></td><td></td><td></td><td></td><td></td><td></td><td></td><td></td><td></td><td></td><td> A A ¥</td></td></td>

 | crement X </td <td>ZrementXXXXepsXXXXussianXX</td> <td>crement X<!--</td--><td>erement X X X X X
eps X X X X X
Issian X X</td><td>rement X X X X
ps X X X X</td><td>rement X X X X</td><td></td><td></td><td></td><td></td><td></td><td></td><td></td><td></td><td>rement X X X X</td><td>rement X X X X</td><td></td><td></td><td></td><td>ement X X X</td><td>ement X X X</td><td>ement X X X</td><td>cement X X X</td><td>ment X X X</td><td>rement X X X X</td><td>ement X X X</td><td>ement X X X</td><td>ment X X X</td><td></td><td></td><td></td><td></td><td></td><td></td><td></td><td></td><td></td><td></td><td></td><td></td><td></td><td></td><td> A A ¥</td></td>
 | ZrementXXXXepsXXXXussianXX

 | crement X </td <td>erement X X X X X
eps X X X X X
Issian X X</td> <td>rement X X X X
ps X X X X</td> <td>rement X X X X</td> <td></td> <td></td> <td></td> <td></td> <td></td> <td></td> <td></td> <td></td> <td>rement X X X X</td> <td>rement X X X X</td> <td></td> <td></td> <td></td> <td>ement X X X</td> <td>ement X X X</td> <td>ement X X X</td> <td>cement X X X</td> <td>ment X X X</td> <td>rement X X X X</td> <td>ement X X X</td> <td>ement X X X</td> <td>ment X X X</td> <td></td> <td> A A ¥</td>
 | erement X X X X X
eps X X X X X
Issian X X | rement X X X X
ps X X X X | rement X X X X |
 | | |

 | | |

 |
 | rement X X X X | rement X X X X | | |

 | ement X X X | ement X X X
 | ement X X X | cement X X X
 | ment X X X | rement X X X X
 | ement X X X | ement X X X
 | ment X X X
 |
 | | | |
 |
 | | | |
 | | |
 | | | A A ¥ |
| ist X X X X X X | | x

 | erement X X X X X
eps X X X X X
assian X X

 | ZrementXXXXEpsXXXXIssianXX
 | CrementXXXXEpsXXXXIssianXX

 | Zrement X </td <td>Crement X<!--</td--><td>crement X<!--</td--><td>ZrementXXXXepsXXXXussianXX</td><td>crement X
 X X<!--</td--><td>erement X X X X X
eps X X X X X
Issian X X</td><td>rement X X X X
ps X X X X</td><td>rement X X X X</td><td></td><td></td><td></td><td></td><td></td><td></td><td></td><td></td><td>rement X X X X</td><td>rement X X X X</td><td></td><td></td><td></td><td>ement X X X</td><td>ement X X X</td><td>ement X X X</td><td>cement X X X</td><td>ment X X X</td><td>rement X X X X</td><td>ement X X X</td><td>ement X X X</td><td>ment X X X</td><td></td><td></td><td></td><td></td><td></td><td></td><td></td><td></td><td></td><td></td><td></td><td></td><td></td><td></td><td></td></td></td></td>

 | Crement X </td <td>crement X<!--</td--><td>ZrementXXXXepsXXXXussianXX</td><td>crement X<!--</td--><td>erement X X X X X
eps X X X X X
Issian X X</td><td>rement X X X X
ps X X X X</td><td>rement X X X X</td><td></td><td></td><td></td><td></td><td></td><td></td><td></td><td></td><td>rement X X X X</td><td>rement X X X X</td><td></td><td></td><td></td><td>ement X X X</td><td>ement X X X</td><td>ement X X X</td><td>cement X X X</td><td>ment X X X</td><td>rement X X X X</td><td>ement X X X</td><td>ement X X X</td><td>ment X X X</td><td></td><td></td><td></td><td></td><td></td><td></td><td></td><td></td><td></td><td></td><td></td><td></td><td></td><td></td><td></td></td></td>

 | crement X </td <td>ZrementXXXXepsXXXXussianXX</td> <td>crement X<!--</td--><td>erement X X X X X
eps X X X X X
Issian X X</td><td>rement X X X X
ps X X X X</td><td>rement X X X X</td><td></td><td></td><td></td><td></td><td></td><td></td><td></td><td></td><td>rement X X X X</td><td>rement X X X X</td><td></td><td></td><td></td><td>ement X X X</td><td>ement X X X</td><td>ement X X X</td><td>cement X X X</td><td>ment X X X</td><td>rement X X X X</td><td>ement X X X</td><td>ement X X X</td><td>ment X X X</td><td></td><td></td><td></td><td></td><td></td><td></td><td></td><td></td><td></td><td></td><td></td><td></td><td></td><td></td><td></td></td>
 | ZrementXXXXepsXXXXussianXX

 | crement X </td <td>erement X X X X X
eps X X X X X
Issian X X</td> <td>rement X X X X
ps X X X X</td> <td>rement X X X X</td> <td></td> <td></td> <td></td> <td></td> <td></td> <td></td> <td></td> <td></td> <td>rement X X X X</td> <td>rement X X X X</td> <td></td> <td></td> <td></td> <td>ement X X X</td> <td>ement X X X</td> <td>ement X X X</td> <td>cement X X X</td> <td>ment X X X</td> <td>rement X X X X</td> <td>ement X X X</td> <td>ement X X X</td> <td>ment X X X</td> <td></td>
 | erement X X X X X
eps X X X X X
Issian X X | rement X X X X
ps X X X X | rement X X X X |
 | | |

 | | |

 |
 | rement X X X X | rement X X X X | | |

 | ement X X X | ement X X X
 | ement X X X | cement X X X
 | ment X X X | rement X X X X
 | ement X X X | ement X X X
 | ment X X X
 |
 | | | |
 |
 | | | |
 | | |
 | | | |
| IST I X X X X X | | x

 | erement X X X X X
eps X X X X X
assian X X

 | ZrementXXXXEpsXXXXIssianXX
 | CrementXXXXEpsXXXXIssianXX

 | Zrement X </td <td>Crement X<!--</td--><td>crement X<!--</td--><td>ZrementXXXXepsXXXXussianXX</td><td>crement X
 X X<!--</td--><td>erement X X X X X
eps X X X X X
Issian X X</td><td>rement X X X X
ps X X X X</td><td>rement X X X X</td><td></td><td></td><td></td><td></td><td></td><td></td><td></td><td></td><td>rement X X X X</td><td>rement X X X X</td><td></td><td></td><td></td><td>ement X X X</td><td>ement X X X</td><td>ement X X X</td><td>cement X X X</td><td>ment X X X</td><td>rement X X X X</td><td>ement X X X</td><td>ement X X X</td><td>ment X X X</td><td></td><td></td><td></td><td></td><td></td><td></td><td></td><td></td><td></td><td></td><td></td><td></td><td></td><td></td><td></td></td></td></td>

 | Crement X </td <td>crement X<!--</td--><td>ZrementXXXXepsXXXXussianXX</td><td>crement X<!--</td--><td>erement X X X X X
eps X X X X X
Issian X X</td><td>rement X X X X
ps X X X X</td><td>rement X X X X</td><td></td><td></td><td></td><td></td><td></td><td></td><td></td><td></td><td>rement X X X X</td><td>rement X X X X</td><td></td><td></td><td></td><td>ement X X X</td><td>ement X X X</td><td>ement X X X</td><td>cement X X X</td><td>ment X X X</td><td>rement X X X X</td><td>ement X X X</td><td>ement X X X</td><td>ment X X X</td><td></td><td></td><td></td><td></td><td></td><td></td><td></td><td></td><td></td><td></td><td></td><td></td><td></td><td></td><td></td></td></td>

 | crement X </td <td>ZrementXXXXepsXXXXussianXX</td> <td>crement X<!--</td--><td>erement X X X X X
eps X X X X X
Issian X X</td><td>rement X X X X
ps X X X X</td><td>rement X X X X</td><td></td><td></td><td></td><td></td><td></td><td></td><td></td><td></td><td>rement X X X X</td><td>rement X X X X</td><td></td><td></td><td></td><td>ement X X X</td><td>ement X X X</td><td>ement X X X</td><td>cement X X X</td><td>ment X X X</td><td>rement X X X X</td><td>ement X X X</td><td>ement X X X</td><td>ment X X X</td><td></td><td></td><td></td><td></td><td></td><td></td><td></td><td></td><td></td><td></td><td></td><td></td><td></td><td></td><td></td></td>
 | ZrementXXXXepsXXXXussianXX

 | crement X </td <td>erement X X X X X
eps X X X X X
Issian X X</td> <td>rement X X X X
ps X X X X</td> <td>rement X X X X</td> <td></td> <td></td> <td></td> <td></td> <td></td> <td></td> <td></td> <td></td> <td>rement X X X X</td> <td>rement X X X X</td> <td></td> <td></td> <td></td> <td>ement X X X</td> <td>ement X X X</td> <td>ement X X X</td> <td>cement X X X</td> <td>ment X X X</td> <td>rement X X X X</td> <td>ement X X X</td> <td>ement X X X</td> <td>ment X X X</td> <td></td>
 | erement X X X X X
eps X X X X X
Issian X X | rement X X X X
ps X X X X | rement X X X X |
 | | |

 | | |

 |
 | rement X X X X | rement X X X X | | |

 | ement X X X | ement X X X
 | ement X X X | cement X X X
 | ment X X X | rement X X X X
 | ement X X X | ement X X X
 | ment X X X
 |
 | | | |
 |
 | | | |
 | | |
 | | | |
| | | eps X X X X

 | eps X X X X X
ussian X X

 | eps X X X X X
Issian X X
 | eps X X X X X
Issian X X

 | eps X X X X X
ussian X X

 | eps X X X X X
ussian X X

 | eps X X X X X
ussian X X
 | eps X X X X X
Issian X X

 | eps X X X X 2
ussian X X
 | eps X X X X X X | ps X X X X |
 | rement X X X X | rement X X X X | rement X X X | ement X X Y

 | rement X X X X | rement v v v | rement X X X

 | rement X X X
 | | | rement X X X | rement X X X | rement X X X

 | |
 | |
 | |
 | |
 |
 | rement X X X
 | ement X X X | rement X X X | rement X X X | ement X X X
 | rement X X X X
 | ement X X X | rement X X X Y | |
 | | |
 | | | |
| | | eps X X X X

 | eps X X X X X
ussian X X

 | eps X X X X X
Issian X X
 | eps X X X X X
Issian X X

 | eps X X X X X
ussian X X

 | eps X X X X X
ussian X X

 | eps X X X X X
ussian X X
 | eps X X X X X
Issian X X

 | eps X X X X 2
ussian X X
 | eps X X X X X X | ps X X X X |
 | rement X X X | rement X X X X | rement I X X X X | rement IXXX Y

 | rement IX Y Y | | rement IXXXX

 | rement X X X
 | | | rement X X X | rement X X X | rement X X X

 | |
 | |
 | |
 | |
 |
 | rement X X X
 | ement X X X | cement X X X | rement X X X | rement X X X
 | rement X X X X
 | rement I X X X X | rement IXXX ^V | |
 | | |
 | | | |
| acrement X X X | | eps X X X X

 | eps X X X X X
ussian X X

 | eps X X X X X
Issian X X
 | eps X X X X X
Issian X X

 | eps X X X X X
ussian X X

 | eps X X X X X
ussian X X

 | eps X X X X X
ussian X X
 | eps X X X X X
Issian X X

 | eps X X X X 2
ussian X X
 | eps X X X X X X | ps X X X X |
 | | | | Concerns to the second se

 | | | Contraction of the second
second se
 |
 | | | | |

 | |
 | |
 | |
 | |
 |
 |
 | | | |
 |
 | | | |
 | rement IVVV | amont I II II II |
 | | | |
| | | eps X X X X

 | eps X X X X X
ussian X X

 | eps X X X X X
Issian X X
 | eps X X X X X
Issian X X

 | eps X X X X X
ussian X X

 | eps X X X X X
ussian X X

 | eps X X X X X
ussian X X
 | eps X X X X X
Issian X X

 | eps X X X X 2
ussian X X
 | eps X X X X X X | ps X X X X |
 | | | |

 | | |

 |
 | | | | |

 | |
 | |
 | |
 | |
 |
 |
 | | | |
 |
 | 4 | |
 | | | amont V V V
 | | amont V V V | amont V V V |
| | | -

 | x X

 | X X
 | X X

 | ussian X X

 | ussian X X

 | ussian X X
 | X X

 | ussian X X
 | issian X X | |
 | | | |

 | | |

 |
 | | | | |

 | |
 | |
 | Y V V |
 | |
 |
 |
 | | · · · · · · · · · · · · · · · · · · · | |
 |
 | · 4 | |
 | | ement. I X X X | ement IXXX
 | | ement XXX | ement XXX |
| | | -

 | x X

 | X X
 | X X

 | ussian X X

 | ussian X X

 | ussian X X
 | X X

 | ussian X X
 | issian X X | |
 | · · · · · | | |

 | | - |

 |
 | · · · · · | · · · · · | | | l

 | |
 | |
 | |
 | | · · · · · · · ·
 |
 |
 | | | |
 |
 | | | 4
 | | | ement X X X
 | | ement X X X | ement X X X |
| | ment X X X X | -

 | x X

 | X X
 | X X

 | ussian X X

 | ussian X X

 | ussian X X
 | X X

 | ussian X X
 | issian X X | |
 | | | |

 | | |

 |
 | | | | |

 | |
 | , . | ¥
 | * |
 | |
 |
 |
 | | | |
 |
 | | | |
 | | |
 | ement X X X | | |
| | ment X X X X | -

 | x X

 | X X
 | X X

 | ussian X X

 | ussian X X

 | ussian X X
 | X X

 | ussian X X
 | issian X X | |
 | | | |

 | | |

 |
 | | | | |

 | | S I A X X
 | |
 | |
 | |
 |
 |
 | | | 37 37 37 |
 |
 | | | |
 | | |
 | ement X X X | | |
| | ment X X X X | ussian X X

 |

 |
 |

 |

 |

 |
 |

 |
 | | · · · · · |
 | | | |

 | | |

 |
 | | | | X X X |

 | |
 | |
 | |
 | | , , , X
 |
 |
 | | | |
 |
 | | | |
 | | |
 | ement X X X | | |
| - | ment X X X X | ıssian X X

 |

 |
 |

 |

 |

 |
 |

 |
 | | | · · · · · · · · · · · · · · · · · · ·
 | | | s X X X |

 | | |

 | s X X X
 | | | | ps X X X |

 | | 41
 | |
 | |
 | 41 |
 |
 | DS X X X
 | s X X X | | os I X X X |
 | S X X X X
 | | | |
 | | |
 | ement X X X | | |
| | ment X X X X | issian X X

 |

 |
 |

 |

 |

 |
 |

 |
 | | | -
 | | os XXX | os X X X Z |

 | | |

 | ps X X X Z
 | | | os X X X | eps X X X | ps X X X

 | |
 | | ==
 | | - I
 | |
 |
 | os X X X
 | s X X X | DS X X X | ps X X X | os X X X 2
 | ps X X X X
 | os IXXXX | | |
 | | |
 | ement X X X | | |
| | ment X X X X X
X X X X X |

 |

 |
 |

 |

 |

 |
 |

 |
 | | | ±
 | | | | x x x x

 | ps X X X X | ps X X X Z | ps X X X Z

 |
 | | | | - | •

 | |
 | |
 | |
 | |
 |
 |
 | | | |
 | - · · · · · · · · · · · · · · · · · · ·
 | | ps X X X X | ps X X X X
 | x x x | x x x | s X X X
 | ement X X X
5 X X X | x x x | s X X X |
| | ment X X X X X
X X X X X |

 |

 |
 |

 |

 |

 |
 |

 |
 | | | ±
 | | | | x x x x

 | ps X X X X | ps X X X Z | ps X X X Z

 |
 | | | | - | •

 | |
 | |
 | |
 | |
 |
 |
 | | | |
 | - · · · · · · · · · · · · · · · · · · ·
 | | ps X X X X | ps X X X X
 | x x x | x x x | s X X X
 | ement X X X
5 X X X | x x x | s X X X |
| | ment X X X X X
X X X X X |

 |

 |
 | 1 ml

 |

 |

 |
 |

 |
 | | | ±
 | | | | x x x x

 | ps X X X X | ps X X X Z | ps X X X Z

 |
 | | | | - | •

 | |
 | |
 | |
 | |
 |
 |
 | | | |
 | - · · · · · · · · · · · · · · · · · · ·
 | | ps X X X X | ps X X X X
 | x x x | x x x | s X X X
 | ement X X X
5 X X X | x x x | s X X X |
| | ment X X X X X
X X X X |

 |

 |
 |

 |

 |

 |
 |

 |
 | | | ±
 | | | | x x x x

 | ps X X X X | ps X X X Z | ps X X X Z

 |
 | | | | - | •

 | |
 | |
 | |
 | |
 |
 |
 | | | |
 | - · · · · · · · · · · · · · · · · · · ·
 | | ps X X X X | ps X X X X
 | x x x | x x x | s X X X
 | ement X X X
5 X X X | x x x | s X X X |
| | ment X X X X X
X X X X |

 |

 |
 |

 |

 |

 |
 |

 |
 | | | ±
 | | | | x x x x

 | ps X X X X | ps X X X Z | ps X X X Z

 |
 | | | | - | •

 | |
 | |
 | |
 | |
 |
 |
 | | | |
 | - · · · · · · · · · · · · · · · · · · ·
 | | ps X X X X | ps X X X X
 | x x x | x x x | s X X X
 | ement X X X
5 X X X | x x x | s X X X |
| | x |

 |

 |
 |

 |

 |

 |
 |

 |
 | | | ssian X X
 | ssian X X | ssian X X | ssian X X | os XXX X
sian XX

 | ps X X X 2
ssian X X | os XXXX
ssian XX | os X X X X
ssian X X

 | ssian X X
 | ssian X X | ssian X X | ssian X X | issian X X | ssian X X

 | sian X X | sian X X
 | sian X X | ssian X X
 | ian X X | ssian X X
 | sian X X | sian X X
 | ian X X
 | ssian X X
 | sian X X | ssian X X | ssian X X | sian X X
 | ssian X X
 | sian X X | ps X X X X X S
ssian X X | os X X X X
ssian X X
 | os X X X Sisian X X | os X X X
sian X X | s X X X
sian X X
 | ement X X X
s X X
sian X X | os X X X
sian X X | s X X X
sian X X |
| | x |

 |

 |
 |

 |

 |

 |
 |

 |
 | | | ssian X X
 | ssian X X | ssian X X | ssian X X | os XXX X
sian XX

 | ps X X X 2
ssian X X | os XXXX
ssian XX | os X X X X
ssian X X

 | ssian X X
 | ssian X X | ssian X X | ssian X X | issian X X | ssian X X

 | sian X X | sian X X
 | sian X X | ssian X X
 | ian X X | ssian X X
 | sian X X | sian X X
 | ian X X
 | ssian X X
 | sian X X | ssian X X | ssian X X | sian X X
 | ssian X X
 | sian X X | ps X X X X X S
ssian X X | os X X X X
ssian X X
 | os X X X Sisian X X | os X X X
sian X X | s X X X
sian X X
 | ement X X X
s X X
sian X X | os X X X
sian X X | s X X X
sian X X |
| | x |

 |

 |
 |

 |

 |

 |
 |

 |
 | | | ssian X X
 | ssian X X | ssian X X | ssian X X | os XXX X
sian XX

 | ps X X X 2
ssian X X | os XXXX
ssian XX | os X X X X
ssian X X

 | ssian X X
 | ssian X X | ssian X X | ssian X X | issian X X | ssian X X

 | sian X X | sian X X
 | sian X X | ssian X X
 | ian X X | ssian X X
 | sian X X | sian X X
 | ian X X
 | ssian X X
 | sian X X | ssian X X | ssian X X | sian X X
 | ssian X X
 | sian X X | ps X X X X X S
ssian X X | os X X X X
ssian X X
 | os X X X Sisian X X | os X X X
sian X X | s X X X
sian X X
 | ement X X X
s X X
sian X X | os X X X
sian X X | s X X X
sian X X |
| · · · · · · · · · · · · · · · · · · · | | -

 | Assian X X

 | Assian X X
 | Assian X X

 | Assian X X

 | Assian X X

 | Assian X X
 | Assian X X

 | Assian X X
 | issian X X | - · · · · · · · · · · · · · · · · · · · |
 | | | |

 | | |

 |
 | | | | • |

 | 1 1 1 1 |
 | |
 | |
 | |
 |
 |
 | | | |
 |
 | | | 4
 | | ement X X X | ement X X X
 | | rement X X X | ement X X X |
| | | rement X X X X 2
ps X X X X

 | rement X <td>rement X<td>rement X<td>rement X<td>rement X<td>rement X<td>rement X<td>rement X
X X<td>rement X<td>rement X X X X 2
ps X X X 2</td><td>rement X X X X</td><td></td><td></td><td></td><td></td><td></td><td></td><td></td><td></td><td>rement X X X X</td><td>rement X X X X</td><td></td><td></td><td></td><td>ement X X X</td><td>ement X X X</td><td>ement X X X</td><td>cement X X X</td><td>ment X X X</td><td>rement X X X X</td><td>ement X X X</td><td>ement X X X</td><td>ment X X X</td><td></td><td></td><td></td><td></td><td></td><td></td><td></td><td></td><td></td><td></td><td></td><td></td><td></td><td></td><td></td></td></td></td></td></td></td></td></td>
 | rement X <td>rement X<td>rement X<td>rement X<td>rement X<td>rement X<td>rement X<td>rement X<td>rement X X X X 2
ps X X X 2</td><td>rement X X X X</td><td></td><td></td><td></td><td></td><td></td><td></td><td></td><td></td><td>rement X X X X</td><td>rement X X X X</td><td></td><td></td><td></td><td>ement X X X</td><td>ement X X X</td><td>ement X X X</td><td>cement X X X</td><td>ment X X X</td><td>rement X X X X</td><td>ement X X X</td><td>ement X X X</td><td>ment X X X</td><td></td><td></td><td></td><td></td><td></td><td></td><td></td><td></td><td></td><td></td><td></td><td></td><td></td><td></td><td></td></td></td></td></td></td></td></td>
 | rement X <td>rement X X X X X X X X X
X X<td>rement X<td>rement X<td>rement X<td>rement X<td>rement X<td>rement X X X X 2
ps X X X 2</td><td>rement X X X X</td><td></td><td></td><td></td><td></td><td></td><td></td><td></td><td></td><td>rement X X X X</td><td>rement X X X X</td><td></td><td></td><td></td><td>ement X X X</td><td>ement X X X</td><td>ement X X X</td><td>cement X X X</td><td>ment X X X</td><td>rement X X X X</td><td>ement X X X</td><td>ement X X X</td><td>ment X X X</td><td></td><td></td><td></td><td></td><td></td><td></td><td></td><td></td><td></td><td></td><td></td><td></td><td></td><td></td><td></td></td></td></td></td></td></td>
 | rement X <td>rement X<td>rement X<td>rement X
 X X<td>rement X<td>rement X<td>rement X X X X 2
ps X X X 2</td><td>rement X X X X</td><td></td><td></td><td></td><td></td><td></td><td></td><td></td><td></td><td>rement X X X X</td><td>rement X X X X</td><td></td><td></td><td></td><td>ement X X X</td><td>ement X X X</td><td>ement X X X</td><td>cement X X X</td><td>ment X X X</td><td>rement X X X X</td><td>ement X X X</td><td>ement X X X</td><td>ment X X X</td><td></td><td></td><td></td><td></td><td></td><td></td><td></td><td></td><td></td><td></td><td></td><td></td><td></td><td></td><td></td></td></td></td></td></td>

 | rement X <td>rement X<td>rement X<td>rement X<td>rement X
 X X<td>rement X X X X 2
ps X X X 2</td><td>rement X X X X</td><td></td><td></td><td></td><td></td><td></td><td></td><td></td><td></td><td>rement X X X X</td><td>rement X X X X</td><td></td><td></td><td></td><td>ement X X X</td><td>ement X X X</td><td>ement X X X</td><td>cement X X X</td><td>ment X X X</td><td>rement X X X X</td><td>ement X X X</td><td>ement X X X</td><td>ment X X X</td><td></td><td></td><td></td><td></td><td></td><td></td><td></td><td></td><td></td><td></td><td></td><td></td><td></td><td></td><td></td></td></td></td></td>
 | rement X <td>rement X<td>rement X<td>rement X<td>rement X X X X 2
ps X X X 2</td><td>rement X X X X</td><td></td><td></td><td></td><td></td><td></td><td></td><td></td><td></td><td>rement X X X X</td><td>rement X X X X</td><td></td><td></td><td></td><td>ement X X X</td><td>ement X X X</td><td>ement X X X</td><td>cement X X X</td><td>ment X X X</td><td>rement X X X X</td><td>ement X X X</td><td>ement X X X</td><td>ment X X X</td><td></td><td></td><td></td><td></td><td></td><td></td><td></td><td></td><td></td><td></td><td></td><td></td><td></td><td></td><td></td></td></td></td>
 | rement X <td>rement X<td>rement X
 X X<td>rement X X X X 2
ps X X X 2</td><td>rement X X X X</td><td></td><td></td><td></td><td></td><td></td><td></td><td></td><td></td><td>rement X X X X</td><td>rement X X X X</td><td></td><td></td><td></td><td>ement X X X</td><td>ement X X X</td><td>ement X X X</td><td>cement X X X</td><td>ment X X X</td><td>rement X X X X</td><td>ement X X X</td><td>ement X X X</td><td>ment X X X</td><td></td><td></td><td></td><td></td><td></td><td></td><td></td><td></td><td></td><td></td><td></td><td></td><td></td><td></td><td></td></td></td>
 | rement X <td>rement X<td>rement X X X X 2
ps X X X 2</td><td>rement X X X X</td><td></td><td></td><td></td><td></td><td></td><td></td><td></td><td></td><td>rement X X X X</td><td>rement X X X X</td><td></td><td></td><td></td><td>ement X X X</td><td>ement X X X</td><td>ement X X X</td><td>cement X X X</td><td>ment X X X</td><td>rement X X X X</td><td>ement X X X</td><td>ement X X X</td><td>ment X X X</td><td></td><td></td><td></td><td></td><td></td><td></td><td></td><td></td><td></td><td></td><td></td><td></td><td></td><td></td><td></td></td>
 | rement X <td>rement X X X X 2
ps X X X 2</td> <td>rement X X X X</td> <td></td> <td></td> <td></td> <td></td> <td></td> <td></td> <td></td> <td></td> <td>rement X X X X</td> <td>rement X X X X</td> <td></td> <td></td> <td></td> <td>ement X X X</td> <td>ement X X X</td> <td>ement X X X</td> <td>cement X X X</td> <td>ment X X X</td> <td>rement X X X X</td> <td>ement X X X</td> <td>ement X X X</td> <td>ment X X X</td> <td></td> | rement X X X X 2
ps X X X 2 | rement X X X X |
 | | |

 | | |

 |
 | rement X X X X | rement X X X X | | |

 | ement X X X | ement X X X
 | ement X X X | cement X X X
 | ment X X X | rement X X X X
 | ement X X X | ement X X X
 | ment X X X
 |
 | | | |
 |
 | | | |
 | | |
 | | | |
| | · · · · · · · · · · · · · · · · · · · | erement X X X X X
eps X X X X

 | erement X X X X X
eps X X X X X
assian X X

 | erement X X X X X
eps X X X X X
assian X X
 | erement X X X X X
eps X X X X X
assian X X

 | erement X X X X X
eps X X X X X
assian X X

 | erement X X X X X
eps X X X X X
assian X X

 | erement X X X X X
eps X X X X X
assian X X
 | erement X X X X X
eps X X X X X
assian X X

 | erement X X X X 2
eps X X X X 2
assian X X
 | erement X X X X X
eps X X X X X
Issian X X | rement X X X X
ps X X X X | rement X X X X
 | | | |

 | | |

 |
 | rement X X X X | rement X X X X | | |

 | ement X X X | ement X X X
 | ement X X X | cement X X X
 | ment X X X | rement X X X X
 | ement X X X | ement X X X
 | ment X X X
 |
 | | | |
 |
 | | | |
 | | |
 | | | |
| | | rement X X X 2
ps X X X 2

 | rement X X X 2
ps X X X 2
ssian X X

 | rement X X X 22
ps X X X 23
ssian X X
 | rement X X X 22
ps X X X 23
ssian X X

 | rement X X X 22
ps X X X 23
ssian X X

 | rement X X X 22
ps X X X 23
ssian X X

 | rement X X X 22
ps X X X 23
ssian X X
 | rement X X X 22
ps X X X 23
ssian X X

 | rement X X X X 2
ps X X X 2
ssian X X
 | rement X X X 22
ps X X X 23
ssian X X | rement X X X 2
ps X X X 2 | rement X X X X
 | | | |

 | | |

 |
 | rement X X X X | rement X X X X | | |

 | ement X X X | ement X X X
 | ement X X X | cement X X X
 | ment X X X | rement X X X X
 | ement X X X | ement X X X
 | ment X X X
 |
 | | | |
 |
 | | | |
 | | |
 | | | |

A tapped delay line can be described by creating a separate parameter for each tap weight and grouping all the tap weights for a given tapped delay line in a single parameter group which is given the name of the tapped delay line. If in addition the individual tap weights are each given a name which is their tap number (i.e., "-1" is the name of the first precursor tap, "0" is the name of the main tap, "1" is the name of the first postcursor tap, etc.) and the tap weights are declared to be of type Tap, then the EDA platform can assume that the individual parameters are tap weights in a tapped delay line, and use that assumption to perform tasks such as optimization. The model developer is responsible for choosing whether or not to follow this convention.

```
The type Tap implies that the parameter takes on floating
           point values. Note that if the type Tap is used and the
           parameter name is not a number, this is an error condition
           for which EDA platform behavior is not specified.
_____
 Example of Parameter File
(mySampleAMI
                             Name given to the Parameter file
 (Description "Sample AMI File")
 (Reserved_Parameters
                            | Required heading
   (Ignore_Bits (Usage Info) (Type Integer) (Default 21)
    (Description "Ignore 21 Bits"))
   (Max_Init_Aggressors (Usage Info) (Type Integer)(Default 25))
   (Init_Returns_Impulse (Usage Info) (Type Boolean)(Default True))
   (GetWave_Exists (Usage Info) (Type Boolean) (Default True))
                             End Reserved Parameters
 )
 (Model_Specific
                             | Required heading
   (txtaps
    (-2 (Usage InOut)(Type Tap) (Range 0.1 -0.1 0.2)(Default 0.1)
       (Description "Second Precursor Tap"))
    (-1 (Usage InOut)(Type Tap) (Range 0.2 -0.4 0.4)(Default 0.2)
       (Description "First Precursor Tap"))
      (Usage InOut)(Type Tap) (Range 1 -1 2)(Default 1)
    (0)
       (Description "Main Tap"))
       (Usage InOut)(Type Tap) (Range 0.2 -0.4 0.4)(Default2 0.2)
    (1
       (Description "First Post cursor Tap"))
    (2 (Usage InOut)(Type Tap) (Range 0.1 -0.1 0.2)(Default 0.1)
       (Description "Second Post cursor Tap"))
   )
                             End txtaps
   (tx_freq_offset (Range 1 0 150) (Type UI) (Default 0))
 )
                             End Model Specific
)
                             End SampleAMI
Example of RX model in [Algorithmic Model]
_____
[Algorithmic Model]
Executable Windows_VisualStudio_32 example_rx.dll example_rx_params.ami
[End Algorithmic Model]
Example of TX model in [Algorithmic Model]:
[Algorithmic Model]
Executable Windows_VisualStudio_32 tx_getwave.dll tx_getwave_params.ami
Executable Solaris_cc_32 libtx_getwave.so tx_getwave_params.ami
[End Algorithmic Model]
_____
```

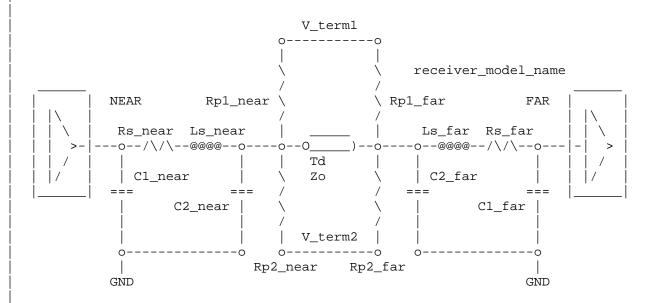
_____ _____ Section 6d TEST LOAD AND DATA DESCRIPTION ______ The [Test Load] and [Test Data] keywords are top-level keywords to provide reference waveforms against which IBIS model simulation results can be compared to determine the accuracy of the IBIS data and simulator implementation. Keyword: [Test Data] Required: No Description: Indicates the beginning of a set of Golden Waveforms and references the conditions under which they were derived. An IBIS file may contain any number of [Test Data] sections representing different driver and load combinations. Golden Waveforms are a set of waveforms simulated using known ideal test loads. They are useful in verifying the accuracy of behavioral simulation results against the transistor level circuit model from which the IBIS model parameters originated. Test_data_type, Driver_model, Driver_model_inv, Test_load Sub-Params: Usage Rules: The name following the [Test Data] keyword is required. It allows a tool to select which data to analyze. The Test_data_type subparameter is required, and its value must be either "Single_ended" or "Differential." The value of Test_data_type must match the value of Test_load_type found in the load called by Test_load. The Driver_model subparameter is required. Its value specifies the "device-under-test" and must be a valid [Model] name. Driver_model_inv is only legal if Test_data_type is Differential. Driver_model_inv is not required but may be used in the case in which a differential driver uses two different models for the inverting and non-inverting pins. The Test_load subparameter is required and indicates which [Test Load] was used to derive the Golden Waveforms. It must reference a valid [Test Load] name. _____ [Test Data] Data1 Test_data_type Single_ended Driver model Buffer1 Test_load Load1 Keywords: [Rising Waveform Near], [Falling Waveform Near], [Rising Waveform Far], [Falling Waveform Far], [Diff Rising Waveform Near], [Diff Falling Waveform Near], [Diff Rising Waveform Far], [Diff Falling Waveform Far] At least one Rising/Falling waveform is required under the Required: scope of the [Test Data] keyword. Description: Describes the shape of the rising and falling Golden Waveforms of a given driver and a given [Test Load] measured at the driver I/O pad (near) or receiver I/O pad (far). A model

 Usage Rules: 	Waveform Near/F purpose is to f waveforms and k The process, te the Golden Wave used to generat must be generat The simulator r	Far] keywords to docum facilitate the correla behavioral simulations emperature, and voltag forms are generated m the I-V and V-T tab ted using unpackaged d	e conditions under which ust be identical to those les. The Golden Waveforms river and receiver models. n Waveform tables in the
		c conform to the forma rm] and [Falling Wavef	t described under the orm] keywords.
	regardless of t is Single_endec If Test_data_ty	d then differential wa pe is Differential, a model specified by Dri	_type. If Test_data_type veforms will be ignored. single-ended waveform
[Rising Wavefor Time		V(min)	V(mov)
0.0000s	V(typ) 25.2100mV	V(min) 15.2200mV	V(max) 43.5700mV
0.0000s 0.2000ns		-8.5090mV	
	2.3325mV		23.4150mV
0.4000ns	0.1484V	15.9375mV	0.3944V
0.6000ns	0.7799V	0.2673V	1.3400V
0.8000ns	1.2960V	0.6042V	1.9490V
1.0000ns	1.6603V	0.9256V	2.4233V
1.2000ns	1.9460V	1.2050V	2.8130V
1.4000ns	2.1285V	1.3725V	3.0095V
1.6000ns	2.3415V	1.5560V	3.1265V
1.8000ns	2.5135V	1.7015V	3.1600V
2.0000ns	2.6460V	1.8085V	3.1695V
10.0000ns	2.7780V	2.3600V	3.1670V
[Falling Wavefo	orm Far]		
Time	V(typ)	V(min)	V(max)
0.0000s	5.0000V	4.5000V	5.5000V
0.2000ns	4.7470V	4.4695V	4.8815V
0.4000ns	3.9030V	4.0955V	3.5355V
0.6000ns	2.7313V	3.4533V	1.7770V
0.8000ns	1.8150V		
		2.8570V	0.8629V
1.0000ns	1.1697V	2.3270V	0.5364V
1.2000ns	0.7539V	1.8470V	0.4524V
1.4000ns	0.5905V	1.5430V	0.4368V
1.6000ns	0.4923V	1.2290V	0.4266V
1.8000ns	0.4639V	0.9906V	0.4207V
2.0000ns	0.4489V	0.8349V	0.4169V
10.0000ns	0.3950V	0.4935V	0.3841V
Keyword:	[Test Load]		
Required:	No		
Description:		ric test load network	
	electrical para	ameters for reference	by Golden Waveforms
	under the [Test	Data] keyword. The	Golden Waveform
			oad] which is specified
İ			the [Test Data] keyword.
Sub-Params:			_near, C2_near, Rp1_near,
			· · · · · · · · · · · · · · · · · · ·

Rp2_near, Td, Zo, Rp1_far, Rp2_far, C2_far, Ls_far, Rs_far, C1_far, V_term1, V_term2, Receiver_model, Receiver_model_inv, R_diff_near, R_diff_far. Usage Rules: The Test_load_type subparameter is required, and its value must be either "Single_ended" or "Differential." The subparameters specify the electrical parameters associated with a fixed generic test load. The diagram

below describes the single ended test load.

All subparameters except Test_load_type are optional. If omitted, series elements are shorted and shunt elements are opened by default.



If the Td subparameter is present, then the Zo subparameter must also be present. If the Td subparameter is not present, then the simulator must remove the transmission line from the network and short the two nodes to which it was connected.

V_term1 defines the termination voltage for parallel termination resistors Rp1_near and Rp1_far. This voltage is not related to the [Voltage Range] keyword. If either Rp1_near or Rp1_far is used, then V_term1 must also be used.

V_term2 defines the termination voltage for parallel termination resistors Rp2_near and Rp2_far. If either Rp2_near or Rp2_far is used, then V_term2 must also be used.

Receiver_model is optional and indicates which, if any, receiver is connected to the far end node. If not used, the network defaults to no receiver.

Receiver_model_inv is not required but may be used in the case in which a differential receiver uses two different models for the inverting and non-inverting pins. Receiver_model_inv is ignored if Test_load_type is Single-ended.

If Test_load_type is Differential, then the test load is a pair of the above circuits. If the R_diff_near or R_diff_far subparameter is used, a resistor is connected between the near or far nodes of the two circuits. If Test_load_type is Single_ended, R_diff_near and R_diff_far are ignored. [Test Load] Load1 Test_load_type Single_ended C1_near = 1p Rs_near = 10 Ls_near = 1n C2_near = 1p $Rp1_near = 100$ $\begin{array}{rcl} Rp2_near & = 100\\ Rp2_near & = 100\\ Td & = 1ns\\ Zo & = 50 \end{array}$ Zo = 50 $Rp1_far = 100$ $Rp2_far = 100$ $C2_far = 1p$ $Ls_far = 1n$ Rs far = 10= 10 Rs_far = 1p C1_far R_diff_far = 100 Receiver_model Input1 variable typ min max 1.5 V_term1 1.4 1.6 0.0 V_term2 0.0 0.0 Example of a transmission line and receiver test load [Test Load] Tline_rcv Td = 1n = 50 Zo Receiver_model Input1

Section 7

PACKAGE MODELING

The [Package Model] keyword is optional. If more than the default RLC package model is desired, use the [Define Package Model] keyword.

Use the [Package Model] keyword within a [Component] to indicate the package model for that component. The specification permits .ibs files to contain the following additional list of package model keywords. Note that the actual package models can be in a separate <package_file_name>.pkg file or can exist in the IBIS files between the [Define Package Model] ... [End Package Model] keywords for each package model that is defined. For reference, these keywords are listed below. Full descriptions follow. EDA tools that do not support these keywords will ignore all entries between the [Define Package Model] and [End Package Model] keywords.

[Define Package Model]	Required if the [Package Model] keyword is used
[Manufacturer]	(note 1)
[OEM]	(note 1)
[Description]	(note 1)
[Number Of Sections]	(note 2)
[Number Of Pins]	(note 1)
[Pin Numbers]	(note 1)
[Model Data]	(note 2)
[Resistance Matrix]	Optional when [Model Data] is used
[Inductance Matrix]	(note 3)
[Capacitance Matrix]	(note 3)
[Bandwidth]	Required (for Banded_matrix matrices only)
[Row]	(note 3)
[End Model Data]	(note 2)
[End Package Model]	(note 1)

(note 1) Required when the [Define Package Model] keyword is used (note 2) Either the [Number Of Sections] or the [Model Data]/[End Model Data] keywords are required. Note that [Number of Sections] and the [Model Data]/[End Model Data] keywords are mutually exclusive. (note 3) Required when the [Define Package Model] keyword is used and the [Number Of Sections] keyword is not used.

When package model definitions occur within a .ibs file, their scope is "local" -- they are known only within that .ibs file and no other. In addition, within that .ibs file, they override any globally defined package models that have the same name.

USAGE RULES FOR THE .PKG FILE:

Package models are stored in a file whose name looks like:

<filename>.pkg.

The <filename> provided must adhere to the rules given in Section 3, GENERAL SYNTAX RULES AND GUIDELINES. Use the ".pkg" extension to identify files containing package models. The .pkg file must contain all of the required elements of a normal .ibs file, including [IBIS Ver], [File Name], [File Rev], and the [End] keywords. Optional elements include the [Date], [Source], [Notes], [Disclaimer], [Copyright], and [Comment Char] keywords. All of the elements follow the same rules as those for a normal .ibs file. Note that the [Component] and [Model] keywords are not allowed in the .pkg file. The .pkg file is for package models only. _____ Keyword: [Define Package Model] Required: Yes Description: Marks the beginning of a package model description. Usage Rules: If the .pkg file contains data for more than one package, each section must begin with a new [Define Package Model] keyword. The length of the package model name must not exceed 40 characters in length. Blank characters are allowed. For every package model name defined under the [Package Model] keyword, there must be a matching [Define Package Model] keyword. _____ [Define Package Model] OS-SMT-cer-8-pin-pkqs Keyword: [Manufacturer] Required: Yes Description: Declares the manufacturer of the component(s) that use this package model. Usage Rules: The length of the manufacturer's name must not exceed 40 characters (blank characters are allowed, e.g., Texas Instruments). In addition, each manufacturer must use a consistent name in all .ibs and .pkg files. _____ [Manufacturer] Quality Semiconductors Ltd. _____ Keyword: [OEM] Required: Yes Description: Declares the manufacturer of the package. Usage Rules: The length of the manufacturer's name must not exceed 40 characters (blank characters are allowed). In addition, each manufacturer must use a consistent name in all .ibs and .pkg files. Other Notes: This keyword is useful if the semiconductor vendor sells a single IC in packages from different manufacturers. _____ Acme Packaging Co. [OEM]

Keyword:	[Description]
Required:	Yes
Description:	Provides a concise yet easily human-readable description of
	what kind of package the [Package Model] is representing.
Usage Rules:	The description must be less than 60 characters in length,
	must fit on a single line, and may contain spaces.
Description]	220-Pin Quad Ceramic Flat Pack
Keyword:	[Number Of Sections]
Required: Description:	No Defines the maximum number of sections that make up a 'package
Description.	stub'. A package stub is defined as the connection between the die pad and the corresponding package pin; it can include (but is not limited to) the bondwire, the connection between
	the bondwire and pin, and the pin itself. This keyword must be used if a modeler wishes to describe any package stub as other than a single, lumped $L/R/C$. The sections of a package
	stub are assumed to connect to each other in a series fashion.
Usage Rules:	The argument is a positive integer greater than zero. This
	keyword, if used, must appear in the specification before the
	[Pin Numbers] keyword. The maximum number of sections includes sections between the Fork and Endfork subparameters.
Number of Deet	ions] 3
Keyword:	[Number Of Pins]
Keyword: Required:	[Number Of Pins] Yes
Keyword: Required: Description:	[Number Of Pins] Yes Tells the parser how many pins to expect.
Keyword: Required:	[Number Of Pins] Yes
Keyword: Required: Description:	[Number Of Pins] Yes Tells the parser how many pins to expect. The field must be a positive decimal integer. The [Number Of Pins] keyword must be positioned before the [Pin Numbers] keyword.
Keyword: Required: Description: Usage Rules: Number Of Pins	[Number Of Pins] Yes Tells the parser how many pins to expect. The field must be a positive decimal integer. The [Number Of Pins] keyword must be positioned before the [Pin Numbers] keyword.
Keyword: Required: Description: Usage Rules: Number Of Pins Keyword:	<pre>[Number Of Pins] Yes Tells the parser how many pins to expect. The field must be a positive decimal integer. The [Number Of Pins] keyword must be positioned before the [Pin Numbers] keyword.] 128 [Pin Numbers]</pre>
Keyword: Required: Description: Usage Rules: Number Of Pins Keyword: Required:	<pre>[Number Of Pins] Yes Tells the parser how many pins to expect. The field must be a positive decimal integer. The [Number Of Pins] keyword must be positioned before the [Pin Numbers] keyword.] 128 [Pin Numbers] Yes</pre>
Keyword: Required: Description: Usage Rules: Number Of Pins Keyword:	<pre>[Number Of Pins] Yes Tells the parser how many pins to expect. The field must be a positive decimal integer. The [Number Of Pins] keyword must be positioned before the [Pin Numbers] keyword.] 128 [Pin Numbers] Yes Tells the parser the set of names that are used for the</pre>
Keyword: Required: Description: Usage Rules: Number Of Pins Keyword: Required:	<pre>[Number Of Pins] Yes Tells the parser how many pins to expect. The field must be a positive decimal integer. The [Number Of Pins] keyword must be positioned before the [Pin Numbers] keyword.</pre>
Keyword: Required: Description: Usage Rules: Number Of Pins Keyword: Required:	<pre>[Number Of Pins] Yes Tells the parser how many pins to expect. The field must be a positive decimal integer. The [Number Of Pins] keyword must be positioned before the [Pin Numbers] keyword.</pre>
Keyword: Required: Description: Usage Rules: Number Of Pins Keyword: Required:	<pre>[Number Of Pins] Yes Tells the parser how many pins to expect. The field must be a positive decimal integer. The [Number Of Pins] keyword must be positioned before the [Pin Numbers] keyword.</pre>
Keyword: Required: Description: Usage Rules: Number Of Pins Keyword: Required: Description:	<pre>[Number Of Pins] Yes Tells the parser how many pins to expect. The field must be a positive decimal integer. The [Number Of Pins] keyword must be positioned before the [Pin Numbers] keyword.</pre>
Keyword: Required: Description: Usage Rules: Number Of Pins Keyword: Required: Description: Sub-Params:	<pre>[Number Of Pins] Yes Tells the parser how many pins to expect. The field must be a positive decimal integer. The [Number Of Pins] keyword must be positioned before the [Pin Numbers] keyword.</pre>
Keyword: Required: Description: Usage Rules: Number Of Pins Keyword: Required: Description: Sub-Params:	<pre>[Number Of Pins] Yes Tells the parser how many pins to expect. The field must be a positive decimal integer. The [Number Of Pins] keyword must be positioned before the [Pin Numbers] keyword.</pre> [Pin Numbers] Yes Tells the parser the set of names that are used for the package pins and also defines pin ordering. If the [Number Of Sections] keyword is present it also lists the elements for each section of a pin's die to pin connection. Len, L, R, C, Fork, Endfork Following the [Pin Numbers] keyword, the names of the pins are listed. There must be as many names listed as there are pins (as given by the preceding [Number Of Pins] keyword). Pin names can not exceed 5 characters in length. The first pin name given is the "lowest" pin, and the last pin given is the "highest." If the [Number Of Sections] keyword is used then
Keyword: Required: Description: Usage Rules: Number Of Pins Keyword: Required: Description: Sub-Params:	<pre>[Number Of Pins] Yes Tells the parser how many pins to expect. The field must be a positive decimal integer. The [Number Of Pins] keyword must be positioned before the [Pin Numbers] keyword.</pre> 128 [Pin Numbers] Yes Tells the parser the set of names that are used for the package pins and also defines pin ordering. If the [Number Of Sections] keyword is present it also lists the elements for each section of a pin's die to pin connection. Len, L, R, C, Fork, Endfork Following the [Pin Numbers] keyword, the names of the pins are listed. There must be as many names listed as there are pins (as given by the preceding [Number Of Pins] keyword). Pin names can not exceed 5 characters in length. The first pin name given is the "lowest" pin, and the last pin given is the "highest." If the [Number Of Sections] keyword is used then each pin name must be followed by one or more of the legal subparameter combinations listed below. If the [Number Of
Keyword: Required: Description: Usage Rules: Number Of Pins Keyword: Required: Description: Sub-Params:	<pre>[Number Of Pins] Yes Tells the parser how many pins to expect. The field must be a positive decimal integer. The [Number Of Pins] keyword must be positioned before the [Pin Numbers] keyword.</pre> 128 [Pin Numbers] Yes Tells the parser the set of names that are used for the package pins and also defines pin ordering. If the [Number Of Sections] keyword is present it also lists the elements for each section of a pin's die to pin connection. Len, L, R, C, Fork, Endfork Following the [Pin Numbers] keyword, the names of the pins are listed. There must be as many names listed as there are pins (as given by the preceding [Number Of Pins] keyword). Pin names can not exceed 5 characters in length. The first pin name given is the "lowest" pin, and the last pin given is the "highest." If the [Number Of Sections] keyword is used then each pin name must be followed by one or more of the legal

Subparameters:

The Len, L, R, and C subparameters specify the length, inductance, capacitance and resistance of each section of each stub on a package.

The Fork and Endfork subparameters are used to denote branches from the main package stub.

- Len The length of a package stub section. Lengths are given in terms of arbitrary 'units'.
- L The inductance of a package stub section, in terms of henries/unit length. For example, if the total inductance of a section is 3.0nH and the length of the section is 2 'units', the inductance would be listed as L = 1.5nH (i.e. 3.0 / 2).
- C The capacitance of a package stub section, in terms of farads/unit length.
- R The DC (ohmic) resistance of a package stub section, in terms of ohms/unit length.
- Fork This subparameter indicates that the sections following (up to the Endfork subparameter) are part of a branch off of the main package stub. This subparameter has no arguments.
- Endfork This subparameter indicates the end point of a branch. For every Fork subparameter there must be a corresponding Endfork subparameter. As with the Fork subparameter, the Endfork subparameter has no arguments.

Specifying a Len or L/R/C value of zero is allowed. If Len = 0 is specified, then the L/R/C values are the total for that section. If a non-zero length is specified, then the total L/R/C for a section is calculated by multiplying the value of the Len subparameter by the value of the L, R, or C subparameter. However, if a non-zero length section is specified, the L and C for that section should be treated as distributed elements.

Using The Subparameters to Describe Package Stub Sections:

A section description begins with the Len subparameter and ends with the slash (/) character. The value of the Len, L, R, and C subparameters and the subparameter itself are separated by an equals sign (=); white space around the equals sign is optional. The Fork and Endfork subparameters are placed between section descriptions (i.e., between the concluding slash of one section and the 'Len' parameter that starts another). A particular section description can contain no data (i.e., the description is given as 'Len = 0 /').

Legal Subparameter Combinations for Section Descriptions:

A) A single Len = 0 subparameter, followed by a slash. This is used to describe a section with no data.

B) Len, and one or more of the L, R and C subparameters. If the Len subparameter is given as zero, then the L/R/Csubparameters represent lumped elements. If the Len subparameter is non-zero, then the L/R/C subparameters represent distributed elements. C) Single Fork or Endfork subparameter. Normally, a package stub is described as several sections, with the Fork and Endfork subparameters surrounding a group of sections in the middle of the complete package stub description. However, it is legal for the Fork/Endfork subparameters to appear at the end of a section description. The package pin is connected to the last section of a package stub description not surrounded by a Fork/Endfork statements. See the examples below. Package Stub Boundaries: A package stub description starts at the connection to the die and ends at the point at which the package pin interfaces with the board or substrate the IC package is mounted on. Note that in the case of a component with through-hole pins, the package stub description should include only the portion of the pin not physically inserted into the board or socket. However, it is legal for a package stub description to include both the component and socket together if this is how the component is intended to be used. _____ A three-section package stub description that includes a bond wire (lumped inductance), a trace (treated as a transmission line with DC resistance), and a pin modeled as a lumped L/C element. [Pin Numbers] A1 Len=0 L=1.2n/ Len=1.2 L=2.0n C=0.5p R=0.05/ Len=0 L=2.0n C=1.0p/ Pin A2 below has a section with no data A2 Len=0 L=1.2n/ Len=0/ Len=1.2 L=2.0n C=0.5p R=0.05/ Len=0 L=2.0n C=1.0p/ A section description using the Fork and Endfork subparameters. Note that the indentation of the Fork and Endfork subparameters are for readability are not required. A1 Len=0 L=2.3n / | bondwire Len=1.2 L=1.0n C=2.5p / | first section indicates the starting of a branch Fork Len=1.0 L=2.0n C=1.5p / | section Endfork | ending of the branch | second section Len=0.5 L=1.0 C=2.5p/ Len=0.0 L=1.5n / | pin

Here is an example where the Fork/Endfork subparameters are at the end of a package stub description. bondwire B13 Len=0 L=2.3n / Len=1.2 L=1.0n C=2.5p / | first section Len=0.5 L=1.0 C=2.5/ second section, pin connects here Fork indicates the starting of a branch Len=1.0 L=2.0n C=1.5p / | section Endfork | ending of the branch Keyword: [Model Data] Required: Yes Description: Indicates the beginning of the formatted package model data, that can include the [Resistance Matrix], [Inductance Matrix], [Capacitance Matrix], [Bandwidth], and [Row] keywords. _____ [Model Data] Keyword: [End Model Data] Required: Yes Description: Indicates the end of the formatted model data. Other Notes: In between the [Model Data] and [End Model Data] keywords is the package model data itself. The data is a set of three matrices: the resistance (R), inductance (L), and capacitance (C) matrices. Each matrix can be formatted differently (see below). Use one of the matrix keywords below to mark the beginning of each new matrix. _____ [End Model Data] _____ Keywords: [Resistance Matrix], [Inductance Matrix], [Capacitance Matrix] Required: [Resistance Matrix] is optional. If it is not present, its entries are assumed to be zero. [Inductance Matrix] and [Capacitance Matrix] are required. Sub-Params: Banded_matrix, Sparse_matrix, or Full_matrix Description: The subparameters mark the beginning of a matrix, and specify how the matrix data is formatted. Usage Rules: For each matrix keyword, use only one of the subparameters. After each of these subparameters, insert the matrix data in the appropriate format. (These formats are described in detail below.) Other Notes: The resistance, inductance, and capacitance matrices are also referred to as "RLC matrices" within this specification. When measuring the entries of the RLC matrices, either with laboratory equipment or field-solver software, currents are defined as ENTERING the pins of the package from the board (General Syntax Rule #11). The corresponding voltage drops are to be measured with the current pointing "in" to the "+" sign and "out" of the "-" sign.

I1 +----+ I2 -----> | | <----board o------| Pkg |-----o board + V1 - | | - V2 +

It is important to observe this convention in order to get the correct signs for the mutual inductances and resistances.

[Resistance Matrix]	Banded_matrix
[Inductance Matrix]	Sparse_matrix
[Capacitance Matrix]	Full_matrix

RLC MATRIX NOTES:

For each [Resistance Matrix], [Inductance Matrix], or [Capacitance Matrix] a different format can be used for the data. The choice of formats is provided to satisfy different simulation accuracy and speed requirements. Also, there are many packages in which the resistance matrix can have no coupling terms at all. In this case, the most concise format (Banded_matrix) can be used.

There are two different ways to extract the coefficients that are reported in the capacitance and inductance matrices. For the purposes of this specification, the coefficients reported in the capacitance matrices shall be the 'electrostatic induction coefficients' or 'Maxwell's capacitances'. The Maxwell capacitance Kij is defined as the charge induced on conductor "j" when conductor "i" is held at 1 volt and all other conductors are held at zero volts. Note that Kij (when i /= j) will be a negative number and should be entered as such. Likewise, for the inductance matrix the coefficients for Lij are defined as the voltage induced on conductor "j" when conductor "i"'s current is changed by 1 amp/sec and all other conductors have no current change.

One common aspect of all the different formats is that they exploit the symmetry of the matrices they describe. This means that the entries below the main diagonal of the matrix are identical to the corresponding entries above the main diagonal. Therefore, only roughly one-half of the matrix needs to be described. By convention, the main diagonal and the UPPER half of the matrix are provided.

In the following text, we use the notation [I, J] to refer to the entry in row I and column J of the matrix. Note that I and J are allowed to be alphanumeric strings as well as integers. An ordering of these strings is defined in the [Pin Numbers] section. In the following text, "Row 1" means the row corresponding to the first pin.

Also note that the numeric entries of the RLC matrices are standard IBIS floating point numbers. As such, it is permissible to use multiplier "suffix" notation. Thus, an entry of the C matrix could be given as 1.23e-12 or as 1.23p or 1.23pF.

Full_matrix: When the Full_matrix format is used, the couplings between every pair of elements is specified explicitly. Assume that the matrix has N rows and N columns. The Full_matrix is specified one row at a time, starting with Row 1 and continuing down to Row N. Each new row is identified with the Row keyword. Keyword: [Row] Required: Yes Description: Indicates the beginning of a new row of the matrix. Usage Rules: The argument must be one of the pin names listed under the [Pin Numbers] keyword. _____ [Row] 3 Following a [Row] keyword is a block of numbers that represent the entries for that row. Suppose that the current row is number M. Then the first number listed is the diagonal entry, [M,M]. Following this number are the entries of the upper half of the matrix that belong to row M: [M, M+1], [M, M+2], ... up to [M,N]. For even a modest-sized package, this data will not all fit on one line. You can break the data up with new-line characters so that the 120 character line length limit is observed. An example: suppose the package has 40 pins and that we are currently working on Row 19. There is 1 diagonal entry, plus 40 - 19 = 21 entries in the upper half of the matrix to be specified, for 22 entries total. The data might be formatted as follows: [Row] 19 5.67e-9 1.1e-9 0.8e-9 0.6e-9 0.4e-9 0.2e-9 0.1e-9 0.09e-9 8e-10 7e-10 6e-10 5e-10 4e-10 3e-10 2e-10 1e-10 9e-11 8e-11 7e-11 6e-11 5e-11 4e-11 In the above example, the entry 5.67e-9 is on the diagonal of row 19. Observe that Row 1 always has the most entries, and that each successive row has one fewer entry than the last; the last row always has just a single entry. Banded matrix: A Banded_matrix is one whose entries are guaranteed to be zero if they are farther away from the main diagonal than a certain distance, known as the "bandwidth." Let the matrix size be N x M, and let the bandwidth be B. An entry [I,J] of the matrix is zero if: | I - J | > B

where |.| denotes the absolute value.

The Banded_matrix is used to specify the coupling effects up to B pins on either side. Two variations are supported. One allows for the coupling to circle back on itself. This is technically a simple form of a bordered block diagonal matrix. However, its data can be completely specified in terms of a Banded_matrix for an N x M matrix consisting of N rows and M = N + B columns. The second variation is just in terms of an N x N matrix where no circle back coupling needs to be specified.

The bandwidth for a Banded_matrix must be specified using the [Bandwidth] keyword:

Keyword: [Bandwidth]
Required: Yes (for Banded_matrix matrices only)
Description: Indicates the bandwidth of the matrix.
Usage Rules: The bandwidth field must be a non-negative integer. This
keyword must occur after the [Resistance Matrix], etc.,
keywords, and before the matrix data is given.

[Bandwidth] 10

Specify the banded matrix one row at a time, starting with row 1 and working up to higher rows. Mark each row with the [Row] keyword, as above. As before, symmetry is exploited: do not provide entries below the main diagonal.

For the case where coupling can circle back on itself, consider a matrix of N pins organized into N rows 1 ... N and M columns 1 ... N, 1 ... B. The first row only needs to specify the entries [1,1] through [1,1+B] since all other entries are guaranteed to be zero. The second row will need to specify the entries [2,2] through [2,2+B], and so on. For row K the entries [K,K] through [K,K+B] are given when K + B is less than or equal to the size of the matrix N. When K + B exceeds N, the entries in the last columns 1 ... B specify the coupling to the first rows. For row K, the entries [K,K] ... [K,N] [K,1] ... [K,R] are given where R = mod(K + B - 1, N) + 1. All rows will contain B + 1 entries. To avoid redundant entries, the bandwidth is limited to B <= int((N - 1) / 2).

For the case where coupling does not circle back on itself, the process is modified. Only N columns need to be considered. When K + B finally exceeds the size of the matrix N, the number of entries in each row starts to decrease; the last row (row N) has only 1 entry. This construction constrains the bandwidth to B < N.

As in the Full_matrix, if all the entries for a particular row do not fit into a single 120-character line, the entries can be broken across several lines.

It is possible to use a bandwidth of 0 to specify a diagonal matrix (a matrix with no coupling terms.) This is sometimes useful for resistance matrices.

Sparse_matrix:

A Sparse_matrix is expected to consist mostly of zero-valued entries, except for a few nonzeros. Unlike the Banded_matrix, there is no restriction on where the nonzero entries can occur. This feature is useful in certain situations, such as for Pin Grid Arrays (PGAs).

As usual, symmetry can be exploited to reduce the amount of data by eliminating from the matrix any entries below the main diagonal.

An N x N Sparse_matrix is specified one row at a time, starting with row 1 and continuing down to row N. Each new row is marked with the [Row] keyword, as in the other matrix formats.

Data for the entries of a row is given in a slightly different format, however. For the entry [I, J] of a row, it is necessary to explicitly list the name of pin J before the value of the entry is given. This specification serves to indicate to the parser where the entry is put into the matrix.

The proper location is not otherwise obvious because of the lack of restrictions on where nonzeros can occur. Each (Index, Value) pair is listed upon a separate line. An example follows. Suppose that row 10 has nonzero entries [10,10], [10,11], [10,15], and [10,25]. The following row data would be provided:

0
Value
5.7e-9
1.1e-9
1.1e-9
1.1e-9

Note that each of the column indices listed for any row must be greater than or equal to the row index, because they always come from the upper half of the matrix. When alphanumeric pin names are used, special care must be taken to ensure that the ordering defined in the [Pin Numbers] section is observed.

With this convention, please note that the Nth row of an N \times N matrix has just a single entry (the diagonal entry).

 Keyword:
 [End Package Model]

 Required:
 Yes

 Description:
 Marks the end of a package model description.

 Usage Rules:
 This keyword must come at the end of each complete package model description.

 Optionally, add a comment after the [End Package Model]

 keyword to clarify which package model has just ended.

 For example,

 [Define Package Model]

 My_Model

 ...

 content of model ...

 [End Package Model]

 end of My_Model

```
_____
                       Package Model Example
 The following is an example of a package model file following the
 package modeling specifications. For the sake of brevity, an 8-pin package
 has been described. For purposes of illustration, each of the matrices is
 specified using a different format.
_____
[IBIS Ver]
             5.0
[File Name]
            example.pkg
[File Rev]
             0.1
             August 29, 2008
[Date]
             Quality Semiconductors. Data derived from Helmholtz Inc.'s
[Source]
             field solver using 3-D Autocad model from Acme Packaging.
[Notes]
             Example of couplings in packaging
[Disclaimer] The models given below may not represent any physically
             realizable 8-pin package. They are provided solely for the
             purpose of illustrating the .pkg file format.
_____
[Define Package Model] QS-SMT-cer-8-pin-pkgs
[Manufacturer]
                   Quality Semiconductors Ltd.
[OEM]
                   Acme Package Co.
                   8-Pin ceramic SMT package
[Description]
[Number Of Pins]
                   8
[Pin Numbers]
1
2
3
4
5
6
7
8
[Model Data]
 The resistance matrix for this package has no coupling
[Resistance Matrix] Banded_matrix
[Bandwidth]
                    0
[Row]
     1
10.0
[Row]
      2
15.0
[Row]
      3
15.0
[Row]
      4
10.0
[Row] 5
10.0
```

```
[Row]
        б
15.0
[Row]
       7
15.0
[Row]
        8
10.0
  The inductance matrix has loads of coupling
[Inductance Matrix]
                       Full_matrix
[Row] 1
3.04859e-07
                4.73185e-08
                                 1.3428e-08
                                                 6.12191e-09
                                                1.33807e-08
                7.35469e-08
                                 2.73201e-08
1.74022e-07
[Row]
      2
3.04859e-07
                                 1.3428e-08
                                                 7.35469e-08
                4.73185e-08
1.74022e-07
                7.35469e-08
                                 2.73201e-08
[Row] 3
                                 2.73201e-08
3.04859e-07
                4.73185e-08
                                                7.35469e-08
1.74022e-07
                7.35469e-08
[Row] 4
3.04859e-07
                1.33807e-08
                                 2.73201e-08
                                                 7.35469e-08
1.74022e-07
[Row]
      5
                1.43791e-07
                                 5.75805e-08
                                                 2.95088e-08
4.70049e-07
[Row] 6
4.70049e-07
                1.43791e-07
                                 5.75805e-08
      7
[Row]
4.70049e-07
                1.43791e-07
[Row] 8
4.70049e-07
 The capacitance matrix has sparse coupling
[Capacitance Matrix]
                        Sparse_matrix
[Row]
      1
1
        2.48227e-10
2
        -1.56651e-11
5
       -9.54158e-11
б
       -7.15684e-12
[Row]
        2
2
        2.51798e-10
3
        -1.56552e-11
5
       -6.85199e-12
б
        -9.0486e-11
7
       -6.82003e-12
[Row]
        3
3
        2.51798e-10
4
       -1.56651e-11
6
        -6.82003e-12
7
        -9.0486e-11
8
       -6.85199e-12
       4
[Row]
4
        2.48227e-10
7
        -7.15684e-12
```

8

-9.54158e-11

```
[Row] 5
 1.73542e-10
5
6
    -3.38247e-11
[Row] 6
6
    1.86833e-10
7
    -3.27226e-11
[Row] 7
7
    1.86833e-10
8
    -3.38247e-11
[Row] 8
8
    1.73542e-10
[End Model Data]
[End Package Model]
_____
| ______
```


Section 8

ELECTRICAL BOARD DESCRIPTION

A "board level component" is the generic term to be used to describe a printed circuit board (PCB) or substrate which can contain components or even other boards, and which can connect to another board through a set of user visible pins. The electrical connectivity of such a board level component is referred to as an "Electrical Board Description". For example, a SIMM module is a board level component that is used to attach several DRAM components on the PCB to another board through edge connector pins. An electrical board description file (a .ebd file) is defined to describe the connections of a board level component between the board pins and its components on the board.

A fundamental assumption regarding the electrical board description is that the inductance and capacitance parameters listed in the file are derived with respect to well-defined reference plane(s) within the board. Also, this current description does not allow one to describe electrical (inductive or capacitive) coupling between paths. It is recommended that if coupling is an issue, then an electrical description be extracted from the physical parameters of the board.

What is, and is not, included in an Electrical Board Description is defined by its boundaries. For the definition of the boundaries, see the Description section under the [Path Description] Keyword.

USAGE RULES:

A .ebd file is intended to be a stand-alone file, not referenced by or or included in any .ibs or .pkg file. Electrical Board Descriptions are stored in a file whose name looks like <filename>.ebd, where <filename> must conform to the naming rules given in the General Syntax Section of this specification. The .ebd extension is mandatory.

CONTENTS:

A .ebd file is structured similar to a standard IBIS file. It must contain the following keywords, as defined in the IBIS specification: [IBIS Ver], [File Name], [File Rev], and [End]. It may also contain the following optional keywords: [Comment Char], [Date], [Source], [Notes], [Disclaimer], and [Copyright]. The actual board description is contained between the keywords [Begin Board Description] and [End Board Description], and includes the keywords listed below:

[Manufactur [Number Of [Pin List] [Path Descr [Reference [End Board	Pins] iption] Designator Map] Description]
•	e [Begin Board Description]/[End Board Description] keyword pair a .ebd file.
Keyword: Required:	[Begin Board Description] Yes
Description: Usage Rules:	Marks the beginning of an Electrical Board Description. The keyword is followed by the name of the board level component. If the .ebd file contains more than one [Begin Board Description] keyword, then each name must be unique. The length of the component name must not exceed 40 characters in length, and blank characters are allowed. For every [Begin Board Description] keyword there must be a matching [End Board Description] keyword.
[Begin Board De	escription] 16Meg X 8 SIMM Module
 ====================================	
Keyword:	[Manufacturer]
Required: Description:	
Usage Rules: 	Following the keyword is the manufacturer's name. It must not exceed 40 characters, and can include blank characters. Each manufacturer must use a consistent name in all .ebd files.
[Manufacturer]	Quality SIMM Corp.
=====================================	[Number Of Pins]
Required:	
Description:	Tells the parser the number of pins to expect. Pins are any externally accessible electrical connection to the component.
Usage Rules: 	The field must be a positive decimal integer. Note: The simulator must not limit the Number Of Pins to any value less than 1,000. The [Number Of Pins] keyword must be positioned before the [Pin List] keyword.
[Number Of Pins	3] 128
======================================	

Keyword: Required:	[Pin List]
Required	
Description:	Tells the parser the pin names of the user accessible pins.
±	It also informs the parser which pins are connected to power
	and ground.
Sub-Params:	signal_name
Usage Rules:	Following the [Pin List] keyword are two columns. The first column lists the pin name while the second lists the data book name of the signal connected to that pin. There must be as many pin_name/signal_name rows as there are pins given by the preceding [Number Of Pins] keyword. Pin names must be the alphanumeric external pin names of the part. The pin names cannot exceed eight characters in length. Any pin associated with a signal name that begins with "GND" or "POWER" will be interpreted as connecting to the boards ground or power plane. In addition, NC is a legal signal name and indicates that the Pin is a 'no connect'. As per the IBIS standard "GND", "POWER" and "NC" are case insensitive.
A SIMM Board	Example:
II DIMI DOULU	Trampic.
Pin List] sig	nal_name
A1 GN	
	tal
A3 da	ta2
A4 PO	WER5 This pin connects to 5 V
A5 NC	
A22 PO	WER3.3 This pin connects to 3.3 V
	WER3.3 This pin connects to 3.3 V sa
-	
-	
B1 ca •	
-	
B1 ca : etc.	.sa
B1 ca etc. Keyword:	Path Description]
B1 ca etc.	.sa [Path Description]

Board Description and IC Boundaries:

In any system, each board level component interfaces with another board level component at some boundary. Every electrical board description must contain the components necessary to represent the behavior of the board level component being described within its boundaries. The boundary definition depends upon the board level component being described.

For CARD EDGE CONNECTIONS such as a SIMM or a PC Daughter Card plugged into a SIMM Socket or Edge Connector, the boundary should be at the end of the board card edge pads as they emerge from the connector.

For any THROUGH-HOLE MOUNTED COMPONENT, the boundary will be at the surface of the board on which the component is mounted.

SURFACE MOUNTED COMPONENT models end at the outboard end of their recommended surface mount pads.

If the board level component contains an UNMATED CONNECTOR, the unmated connector will be described in a separate file, with its boundaries being as described above for the through-hole or surface mounted component.

Sub-Params: Len, L, R, C, Fork, Endfork, Pin, Node

Usage Rules: Each individual connection path (user pin to node(s)) description begins with the [Path Description] keyword and a path name, followed by the subparameters used to describe the path topology and the electrical characteristics of each section of the path. The path name must not exceed 40 characters, blanks are not allowed, and each occurrence of the [Path Description] keyword must be followed by a unique path name. Every signal pin (pins other than POWER, GND or NC) must appear in one and only one path description per [Begin Board Description]/[End Board Description] pair. Pin names do not have to appear in the same order as listed in the [Pin List] table. The individual subparameters are broken up into those that describe the electrical properties of a section, and those that describe the topology of a path.

Section Description Subparameters:

The Len, L, R, and C subparameters specify the length, the series inductance, resistance, and the capacitance to ground of each section in a path description.

Len The physical length of a section. Lengths are given in terms of arbitrary 'units'. Any non-zero length requires that the parameters that follow must be interpreted as distributed elements by the simulator. L The series inductance of a section, in terms of henries/unit length. For example, if the total inductance of a section is 3.0 nH and the length of the section is 2 'units', the inductance would be listed as L = 1.5nH (i.e. 3.0 / 2).

- C The capacitance to ground of a section, in terms of farads/unit length.
- R The series DC (ohmic) resistance of a section, in terms of ohms/unit length.

Topology Description Subparameters:

The Fork and Endfork subparameters denote branches from the main pin-to-node or pin-to-pin connection path. The Node subparameter is used to reference the pin of a component or board as defined in a .ibs or .ebd file. The Pin subparameter is used to indicate the point at which a path connects to a user visible pin.

- Fork This subparameter indicates that the sections following (up to the Endfork subparameter) are part of a branch off of the main connection path. This subparameter has no arguments.
- Endfork This subparameter indicates the end point of a branch. For every Fork subparameter there must be a corresponding Endfork subparameter. As with the Fork subparameter, the Endfork subparameter has no arguments. The Fork and Endfork parameters must appear on separate lines.
- Node reference_designator.pin This subparameter is used when the connection path connects to a pin of another, externally defined component. The arguments of the Node subparameter indicate the pin and reference designator of the external component. The pin and reference designator portions of the argument are separated by a period ("."). The reference designator is mapped to an external component description (another .ebd file or .ibs file) by the [Reference Designator Map] Keyword. Note that a Node MUST reference a model of a passive or active component. A Node is not an arbitrary connection point between two elements or paths. Pin This subparameter is used to mark the point at which a path description connects to a user accessible pin. Every path description must contain at least one occurrence of the Pin subparameter. It may also contain the reserved word NC. The value of the Pin subparameter must be one of the pin names listed in the [Pin List] section.

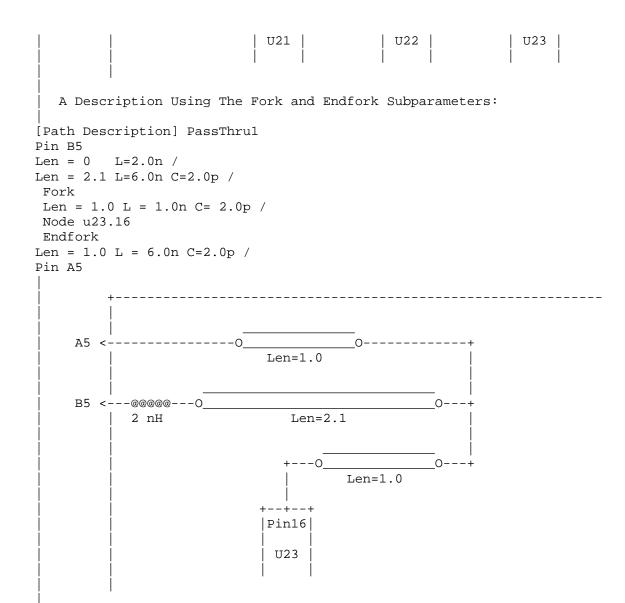
Note: The reserved word NC can also be used in path descriptions in a similar manner as the subparameters in order to terminate paths. This usage is optional.

Using The Subparameters to Describe Paths:

A section description begins with the Len subparameter and ends with the slash (/) character. The value of the Len, L, R, and C subparameters and the subparameter itself are separated by an equals sign (=); white space around the equals sign is optional. The Fork, Endfork, Node and Pin subparameters are placed between section descriptions (i.e., between the concluding slash of one section and the 'Len' parameters that starts another). The arguments of the Pin and Node subparameter are separated by white space.

Specifying a Len or L/R/C value of zero is allowed. If

	Len = 0 is specified, then the L/R/C values are the total for that section. If a non-zero length is specified, then the total L/R/C for a section is calculated by multiplying the value of the Len subparameter by the value of the L, R, or C subparameter. However, as noted below, if a non-zero length is specified, that section MUST be interpreted as distributed elements.
	Legal Subparameter Combinations for Section Descriptions:
	A) Len, and one or more of the L, R and C subparameters. If the Len subparameter is given as zero, then the L/R/C subparameters represent lumped elements. If the Len subparameter is non-zero, then the L/R/C subparameters represent distributed elements and both L and C must be specified, R is optional. The segment Len/ must not be split; the whole segment must be on one line.
	B) The first subparameter following the [Path Description] keyword must be 'Pin', followed by one or more section descriptions. The path description can terminate in a Node, another pin or the reserved word, NC. However, NC may be optionally omitted.
	Dealing With Series Elements:
	A discrete series R or L component can be included in a path description by defining a section with Len=0 and the proper R or L value. A discrete series component can also be included in a path description by writing node statements that reference the same component. This can be done as two back to back node statements for a series component within a single [Path Description]. It is also allowed to insert a series component between two branches of a single [Path Description], or even between two separate [Path Description]s (see the examples below).
	When a series component is modeled with node statements and reference_designator.pin arguments, the referenced pin models can be Series or Series_switch. The following models are supported: [R Series], [L Series], [C Series], [Rl Series], [Lc Series], [Rc Series], [Series Current], and [Series MOSFET].
An Example F	Path For a SIMM Module:
Node u21.15 Len = 0.5 L=8.3 Node u22.15 Len = 0.5 L=8.3	<pre>.on] CAS_2 55n C=3.34p R=0.01 / 55n C=3.34p R=0.01 / 55n C=3.34p R=0.01 / +</pre>
J25 <	00+00+ Len=0.5 Len=0.5 Len=0.5
	++-+ ++ ++ Pin15 Pin15 Pin15



```
A Description Including a Discrete Series Element:
[Path Description] sig1
Pin B27
Len = 0 L=1.6n /
Len = 1.5 \text{ L=6.0n C=}2.0 \text{p} /
Node R2.1
Node R2.2
Len = 0.25 L=6.0n C=2.0p /
Node U25.6
                 _____
                                         +---+

      27
      ----@@@@@@@---O_____O---+

      1.6 nH
      Len=1.5

      |
      R2

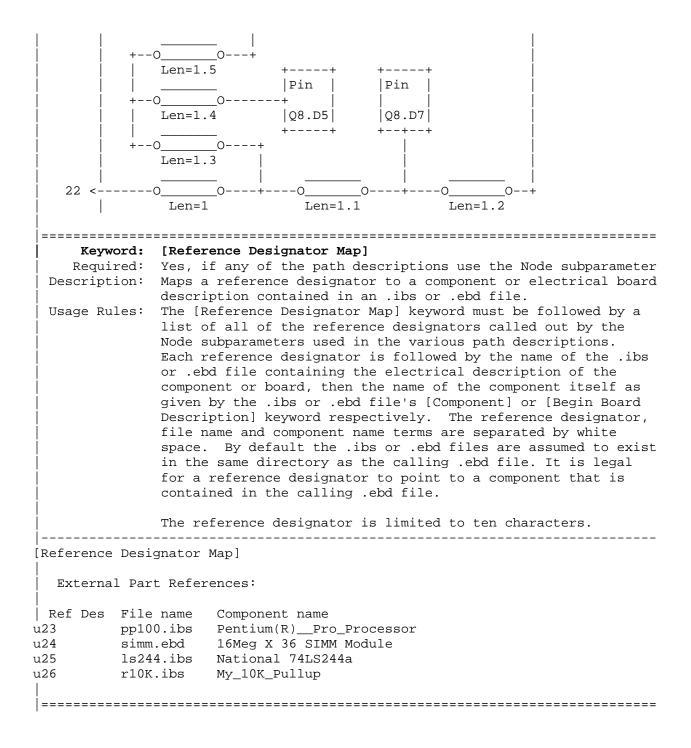
      |
      Len=1.5

   B27 <---@@@@@@_--O___
                                                             +--+
                                                             Pin 6
                                                             U25
 A path including series passive components (C17, R21)
 between branches forming a differential termination
[Path Description] CLK
Pin 137
Len=1.1 L=1n C=0.4p /
                         | Pin 1 of Series C17
Node C17.1
Len=1.2 L=1n C=0.4p /
Node R21.1
                          Series R21 Pin 1 and 2 connections
Node R21.2
Len=1.3 L=1n C=0.4p /
Node C17.2
                          | Pin 2 of Series C17
Len=1.4 L=1n C=0.4p
Pin 138
   137 <-----0_____0----+
           Len=1.1 Len=1.2
                      +--+--+ +--+-+
                       |Pin 1|
                                        |Pin 1|
                       | C17 |
                                         R21
                       |Pin 2|
                                        |Pin 2|
                       +--+
                                         +--+
                         138 <----0
                   0----+ 0 0----+
             Len=1.4 Len=1.3
        Two paths connected by series resistors (R8, R9) used as
 differential termination between components
[Path Description] DP+
Pin 20
```

Len=1 L=1n C=0.4p / Fork Len=1.1 L=1n C=0.4p / Fork Node P8.D7 Endfork Len=1.2 L=1n C=0.4p / | Pin 1 of Series R8 Node R8.1 Endfork Len=1.3 L=1n C=0.4p / Fork Len=1.4 L=1n C=0.4p / Node P8.D5 Endfork Len=1.5 L=1n C=0.4p / Node R9.1 | Pin 1 of Series R9 ... Other Path(s) [Path Description] DP-Pin 22 Len=1 L=1n C=0.4p / Fork Len=1.1 L=1n C=0.4p / Fork Node Q8.D7 Endfork Len=1.2 L=1n C=0.4p / | Pin 2 of Series R8 Node R8.2 Endfork Len=1.3 L=1n C=0.4p / Fork Len=1.4 L=1n C=0.4p / Node Q8.D5 Endfork Len=1.5 L=1n C=0.4p / Node R9.2 | Pin 2 of Series R9 20 <-----0____0----+----0____0----+----0____ 0--+ Len=1.1 Len=1 Len1.2 +--0____0----+ Len=1.3 +---+ +--+ |Pin | Pin +--0 0----+ Len=1.4 |P8.D5| |P8.D7| +---+ +---+ +--0____0---+ Len=1.5 +--+ +--+ Pin 1 Pin 1 | R8 R9 . . R9 R8 |Pin 2| |Pin 2| +--+ +--+-+

.

.



======================================				
Keyword:	[End Board Description]			
Required:	Yes			
Description:	: Marks the end of an Electrical Interconnect Description.			
Usage Rules:	This keyword must come at the end of each complete electrical interconnect model description.			
	Optionally, a comment may be added after the [End Electrical Description] keyword to clarify which board model has ended.			
[End Board Desc	ription] End: 16Meg X 8 SIMM Module			
Keyword:	[End]			
Required:	Yes			
Description:	Defines the end of the .ibs, .pkg, or .ebd file.			
[= [End] 				
=====================================				

Section 9

NOTES ON DATA DERIVATION METHOD

This section explains how data values are derived. It describes certain assumed parameter and table extraction conditions if they are not explicitly specified. It also describes the allocation of data into the "typ", "min", and "max" columns under variations of voltage, temperature, and process.

The required "typ" column for all data represents typical operating conditions. For most [Model] keyword data, the "min" column describes slow, weak performance, and the "max" column describes the fast, strong performance. It is permissible to use slow, weak components or models to derive the data for the "min" column, and to use fast, strong components or models to derive the data in the "max" columns under the corresponding voltage and temperature derating conditions for these columns. It is also permissible to use typical components or models derated by voltage and temperature and optionally apply proprietary "X%" and "Y%" factors described later for further derating. This methodology has the nice feature that the data can be derived either from semiconductor vendor proprietary models, or typical component measurement over temperature/voltage.

The voltage and temperature keywords and optionally the process models control the conditions that define the "typ", "min", and "max" column entries for all I-V table keywords [Pulldown], [Pullup], [GND Clamp], and [POWER Clamp]; all [Ramp] subparameters dV/dt_r and dV/dt_f; and all waveform table keywords and subparameters [Rising Waveform], [Falling Waveform], V_fixture, V_fixture_min, and V_fixture_max.

The voltage keywords that control the voltage conditions are [Voltage Range], [Pulldown Reference], [Pullup Reference], [GND Clamp Reference], and [POWER Clamp Reference]. The entries in the "min" columns contain the smallest magnitude voltages, and the entries in the "max" columns contain the largest magnitude voltages.

The optional [Temperature Range] keyword will contain the temperature which causes or amplifies the slow, weak conditions in the "min" column and the temperature which causes or amplifies the fast, strong conditions in the "max" column. Therefore, the "min" column for [Temperature Range] will contain the lowest value for bipolar models (TTL and ECL) and the highest value for CMOS models. Default values described later are assumed if temperature is not specified.

The "min" and "max" columns for all remaining keywords and subparameters will contain the smallest and largest magnitude values. This applies to the [Model] subparameter C_comp as well even if the correlation to the voltage, temperature, and process variations are known because information about such correlation is not available in all cases.

C_comp is considered an independent variable. This is because C_comp includes bonding pad capacitance, which does not necessarily track fabrication process variations. The conservative approach to using IBIS data will associate large C_comp values with slow, weak models, and the small C_comp values with fast, strong models.

The default temperatures under which all I-V tables are extracted are

provided below. The same defaults also are stated for the [Ramp] subparameters, but they also apply for the waveform keywords.

The stated voltage ranges for I-V tables cover the most common, single supply cases. When multiple supplies are specified, the voltages shall extend similarly to values that handle practical extremes in reflected wave simulations.

For the [Ramp] subparameters, the default test load and voltages are provided. However, the test load can be entered directly by the R_load subparameter. The allowable test loads and voltages for the waveform keywords are stated by required and optional subparameters; no defaults are needed. Even with waveform keywords, the [Ramp] keyword continues to be required so that the IBIS model remains functional in situations which do not support waveform processing.

The following discussion lists test details and default conditions.

1) I-V Tables:

I-V tables for CMOS models: typ = typical voltage, typical temp deg C, typical process min = minimum voltage, max temp deg C, typical process, minus "X%" max = maximum voltage, min temp deg C, typical process, plus "X%"

I-V tables for bipolar models:

typ = typical voltage, typical temp deg C, typical process min = minimum voltage, min temp deg C, typical process, minus "X%" max = maximum voltage, max temp deg C, typical process, plus "X%"

Nominal, min, and max temperature are specified by the semiconductor vendor. The default range is 50 deg C nom, 0 deg C min, and 100 deg C max temperatures.

X% should be statistically determined by the semiconductor vendor based on numerous fab lots, test chips, process controls, etc.. The value of X need not be published in the IBIS file, and may decrease over time as data on the I/O buffers and silicon process increases.

Temperatures are junction temperatures.

2) Voltage Ranges:

Points for each table must span the voltages listed below:

Table	Low Voltage	High Voltage
[Pulldown]	GND - POWER	POWER + POWER
[Pullup]	GND - POWER	POWER + POWER
[GND Clamp]	GND - POWER	GND + POWER
[POWER Clamp]	POWER	POWER + POWER
[Series Current]	GND - POWER	GND + POWER
[Series MOSFET]	GND	GND + POWER

As described in the [Pulldown Reference] keyword section, the I-V tables of the [Pullup] and the [POWER Clamp] structures are 'Vcc relative', using the equation: Vtable = Vcc - Voutput.

For example, a model with a 5 V power supply voltage should be characterized between (0 - 5) = -5 V and (5 + 5) = 10 V; and a model with a 3.3 V power supply should be characterized between (0 - 3.3) = -3.3 V and (3.3 + 3.3) = 6.6 V for the [Pulldown] table.

When tabulating output data for ECL type models, the voltage points must span the range of Vcc to Vcc - 2.2 V. This range applies to both the [Pullup] and [Pulldown] tables. Note that this range applies ONLY when characterizing an ECL output.

These voltage ranges must be spanned by the IBIS data. Data derived from lab measurements may not be able to span these ranges as such and so may need to be extrapolated to cover the full range. This data must not be left for the simulator to provide.

3) Ramp Rates:

The following steps assume that the default load resistance of 50 ohms is used. There may be models that will not drive a load of only 50 ohms into any useful level of dynamics. In these cases, use the semiconductor vendor's suggested (nonreactive) load and add the load subparameter to the [Ramp] specification.

The ramp rate does not include packaging but does include the effects of the C_comp parameter; it is the intrinsic output stage rise and fall time only.

The ramp rates (listed in AC characteristics below) should be derived as follows:

- a. If starting with the silicon model, remove all packaging. If starting with a packaged model, perform the measurements as outlined below.
 Then use whatever techniques are appropriate to derive the actual, unloaded rise and fall times.
- b. If: The Model_type is one of the following: Output, I/O, or 3-state (not open or ECL types);Then: Attach a 50 ohm resistor to GND to derive the rising edge ramp. Attach a 50 ohm resistor to POWER to derive the falling edge ramp.
 - If: The Model_type is Output_ECL, I/O_ECL, 3-state_ECL; Then: Attach a 50 ohm resistor to the termination voltage (Vterm = VCC - 2 V). Use this load to derive both the rising and falling edges.
 - If: The Model_type is either an Open_sink type or Open_drain type; Then: Attach either a 50 ohm resistor or the semiconductor vendor suggested termination resistance to either POWER or the suggested termination voltage. Use this load to derive both the rising and falling edges.

If: The Model_type is an Open_source type;

Then: Attach either a 50 ohm resistor or the semiconductor vendor suggested termination resistance to either GND or the suggested termination voltage. Use this load to derive both the rising and falling edges.

- c. Due to the resistor, output swings will not make a full transition as expected. However the pertinent data can still be collected as follows:
 - 1) Determine the 20% to 80% voltages of the 50 ohm swing.
 - 2) Measure this voltage change as "dV".
 - 3) Measure the amount of time required to make this swing "dt".
- d. Post the value as a ratio "dV/dt". The simulator extrapolates this value to span the required voltage swing range in the final model.
- e. Typ, Min, and Max must all be posted, and are derived at the same extremes as the I-V tables, which are:

Ramp rates for CMOS models: typ = typical voltage, typical temp deg C, typical process min = minimum voltage, max temp deg C, typical process, minus "Y%"

max = maximum voltage, min temp deg C, typical process, plus "Y%"
Ramp rates for bipolar models:
 typ = typical voltage, typical temp deg C, typical process

min = minimum voltage, min temp deg C, typical process, minus "Y%"
max = maximum voltage, max temp deg C, typical process, plus "Y%"

where nominal, min, and max temp are specified by the semiconductor vendor. The preferred range is 50 deg C nom, 0 deg C min, and 100 deg C max temperatures.

Note that the derate factor, "Y%", may be different than that used for the I-V table data. This factor is similar to the X% factor described above. As in the case of I-V tables, temperatures are junction temperatures.

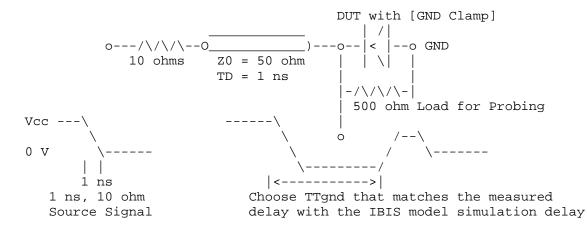
f. During the I-V measurements, the driving waveform should have a rise/fall time fast enough to avoid thermal feedback. The specific choice of sweep time is left to the modeling engineer.

4) Transit Time Extractions:

The transit time parameter is indirectly derived to be the value that produces the same effect as that extracted by the reference measurement or reference simulation.

The test circuit consists of the following:

- a) A pulse source (10 ohms, 1 ns at full duration ramp) or equivalent and transitioning between Vcc and 0 V,
- b) A 50 ohm, 1 ns long trace or transmission line,
- c) A 500 ohm termination to the ground clamp reference voltage for TTgnd extraction and to the power clamp reference voltage for TTpower extraction (to provide a convenient, minimum loading 450 ohm - 50 ohm divider for high-speed sampling equipment observation of the component denoted as the device under test), and
- d) The device under test (DUT).



Example of TTgnd Extraction Setup

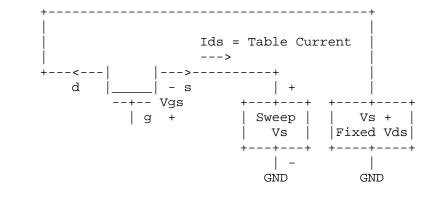
The TTgnd extraction will be done only if a [GND Clamp] table exists. A high to low transition that produces a positive "glitch", perhaps several nanoseconds later indicates a stored charge in the ground clamp circuit. The test circuit is simulated using the complete IBIS model with C_comp and the Ct model defined under the [TTgnd] and [TTpower] keywords. An effective TTgnd value that produces a "glitch" with the same delay is extracted.

Similarly, the TTpower extraction will be done only if a [POWER Clamp] table exists. A low to high transition that produces a negative "glitch", perhaps several nanoseconds later indicates a stored charge in the power clamp circuit. An effective TTpower value that produces a glitch with the same delay is extracted.

It is preferred to do the extractions with the package parameters removed. However, if the extraction is done from measurements, then the package model should be included in the IBIS based simulation.

5) Series MOSFET Table Extractions:

An extraction circuit is set up according to the figure below. The switch is configured into the 'On' state. This assumes that the Vcc voltage will be applied to the gate by internal logic. Designate one pin of the switch as the source node, and the other pin as the drain node. The Table Currents designated as Ids are derived directly as a function of the Vs voltage at the source node as Vs is varied from 0 to Vcc. This voltage is entered as a Vgs value as a consequence of the relationship Vtable = Vgs = Vcc - Vs. Vds is held constant by having a fixed voltage Vds between the drain and source nodes. Note, Vds > 0 V. The current flowing into the drain is tabulated in the table for the corresponding Vs points.



Example of Series MOSFET Table Extraction

It is expected that this data will be created from semiconductor vendor proprietary silicon models, and later correlated with actual component measurement.

_____ _____ Section 10 NOTES ON ALGORITHMIC MODELING INTERFACE AND PROGRAMMING GUIDE INTRODUCTION: This section is organized as an interface and programming guide for writing the executable code to be interfaced by the [Algorithmic Model] keyword described in Section 6c. Section 10 is structured as a reference document for the software engineer. TABLE OF CONTENTS 1 OVERVIEW 2 APPLICATION SCENARIOS 2.1 Linear, Time-invariant equalization Model 2.2 Nonlinear, and / or Time-variant equalization Model 2.3 Reference system analysis flow **3 FUNCTION SIGNATURES** 3.1 AMI_Init 3.1.1 Declaration 3.1.2 Arguments 3.1.1 impulse_matrix 3.1.2 number_of_rows 3.1.3 aggressors 3.1.4 sample_interval 3.1.5 bit_time 3.1.6 AMI_parameters (_in and _out) 3.1.7 AMI_memory_handle 3.1.8 msg 3.1.3 Return Value 3.2 AMI_GetWave 3.2.1 Declaration 3.2.2 Arguments 3.2.10 wave 3.2.11 wave_size 3.2.12 clock_times 3.2.13 AMI memory 3.2.3 Return Value 3.3 AMI_Close 3.3.1 Declaration 3.3.2 Arguments 3.3.3 Return Value 3.3.13 AMI_memory 4 CODE SEGMENT EXAMPLES _____

1 OVERVIEW

The algorithmic model of a Serializer-Deserializer (SERDES) transmitter or receiver consists of three functions: 'AMI_Init', 'AMI_GetWave' and 'AMI_Close'. The interfaces to these functions are designed to support three different phases of the simulation process: initialization, simulation of a segment of time, and termination of the simulation.

These functions ('AMI_Init', 'AMI_GetWave' and 'AMI_Close') should all be supplied in a single shared library, and their names and signatures must be as described in this section. If they are not supplied in the shared library named by the Executable sub-parameter, then they shall be ignored. This is acceptable so long as

- 1. The entire functionality of the model is supplied in the shared library.
- 2. All termination actions required by the model are included in the shared library.

The three functions can be included in the shared object library in one of the following two combinations:

Case 1: Shared library has AMI_Init, AMI_GetWave and AMI_Close. Case 2: shared library has AMI_Init and AMI_Close.

Please note that the functions 'AMI_Init' and 'AMI_Close' are always required.

The interfaces to these functions are defined from three different perspectives. In addition to specifying the signature of the functions to provide a software coding perspective, anticipated application scenarios provide a functional and dynamic execution perspective, and a specification of the software infrastructure provides a software architecture perspective. Each of these perspectives is required to obtain interoperable software models.

2 APPLICATION SCENARIOS

The next two sections provide an overview of the two simulation types supported by the IBIS-AMI specification. Statistical simulations require that the algorithm in the [Algorithmic Model] is linear and time-invariant (LTI). Time domain simulations do not have this requirement, therefore [Algorithmic Model]s used in time domain simulations may also contain non-linear and/or time-variant (non-LTI) algorithms.

System simulations will commonly involve a transmitter (Tx) and a receiver (Rx) [Algorithmic Model], each of which may perform filtering in the AMI_Init function, the AMI_GetWave function, or both (i.e., a "dual" algorithmic model). In the case of a "dual" algorithmic model, the filtering functionality in the AMI_Init and AMI_GetWave functions are each intended to be independent representations of the device's equalization. Users of a dual model can elect to use either the AMI_Init or AMI_GetWave filtering functionality, but not combine both simultaneously.

While the primary purpose of the AMI_Init function is to perform the required initialization steps, it may also include LTI signal processing algorithms. Therefore, statistical simulations may be

performed using the AMI_Init function alone.

Even though time domain simulations may also be performed with the LTI AMI_Init and/or LTI AMI_GetWave functions, AMI_GetWave functions containing non-LTI algorithms may only be simulated in the time domain.

2.1 Statistical simulations

1. From the system netlist, the EDA platform determines that a given buffer is described by an IBIS [Model].

2. From the IBIS [Model], the EDA platform determines that the buffer is described in part by an [Algorithmic Model].

3. The EDA platform loads the shared library or shared object file containing the [Algorithmic Model], and obtains the addresses of the AMI_Init, AMI_GetWave, and AMI_Close functions.

4. The EDA platform loads the corresponding parameter file (.ami file) and assembles the arguments for the AMI_Init function. These arguments include an impulse response matrix, a memory handle for the dynamic memory used by the [Algorithmic Model], the parameters for configuring the [Algorithmic Model], and optionally the impulse response(s) of any crosstalk interferers.

5. The EDA platform calls the AMI_Init function with the arguments previously prepared. The AMI_Init function of the transmitter and receiver [Algorithmic Model]s are called separately as described in the reference flow below.

6. The AMI_Init function parses the configuration parameters, allocates dynamic memory, places the address of the start of the dynamic memory into the memory handle and modifies the impulse response by the filter response of the [Algorithmic Model].

7. The EDA platform completes the rest of the simulation/analysis using the impulse response calculated by the AMI_Init function which is a complete representation of the behavior of a given [Algorithmic Model] combined with the channel.

8. Before exiting, the EDA platform calls the AMI_Close function, giving it the address in the memory handle for the [Algorithmic Model].

9. The AMI_Close function de-allocates the dynamic memory used by the [Algorithmic Model] and performs whatever other clean-up actions are required.

10. The EDA platform terminates execution.

2.2 Time domain simulations

1. From the system netlist, the EDA platform determines that a given buffer

is described by an IBIS [Model].

2. From the IBIS [Model], the EDA platform determines that the buffer is described in part by an [Algorithmic Model].

3. The EDA platform loads the shared library or shared object file containing the [Algorithmic Model], and obtains the addresses of the AMI_Init, AMI_GetWave, and AMI_Close functions.

4. The EDA platform loads the corresponding parameter file (.ami file) and assembles the arguments for the AMI_Init function. These arguments include an impulse response matrix, a memory handle for the dynamic memory used by the [Algorithmic Model], the parameters for configuring the [Algorithmic Model], and optionally the impulse response(s) of any crosstalk interferers.

5. The EDA platform calls the AMI_Init function with the arguments previously prepared. The AMI_Init function of the transmitter and receiver [Algorithmic Model]s are called separately as described in the reference flow below.

6. The AMI_Init function parses the configuration parameters, allocates dynamic memory, places the address of the start of the dynamic memory into the memory handle and (optionally) modifies the impulse response by the filter response of the [Algorithmic Model]. The EDA platform may make use of the impulse response returned by the AMI_Init function in its further analysis if needed.

7. The EDA platform generates a time domain digital input waveform bit pattern (stimulus). A long bit pattern (and simulation) may be broken up into multiple time segments by the EDA platform. For example, if one million bits are to be simulated, there can be 1000 segments of 1000 bits each, i.e., one time segment comprises 1000 bits. The segments are not required to be equally sized and are not required to contain an integer number of bits.

8. For each time segment, the EDA platform calls the AMI_GetWave function of the transmitter (if it exists), giving it the digital input waveform and the address in the memory handle for the [Algorithmic Model].

9. For the AMI_GetWave function of the receiver, the EDA platform takes the output from the transmitter AMI_GetWave function (if it exists) and combines it (for example by convolution) with the channel impulse response to produce an analog waveform and passes this result to the receiver AMI_GetWave function for each time segment of the simulation. If the transmitter AMI_GetWave function doesn't exist, the EDA platform takes the output of the transmitter AMI_Init function and combines that (for example by convolution) with the digital stimulus bit pattern to produce the analog waveform for the receiver AMI_GetWave function.

10. The output waveform of the receiver AMI_GetWave function represents the voltage waveform at the decision point of the receiver. The EDA platform completes the simulation/analysis with this waveform.

11. Before exiting, the EDA platform calls the AMI_Close function, giving it the address in the memory handle for the [Algorithmic Model].

12. The AMI_Close function de-allocates the dynamic memory used by the [Algorithmic Model] and performs whatever other clean-up actions are required.

13. The EDA platform terminates execution.

3 Reference Flows

The next two sections define a reference simulation flow for statistical and time domain system analysis simulations. Other methods of calling models and processing results may be employed, but the final simulation waveforms are expected to match the waveforms produced by this reference simulation flow.

A system simulation usually involves a transmitter (Tx) and a receiver (Rx) model with a passive channel placed between them.

3.1 Statistical simulation reference flow

Step 1. The simulation platform obtains the impulse response for the analog channel. This represents the combined impulse response of the transmitter's analog output, the channel and the receiver's analog front end. The transmitter's output or receiver's input characteristics must not include any filtering effects, for example equalization, in this impulse response, although it may include any parasitics which are included in the Tx or Rx analog model.

Step 2. The output of Step 1 is presented to the Tx model's AMI_Init function and the Tx AMI_Init function is executed. The impulse response returned by the Tx AMI_Init function is passed onto Step 3.

Step 3. The output of Step 2 is presented to the Rx model's AMI_Init function and the Rx AMI_Init function is executed. The impulse response returned by the Rx AMI_Init function is passed onto Step 4.

Step 4. The EDA platform completes the rest of the simulation/analysis using the impulse response calculated in Step 3 by the Rx model's AMI_Init function which is a complete representation of the behavior of a given [Algorithmic Model] combined with the channel.

3.2 Time domain simulation reference flow

Step 1. The simulation platform obtains the impulse response for the analog channel. This represents the combined impulse response of the transmitter's analog output, the channel and the receiver's analog front end. The transmitter's output or receiver's input characteristics must not include any filtering effects, for example equalization, in this impulse response, although it may include any parasitics which are included in the Tx or Rx analog model.

Step 2. The output of Step 1 is presented to the Tx model's AMI_Init

function and the Tx AMI_Init function is executed. The Tx AMI_Init function may modify the impulse response or choose to leave it unchanged.

Step 3. The output of Step 2 is presented to the Rx model's AMI_Init function and the Rx AMI_Init function is executed. The Rx AMI_Init function may modify the impulse response or choose to leave it unchanged.

Under certain circumstances, for example when the Rx_AMI_Init function includes an optimization algorithm, the impulse response presented to the Rx_AMI_Init function must include the Tx equalization effects for the optimization to work correctly. However, when the Tx AMI model contains an AMI_GetWave function that performs a similar or better equalization than the Tx AMI_Init function, there is a possibility for 'double-counting' the equalization effects in the Tx model. To allow for such models to work correctly, the EDA tool can operate in one of several ways, two of which are documented here:

- not utilize the Tx AMI_GetWave functionality, by treating the Tx AMI model as if the Tx GetWave_Exists was False.
- use deconvolution to obtain the impulse response of the Rx filter. Since the AMI_Init function contains a linear and time invariant algorithm, the Rx equalization can be represented as an impulse response. Since the output of the Rx AMI_Init function (output of Step 3) is an impulse response modified by the Rx equalization (e.g. by convolving the input of the Rx AMI_Init function with the impulse response of the Rx filter), the impulse response of the Rx filter can be obtained by deconvolving the output of Step 3 with the input presented to Step 3.

Note: The Rx Model writer should keep in mind that it is not guaranteed that the impulse response that is presented to the Rx AMI_init function will always include the effects of the Tx filter. Therefore the Rx AMI_Init function may not be able to perform accurate optimization under all circumstances. For this reason, the parameters of the Rx AMI_Init function should always default to valid values or have a mechanism to accept user defined coefficients and allow the user to turn off any automatic optimization routines to ensure successful simulations.

Step 4. The simulation platform produces a digital stimulus waveform. A
digital stimulus waveform is 0.5 when the stimulus is "high",
-0.5 when the stimulus is "low", and may have a value between
-0.5 and 0.5 such that transitions occur when the stimulus
crosses 0.

- Step 5. If Tx GetWave_Exists is True the output of Step 4 is presented to the Tx model's AMI_GetWave function and the Tx AMI_GetWave function is executed. The output of the Tx AMI_GetWave function is passed on to Step 6.
- Step 6a. If Tx GetWave_Exists is True and Rx GetWave_Exists is True, the output of Step 5 is convolved with the output of Step 1 by the simulation platform and the result is passed on to Step 7.
- Step 6b. If Tx GetWave_Exists is False and Rx GetWave_Exists is True, the output of Step 4 is convolved with the output of Step 2 by the simulation platform and the result is passed on to Step 7.

- Step 6c. If Tx GetWave_Exists is False and Rx GetWave_Exists is False, the output of Step 4 is convolved with the output of Step 3 by the simulation platform and the result is passed on to Step 8.
- Step 6d. If Tx GetWave_Exists is True and Rx GetWave_Exists is False, the
 output of Step 5 is convolved with the output of Step 1 and the
 Impulse Response of the Rx filter by the simulation platform and
 the result is passed on to Step 8. (The Impulse Response of the
 Rx filter may be obtained by deconvolving the output of Step 3 by
 the input of Step 3).

Note: For the scenario where the Tx AMI_Init function does NOT include equalization effects (i.e. does not modify the impulse response of the channel), Step 6d is functionally equivalent to simply convolving the output of Step 5 with the output of Step 3.

- Step 7. If Rx GetWave_Exists is True the output of Step 6 is presented to the Rx model's AMI_GetWave function and the Rx AMI_GetWave function is executed. The output of the Rx AMI_GetWave function is passed on to Step 8.
- Step 8. The output of Step 6c, 6d or 7 becomes the simulation waveform output at the Rx decision point. Step 7 optionally may also return clock ticks, which may be post-processed by the simulation tool or presented to the user as is.

Steps 4 though 8 can be called once or can be called multiple times to process the full analog waveform. Splitting up the full analog waveform into multiple calls reduces the memory requirements when doing long simulations, and allows AMI_GetWave to return model status every so many bits. Once all blocks of the input waveform have been processed, Tx AMI_Close and Rx AMI_Close are called to perform any final processing and release allocated memory.

3.1 AMI_Init

3.1.1 Declaration

3.1.2 Arguments

3.1.2.1 impulse_matrix

'impulse_matrix' points to a memory location where the collection of channel voltage impulse responses, called the "impulse response matrix", is stored in the form of a single dimensional array of floating point numbers. The impulse responses pointed to by the 'impulse_matrix' argument are both input and output. The EDA platform provides the impulse responses. The algorithmic model is expected to modify the impulse responses in place by applying a filtering behavior, for example, an equalization function, if modeled in the AMI_Init function. The impulse response values are uniformly spaced in time. The sample spacing is determined by the EDA tool and passed to the algorithmic model trough the AMI_Init function's 'sample_interval' argument.

The first column of the impulse response matrix is the impulse response for a through channel, a channel that serves as a communication path between a transmitter/receiver pair. The rest of the columns contain the impulse responses of crosstalk channels. Crosstalk channels describe the paths between aggressor transmitters and victim receiver(s). Transmitters which are not part of a through channel between a certain transmitter/receiver pair are all considered aggressor transmitters with respect to that through channel. The receiver of the through channel in consideration is referred to as the victim receiver. The crosstalk impulse responses may be placed into the impulse response matrix in any order.

The single dimensional array of 'impulse_matrix' is formed by concatenating the columns of an impulse response matrix, starting with the first column and ending with the last column. The matrix elements can be retrieved or identified using the following relationships:

```
impulse_matrix[idx] = impulse response matrix element (row, col)
idx = col * number_of_rows + row
row: row index ranges from 0 to number_of_rows-1
col: column index ranges from 0 to aggressors
```

Each impulse response in the impulse response matrix must have the same sample spacing and the same length.

To include any crosstalk effects in the Reference Flows described in this section of this specification, the crosstalk impulse responses must be included in the 'impulse_matrix' and passed to the transmitter and receiver AMI_Init functions. If present, any filtering in the transmitter and/or receiver AMI_Init function(s) must also be applied to the crosstalk impulse responses to properly account for the crosstalk effects.

Note that the 'impulse_matrix' will contain a different set of crosstalk impulse responses for the transmitter and receiver AMI_Init calls, even for a transmitter/receiver pair of the same through channel. A transmitter's AMI_Init function operates on those impulse responses which originate from that transmitter, including the through channel and crosstalk channel impulse responses. A victim receiver's AMI_Init function, on the other hand, operates on all of those impulse responses which are received by that victim receiver, including the through channel and crosstalk channel impulse responses.

As an illustration, consider a crosstalk analysis with five channels numbered 1 through 5, where channel 3 in the center is the through channel of the transmitter/receiver pair Tx3/Rx3, and Rx3 is the victim receiver. In this case channels 1, 2 and 4, 5 are the aggressor channels with the aggressor transmitters Tx1, Tx2, Tx4 and Tx5. If the five 'impulse_matrix'-es of the five transmitters' AMI_Init functions contain the following data:

	impulse_matrix column 1	impulse_matrix column 2
Tx1	IR1_1	IR1_3
Tx2	IR2_2	IR2_3
Tx3	IR3_3	
Tx4	IR4_4	IR4_3
Tx5	IR5_5	IR5_3
* * * * * *	* * * * * * * * * * * * * * * * *	*****

then the 'impulse_matrix' passed into the victim receiver's (Rx3) AMI_Init function will contain the following data:

impulse_matrix i

where "IRi_j" represents the impulse response from the transmitter on channel i to the receiver on channel j, TxlInit() .. Tx5Init() represents the output of a transmitter's AMI_Init function which modified the impulse response denoted inside the parentheses. Note that while in this example the 'impulse_matrix' of each transmitter's AMI_Init function contains at most one crosstalk impulse response, the victim receiver's 'impulse_matrix' contains four crosstalk impulse responses. Also, using the above notation note that the first index number of each impulse response passed to the transmitter's AMI_Init function matches the transmitter's channel number, and the second index number of each impulse response passed to the receiver's AMI_Init function matches the receiver's channel number.

It is the EDA tool's responsibility to rearrange the content of the 'impulse_matrix' between the transmitter and receiver AMI_Init calls.

The EDA tool is also responsible to limit the number of crosstalk channel impulse responses in 'impulse_matrix' so that they shall not exceed 'Max_Init_Aggressors' as specified in the corresponding .ami parameter

file of the algorithmic model. Consequently, the 'aggressors' parameter of the AMI_Init function shall never contain a greater value than the value provided in 'Max_Init_Aggressors' of the corresponding .ami parameter file. While the allocated memory space for 'impulse_matrix' may be larger, it is assumed that there is no meaningful data in that space beyond the last column of the impulse response matrix that is stored in it.

The AMI_Init function must not change the size or organization of 'impulse_matrix' that it was given in any way.

3.1.2.2 number of rows

The number of rows in the impulse_matrix.

3.1.2.3 aggressors

The number of aggressors in the impulse_matrix.

3.1.2.4 sample_interval

This is the sampling interval of the 'impulse_matrix' passed into the AMI_Init function and the 'wave' passed into the AMI_GetWave function. The sample_interval is determined by the EDA tool and it is usually a fraction of the bit_time. The 'impulse_matrix' and 'wave' returned by the algorithmic model must have the same 'sample_interval' as the original 'impulse_matrix' and 'wave' that was passed into the algorithmic model.

Impulse responses in 'impuse_matrix' and waveforms in 'wave' should be treated as continuous analog waveforms by the algorithmic models. For this reason, algorithmic models must be able to produce valid results at any sample_interval. Any internal analog to digital conversion or resampling is the responsibility of the algorithmic model. In case the algorithmic model is unable to operate at a given sample_interval, it should abort gracefully with an exit code 0 (failure) and appropriate messaging.

Example:

Sample_interval = (lowest_bit_time/64)

3.1.2.5 bit_time

The bit time or unit interval (UI) of the current data, e.g., 100 ps, 200 ps etc. The shared library may use this information along with the impulse_matrix to initialize the filter coefficients.

3.1.2.6 AMI_parameters_in

The AMI_parameters_in argument is a pointer to a string. Memory for the string is allocated and de-allocated by the EDA platform. All the input from the IBIS AMI parameter file are passed to the algorithmic model using a string that has been formatted as a parameter tree.

The AMI_parameters_in argument must always be present in the AMI_Init function call and it must always contain the address of a valid string. The string must always contain at least the root name of the parameter tree, even if there are no parameters to pass to the algorithmic model.

Examples of the tree parameter passing:

```
(mySampleAMI_1)
```

```
(mySampleAMI_2
   (tx
      (taps 4)
      (spacing sync)
   )
   (mySampleAMI_3
   (branch1
      (leaf1 value1)
```

```
(leaf2 value2)
(branch2
    (leaf3 value3)
    (leaf4 value4)
    )
    (leaf5 value5 value6 value7)
    )
)
The syntax for the parameter string is:
1. The parameter and message strings pa
```

- The parameter and message strings passed through the AMI_parameters_in, AMI_parameters_out and msg arguments must not be enclosed in double quotes.
- 2. Neither names nor individual values except for string literals may contain white space characters.
- 3. Parameter name/value pairs are always enclosed in parentheses, with the value separated from the name by white space.
- 4. A parameter value in a name/value pair can be either a single value or a list of values separated by whitespace.
- 5. Parameter name/value pairs can be grouped together into parameter groups by starting with an open parenthesis followed by the group name followed by the concatenation of one or more name/value pairs followed by a close parenthesis.

- 6. Parameter name/values pairs and parameter groups can be freely intermixed inside a parameter group.
- 7. The top level parameter string must be a parameter group.
- 8. White space is ignored, except as a delimiter between the parameter name and value.
- 9. Parameter values can be expressed either as a string literal, Boolean literal (True or False), decimal number, or a floating point number in the standard ANSI 'C' notation (e.g., 2.0e-9). String literal values are delimited using a double quote (") and no double quotes are allowed inside the string literals. Empty string literals are denoted by two successive double quote characters.
- 10. A parameter can be assigned an array of values by enclosing the parameter name and the array of values inside a single set of parentheses, with the parameter name and the individual values all separated by white space.

The modified BNF specification for the syntax is:

```
<tree>:
  <branch>
<branch>:
  ( <branch name> <leaf list> )
<leaf list>:
  <branch>
  <leaf>
  <leaf list> <branch>
  <leaf list> <leaf>
<leaf>:
 ( <parameter name> whitespace <value list> )
<value list>:
  <value>
  <value list> whitespace <value>
<value>:
  <string literal>
  <Boolean literal>
  <decimal number>
  <decimal number>e<exponent>
  <decimal number>E<exponent>
```

```
3.1.2.7 AMI_parameters_out
```

The AMI_parameters_out argument is a pointer to a string pointer. Memory for the string is allocated and de-allocated by the algorithmic model. The model returns a pointer to the string as the contents of this argument. The string must be formatted as a parameter tree, as described in 3.1.2.6. The AMI_Init function may use this string to return parameters to the EDA platform.

While the AMI_parameters_out argument must always be present in the AMI_Init function call and the EDA platform must always provide a valid (non-zero) address value in it, algorithmic models are not required to return anything at that address to the EDA platform. For this reason, the EDA platform must also initialize the memory content at that address to zero (null pointer) prior to calling the AMI_Init function, so that after the execution of the function it can determine whether or not the

function returned a valid string pointer at that address. If the AMI_Init function does not have any parameters to return to the EDA platform, it must return a pointer at the address provided in this argument to a string which contains nothing but the root name. Note that the root name must always be included in the string.

3.1.2.8 AMI_memory_handle

Used to point to local storage for the algorithmic block being modeled and shall be passed back during the AMI_GetWave calls. e.g. a code snippet may look like the following:

my_space = allocate_space(sizeof_space); status = store_all_kinds_of_things(my_space); *serdes_memory_handle = my_space;

The memory pointed to by AMI_handle is allocated and de-allocated by the model.

3.1.2.9 msg

The msg argument is a pointer to a string pointer. Memory for the string is allocated and de-allocated by the algorithmic model. The model returns a pointer to the string as the contents of this argument. The AMI_Init function may use this string to send a descriptive, textual message to the EDA platform to be displayed in the user interface and/or to be saved in a log file.

While the msg argument must always be present in the AMI_Init function call and the EDA platform must always provide a valid (non-zero) address value in it, algorithmic models are not required to return anything at that address to the EDA platform. For this reason, the EDA platform must also initialize the memory content at that address to zero (null pointer) prior to calling the AMI_Init function, so that after the execution of the function it can determine whether or not the function returned a valid string pointer at that address. If the AMI_Init function does not have a message string to return to the EDA platform, it may take the following actions:

- ignore the address provided in this argument (leaving the EDA tool provided null pointer at that address)
- return a null pointer at the address provided in this argument (redundantly rewriting the EDA tool provided null pointer at that address)

3.1.3 Return Value

1 for success 0 for failure

o ioi iaiiaic

Algorithmic models shall return a failure code (0) if and only if the function call fails due to a program execution error. In all other cases the return code shall be "success" (1), even if the function cannot operate properly due to some functional problems. For example, if a function includes a CDR which is unable to get into a stable mode, the function shall still return a success code (1). Examples for returning a failure code (0) may include an invalid data type, a null pointer during run time, or anything that prevents the successful execution of the model's code.

The authors of Algorithmic Models are encouraged to provide feedback to the EDA tool's users through the various available messaging options about any difficulties the model encounters during execution, regardless of what the value of the function's return code is.

3.2 AMI_GetWave

3.2.1 Declaration

3.2.2 Arguments

3.2.2.1 wave

'wave' points to a memory location where a uniformly sampled vector of a time domain waveform is stored. The waveform pointed to by the 'wave' argument is both input and output. The EDA platform provides the wave. The algorithmic model is expected to modify the waveform in place by applying a filtering behavior, for example, an equalization function, if modeled in the AMI_Getwave function. The sample spacing is determined by the EDA tool and passed to the algorithmic model trough the AMI_Init function's 'sample_interval' argument.

Depending on the EDA platform and the analysis/simulation method chosen, the input waveform could include many components. For example, the input waveform could include:

- The waveform for the primary channel only.
- The waveform for the primary channel plus crosstalk and amplitude noise.
- The output of a time domain circuit simulator such as SPICE.

It is assumed that the electrical interface to either the driver or the receiver is differential. Therefore, the sample values are assumed to be differential voltages centered nominally around zero volts. The algorithmic model's logic threshold may be non-zero, for example to model the differential offset of a receiver; however that offset will usually be small compared to the input or output differential voltage.

The output waveform is expected to be the waveform at the decision point of the receiver (that is, the point in the receiver where the choice is made as to whether the data bit is a "1" or a "0"). It is understood that for some receiver architectures, there is no one circuit node which is the decision point for the receiver. In such a case, the output waveform is expected to be the equivalent waveform that would exist at such a node were it to exist.

3.2.2.2 wave_size

This is the number of samples in the waveform vector that is in the AMI_GetWave function argument 'wave'. The length of this waveform is determined by the EDA tool. The value of 'wave_size' may be different between GetWave calls within the same simulation. The 'wave' returned by the algorithmic model must have the same number of samples as the original 'wave' that was passed into the algorithmic model.

| Algorithmic models must be able to produce valid results with any | wave_size. In case the algorithmic model is unable to operate with | a given wave_size, it should abort gracefully with an exit code 0 | (failure) and appropriate messaging.

3.2.2.3 clock_times

Vector to return clock times. The clock times are referenced to the start of the simulation (the first AMI_GetWave call). The clock_times vector is allocated by the EDA platform and is guaranteed to be greater than the number of clocks expected during the AMI_GetWave call. The clock times are exactly bit_time/2 before the input data signal is sampled. The DLL will return non-negative clock_times values, and place -1 after the last valid clock tick in the clock_times vector during each AMI_GetWave call. If there are no valid clock ticks for the duration of a AMI_GetWave call a single entry of -1 will be returned in the clock_times vector.

The clock ticks represented by clock times should be strictly monotonic, both within the clock_times vector returned from a single call to AMI_GetWave and between successive calls to AMI_GetWave. That is, within a given clock_times vector each successive valid value is greater than the value that preceded it, and the first valid value from a given call to AMI_GetWave must be greater than the last valid value from the preceding call to AMI_GetWave. Any non-strict-monotonic behavior of clock times (including two identical values) should be considered by EDA platform as a DLL failure.

Each valid value in the clock_times vector shall be used to sample the output waveform by adding to it bit_time/2, regardless whether that waveform sample occurs in the waveform segment being returned by the current call to AMI_GetWave, or in the waveform segment to be returned by the next AMI_GetWave call. Care should be taken in implementation of clock_times to insure that the calculations used always maintain full double-precision floating point accuracy across multi-million bit simulations.

Although clock_times will generally be related to the UI interval for the primary SerDes channel being simulated, there is no requirement that there be any relationship between the clock ticks generated by clock_times and the actual waveform returned in the primary channel. It is possible for the CDR to go out of lock, resulting in clock ticks that have no definite relationship to the output wave. It is possible for the CDR to be suppressed for an undefined number of bits until the output of the 1st clock tick. In the case of a receiver without a CDR, it is possible for only -1 to ever be output during all AMI_GetWave calls.

3.2.2.4 AMI_parameters_out

The AMI_parameters_out argument is a pointer to a string pointer. Memory for the string is allocated and de-allocated by the algorithmic model. The model returns a pointer to the string as the contents of this argument. The string must be formatted as a parameter tree, as described in 3.1.2.6. The AMI_GetWave function may use this string to return parameters to the EDA platform.

While the AMI_parameters_out argument must always be present in the AMI_GetWave function call and the EDA platform must always provide a valid (non-zero) address value in it, algorithmic models are not required to return anything at that address to the EDA platform. For this reason, the EDA platform must also initialize the memory content at that address to zero (null pointer) prior to calling the AMI_GetWave function, so that after the execution of the function it can determine whether or not the function returned a valid string pointer at that address. If the AMI_GetWave function does not have any parameters to return to the EDA platform, it must return a pointer at the address provided in this

argument to a string which contains nothing but the root name. Note that the root name must always be included in the string.

3.2.2.5 AMI_memory

This is the memory which was allocated during the init call.

3.2.2.6 Return Value

1 for success
0 for failure

3.3 AMI_Close

3.3.1 Declaration

long AMI_Close(void * AMI_memory);

3.3.2 Arguments

3.3.2.1 AMI_memory

Same as for AMI_GetWave. See section 3.2.2.5.

3.3.3 Return Value

1 for success

0 for failure

| 4 CODE SEGMENT EXAMPLES

extern long AMI_GetWave (wave, wave_size, clock_times, AMI_parameters_out, AMI_memory);

```
my_space = AMI_memory;
clk_idx=0;
time = my_space->prev_time + my_space->sample_interval;
for(i=0; i<wave_size; i++)
    {
    wave = filterandmodify(wave, my_space);
    if (clock_times && found_clock (my_space, time))
        clock_times[clk_idx++] = getclocktime (my_space, time);
    time += my_space->sample_interval;
    }
clock_times[clk_idx] = -1; //terminate the clock vector
Return 1;
```

Section 11

EMI PARAMETERS

______ _____ There are two sections here: one for a [Component] and one for a [Model]. _____ This section describes the structure of the EMI parameters under a top-level [Component] keyword. It is used to describe the EMI parameters associated with a [Component]. The parameters must be surrounded by the [Begin EMI Component] and [End EMI Component] keywords. The following set of keywords are defined: [Begin EMI Component] [End EMI Component] [Pin EMI] [Pin Domain EMI] The following set of subparameters are defined: Domain Cpd C_Heatsink_gnd C_Heatsink_float Keyword: [Begin EMI Component] Required: No Description: Marks the beginning of the Component EMI parameters. Sub-Params: Domain, Cpd, C_Heatsink_gnd, C_Heatsink_float Domain indicates whether the component is a digital, analog or part digital part analog. Analog circuits are more susceptible to low-level noise. Analog circuits operate at very low signal levels (mV or uV) and can contain high gain amplifiers. In contrast, digital circuits operate at relatively large signal levels (compared to analog circuits). The syntax for Domain is: Domain_value Domain Where Domain_value is an enumerated argument, and is one of: Digital, Analog, Digital_analog This subparameter is optional. If not entered the default is Digital.

Cpd is the power dissipation capacitance parameter. Cpd (Power Dissipation Capacitance) is the internal parasitic capacitance (e.g., gate-to-source and gate-to-drain capacitance) plus the equivalent capacitance associated with the through currents when both transistors (n-channel and p-channel) are momentarily conducting. It is typically for CMOS devices, and helps provide a more accurate estimation of the power bus current, and therefore the noise voltage on the power bus. Knowing the high frequency noise on the power bus (due to switching of digital circuits) the radiation can be calculated. Sometimes Iccd (Dynamic power supply current) is found in databooks. It is normally given for FACT families. Iccd is specified in units of mA/MHz. Cpd can be calculated from Iccd by the equation Cpd (nF) = Iccd (mA/MHz) / Vcc (V). The syntax for Cpd is: Cpd = capacitance_value The units of capacitance_value are Farads. This subparameter is optional. If not entered the default is 0.0F. C_Heatsink_Float and C_Heatsink_Gnd define the heatsink capacitance and connection conditions. C_Heatsink_Float indicates that the heatsink is floating, and C_Heatsink_Gnd indicates that the heatsink is grounded. Internal currents inside a (high speed) IC can be closely coupled onto a heatsink. As the heatsink is physically much larger than the IC silicon chip and bond wires it is a more efficient radiator. Knowing the capacitance of the heatsink the radiated electric field can be estimated. Only one of these subparameters can be defined. It is not legal to define both. It is legal to omit both. In this case it means that a heatsink is not present. The subparameter takes one argument: the heatsink capacitance The syntax for Heatsink cap is: C_Heatsink_float = capacitance_value C_Heatsink_gnd = capacitance_value The units for capacitance_value are Farads. This subparameter is optional. If not entered the default is that the component does not have a heatsink.

Keyword: [End EMI Component] Required: No Description: Marks the end of the Component EMI parameters. _____ Example: [Begin EMI Component] Domain Digital = 6.4pF Cpd $C_Heatsink_gnd = 3.4pF$ [End EMI Component] _____ Keyword: [Pin EMI] Required: No Description: Specifies the EMI parameters for a Pin. Sub-Params: domain_name, clock_div Usage Rules: Each line must contain three columns. The first column must contain the pin name. This pin name must match a pin name in the [Pin] keyword. (The pin name is the first column in the [Pin] record.) The second column is the domain name. This specifies the clock domain for that pin. This is used by [Pin Domain EMI]. The field should be set to NA if unused. The default for domain_name is that the percentage of power used is 100%. The third column is the clock division. This is the ratio of the frequency at this pin to the reference pin. The reference pin is always set to "1.0". The ratio is a floating point number. The choice of the reference in does not matter as this information is pin to pin ratios. It is suggested that the pin with the maximum frequency is chosen as the reference. The field should be set to NA if unused. The default for clock_div is 1.0 Column length limits are: pin_name 5 characters max domain_name 20 characters max clock div 5 characters max It is not a requirement to specify every pin. An undefined pin will default to 100% power usage for Domain_name, and 1.0 for clock_div.

Keyword: [Pin Domain EMI] Required: No Description: Specifies the percentage of power used in each clock domain. Sub-Params: percentage Usage Rules: Each line must contain two columns. The first column must contain the domain_name. This name must match a domain name in the [Pin EMI] keyword. (The domain name is the second column in that record.) The percentage represents a user definable percentage of the power used by that domain. It is an integer in the range 0 < percentage = < 100Column length limits are: domain_name 20 characters max percentage 5 characters max _____ Example: [Begin EMI Component] Digital = 6.4pF Domain Cpd [Pin EMI] domain_name clock_div MEM 0.5 4 5 MEM 0.5 7 0.5 | domain_name defaults to 100% NA | clock_div defaults to 1.0 8 RIOG NA 1.0 14 CPU 15 RIOG 0.5 [Pin Domain EMI] percentage CPU 40 30 MEM RIOG 30 [End EMI Component] _____

_____ This section describes the structure of the EMI parameters under a top-level [Model] keyword. It is used to describe the EMI parameters associated with a [Model]. The parameters must be surrounded by the [Begin EMI Model] and [End EMI Model] keywords. The following keywords are defined: [Begin EMI Model] [End EMI Model] The following subparameters are defined: Model_emi_type Model Domain Keyword: [Begin EMI Model] Required: No Description: Marks the beginning of the Model EMI parameters. Sub-Params: Model_emi_type, Domain Model_emi_type indicates whether the model (for this pin) is a ferrite or not. The syntax for Model_emi_type is: Model emi type Model emi type value Where Model_emi_type_value is an enumerated argument, and is one of: Ferrite, Not_a_ferrite If not entered (the default) the model is Not_a_ferrite. Model_Domain indicates whether the model is digital or analog. This is only used if the [Component EMI] Domain is set to Digital_analog. If the [Component EMI] Domain is set to anything else Model_Domain is ignored. The syntax for Domain is: Model_Domain Domain_value Where Domain_value is one of: Digital, Analog If not entered the default is to use the [Component EMI] Domain setting and its default.

======================================	
Keyword:	[End EMI Model]
Required:	No
Description:	Marks the end of the Model EMI parameters.
Example:	
[Begin EMI Mode	1]
Domain	Analog
Model_emi_type	Ferrite
[End EMI Model]	
======================================	
======================================	